

# REPAIR PARTS MANUAL MODEL NO. WZLT1236C LAWN TRACTOR

# UIZARD

#### **HOW TO USE THIS MANUAL**

This manual is designed to provide the customer with a means to identify the parts on his/her tractor when ordering repair parts. The illustrations may or may not represent the actual assemblies; therefore, it is not recommended to use this manual as a guide to assemble or disassemble the tractor. Some hardware and parts are drawn larger in order to more readily identify them.

Each tractor has its own model number.

The model number for your tractor can be found on the fender under the seat.

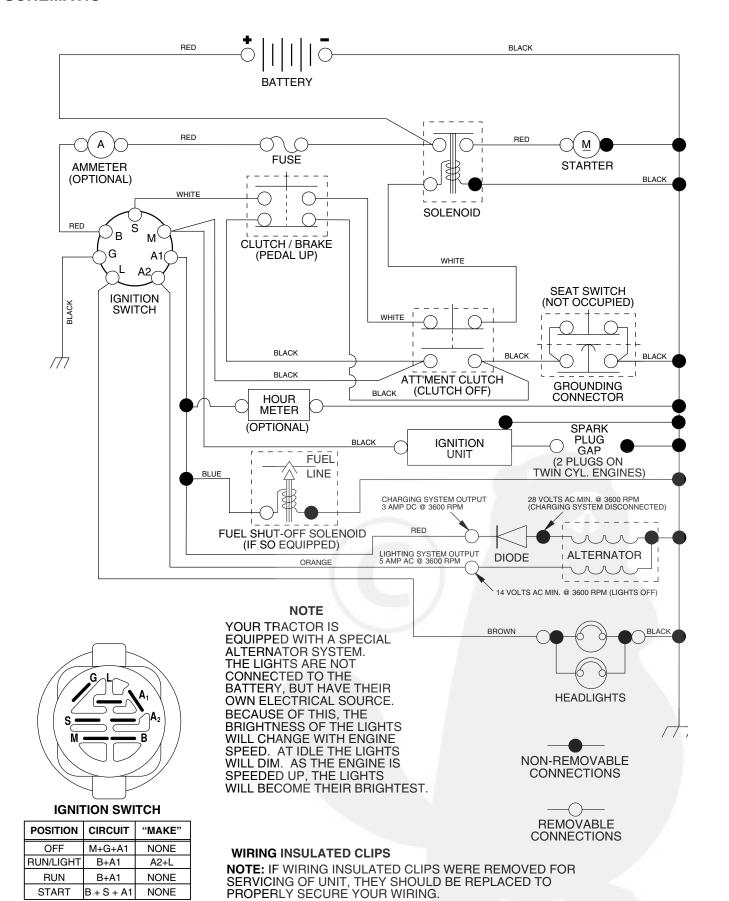
When ordering parts, always give the following information:

- Product "Lawn Tractor"
- Model Number "WZLT1236C"
- Part Number
- Part Description

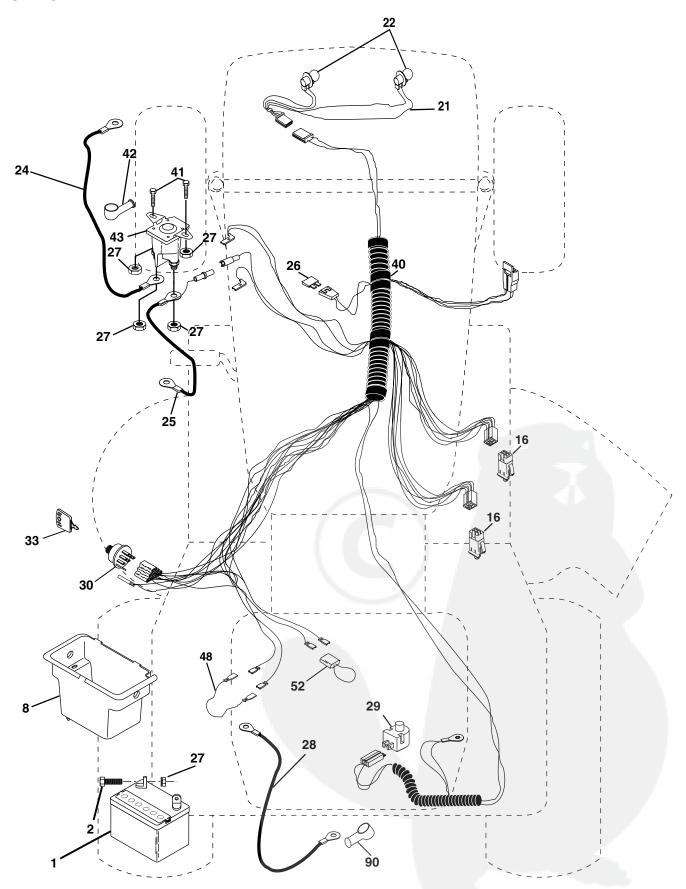
#### TABLE OF CONTENTS

SCHEMATIC	3
ELECTRICAL	4-5
CHASSIS	6-7
DRIVE	
STEERING ASSEMBLY	10-11
ENGINE	12-13
MOWER DECK	14-15
MOWER LIFT LEVER	16
SEAT	17
DECALS	18
WARRANTY	19-20

### TRACTOR - - MODEL NO. WZLT1236C, PRODUCT NO. 954 56 71-78 SCHEMATIC



TRACTOR - - MODEL NO. WZLT1236C, PRODUCT NO. 954 56 71-78 ELECTRICAL

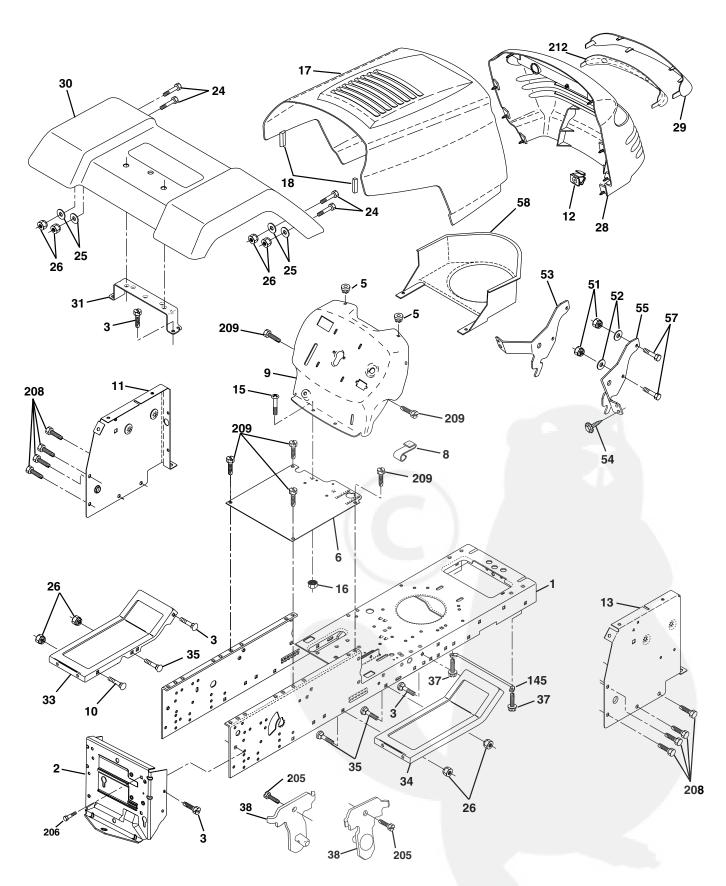


## TRACTOR - - MODEL NO. WZLT1236C, PRODUCT NO. 954 56 71-78 ELECTRICAL

<b>KEY</b>	PART	
NO.	NO.	DESCRIPTION
1	163465	Battery 12 Volt 28 AMP
2	74760412	Bolt Hex Hd 1/4-20unc X 3/4
8	176689	Box Battery
16	176138	Switch Interlock Push-In
21	175685	Harness Asm Light W/4152j
22	4152J	Bulb Light #1156
24	4799J	Cable Battery 6 Ga 11" red
25	146147	Cable Battery 6 Ga 44" red
26	175158	Fuse
27	73510400	Nut Keps Hex 1/4-20
28	4207J	Cable Ground 6 Ga 12" black
29	121305X	Switch Plunger Nc Gray
30	175566	Switch Ign
33	140401	Key Ign
40	179720	Harness Ignition
41	71110408	Bolt Blk Fin Hex 1/4 - 20 x 1/2
42	131563	Cover Terminal Red
43	178861	Solenoid
48	140844	Adapter Ammeter
52	141940	Protection Wire Loop
90	180449	CoverTerminal

**NOTE:** All component dimensions give in U.S. inches 1 inch = 25.4 mm.

## TRACTOR - - MODEL NO. WZLT1236C, PRODUCT NO. 954 56 71-78 CHASSIS AND ENCLOSURES

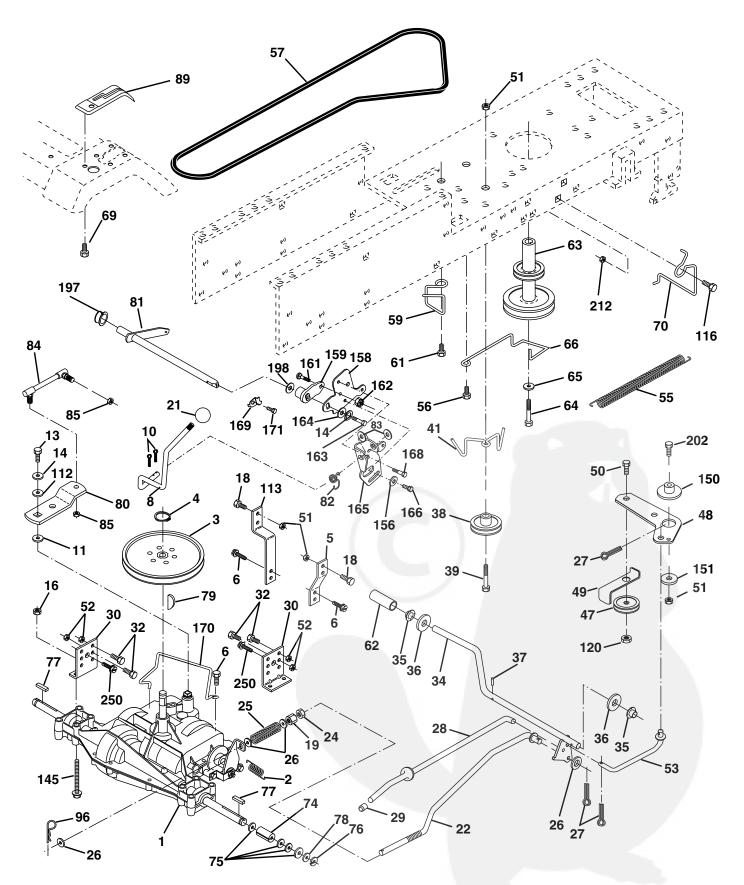


## TRACTOR - - MODEL NO. WZLT1236C, PRODUCT NO. 954 56 71-78 CHASSIS AND ENCLOSURES

KEY NO.	PART NO.	DESCRIPTION
1	174620	Chassis
2	176554	Drawbar 12 Ga.
3	17060612	Screw 3/8-16x3/4
5	155272	Bumper Hood/Dash
6	155923	Saddle LT Fender Shift
8	155138	Clip Retainer Slide-On
9	168347X011	Dash Private Label
10	72140608	Bolt Carriage 3/8-16 x 1
11	174996	Panel Pnt Dash Lh
12	145660	Clip Tinnerman Grille P/L
13	172105X010	Panel Dash Rh
15	74180512	Screw, Mach Trhd 5/16-18 UNC x 3/4
16	73510500	Nut Keps 5/16-18 UNC
17	159639X505	Hood Paint Steel Private Label
18 24	126938X	Bumper Hood
24 25	74780616 19131312	Bolt Fin Hex 3/8-16unc X 1 Gr. 5 Washer 13/32 X 13/16 X 12 Ga
26	73800600	Nut Lock Hex W/Ins 3/8-16 Unc
28	179101	Grille/Lens Asm.
29	140273X599	Lens Grille Private Label
30	169467X505	Fender Pnt
31	136619	Bracket Fender
33	179716X505	Footrest Pnt Lh
34	179717X505	Footrest Pnt Rh
35	72110606	Bolt Rdhd Sht Sqnk 3/8-16 X3/4
37	17490508	Screw Thdrol 5/16-18 x 1/2 Tyt
38	175710	Bracket, Asm. Pivot, Mower Rear
51	73800400	Nut Lock Hex W/Ins 1/4-20
52	19091416	Washer 9/32 x 7/8 x 16 Ga.
53	144697	Bracket, Grille, LH
54	161464	Screw Hex Wshd 8-18 x 7/8
55	144696	Bracket, Grille, RH
57	74780412	Bolt Hex 1/4-20 x 3/4
58	150127	Air Duct P/L
145	156524	Rod Pivot Chassis/Hood
205 206	17490608 170165	Screw Thdrol 3/8-16 x 1/2 Bolt, Shoulder 5/16-18
208	17670608	Screw 3/8-16 x 1/2 B.D.
209	17000612	Screw Hxwsh 3/8-16 x 3/4
212	156229	Insert Lens
	5479J	Plug Button
	O-1700	riag Datton

**NOTE:** All component dimensions given in U.S. inches 1 inch = 25.4 mm

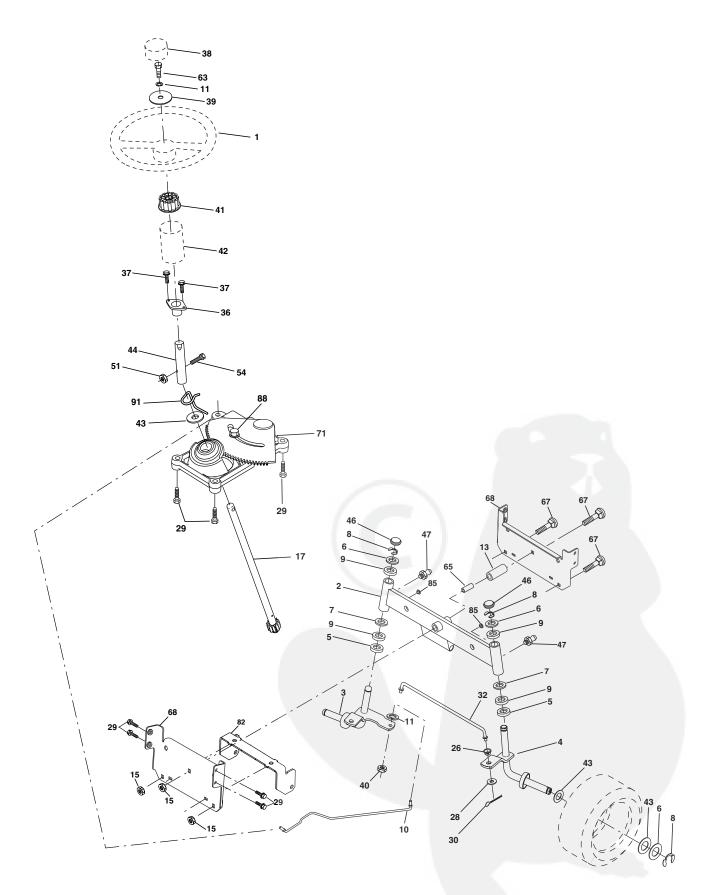
TRACTOR - - MODEL NO. WZLT1236C, PRODUCT NO. 954 56 71-78 DRIVE



## TRACTOR - - MODEL NO. WZLT1236C, PRODUCT NO. 954 56 71-78 DRIVE

KEY NO.	PART NO.	DESCRIPTION	KEY NO.	PART NO.	DESCRIPTION
1		Transaxle, Peerless <b>205-544C</b> Order Parts From Transaxle	64 65	71170764 10040700	Bolt Hex Washer Lock Hvy Hlcl Spr 7/16
2 3	146682 123666X	Manufacturer Spring Return Brake T/a Zinc Pulley Transaxle 18" tires Ring Retainer#5100-62	66 69 70 74	154778 124346X <b>180218</b> 137057	Keeper Belt Engine Nut Self-thd Wsh-hd 1/4 Zinc Guide Belt Mower Drive RH
4 5	12000028 121520X	Strap Torque 30 Degrees	75	121749X	Spacer Axle Washer 25/32 X 1 1/4 X 16 Ga
6	17060512	Screw Thdrol 5/16-18 X 3/4 TYT	76	12000001	E-ring
8	165619	Rod Shifter	77	123583X	Key Square 2 0 X 1845/ 1865
10	76020416	Pin Cotter 1/8 X 1 Cad	78	121748X	Washer 25/32 X 1-5/8 X 16 Ga
11	105701X	Washer Plate Shf 388 Sq Hole	79	2228M	Key Woodruff #9 3/16 x 3/4
13	74550412	Bolt 1/4-28 Unf Gr 8 W/Patch	80	131846	Arm Shift
14	10040400	Washer Lock Hvy Helical 1/4	81	165594	Shaft
16	73800500	Nut, Lock	82	123782X	Spring Torsion T/a
18	74780616	Bolt, Fin Hex 3/8-16 x 1 Gr. 5	83	19171216	Washer 17/32 X 3/4 X 16 Ga
19	73800600	Nut Lock 3/8-16 Unc	84	166228	Link, Transaxle
21	106933X	Knob	85	150360	Nut Lock Center 1/4 - 28 FNTHD
22	130804	Rod Brake Blk Zinc 26 840	89	169370X428	Console Shift
24	73350600	Nut Hex Jam 3/8-16 Unc	96	4497H	Retainer Spring Washer 9/32 x 3/4 x 10 Ga.
25	106888X	Spring Rod Brake 2 00 Zinc	112	19091210	
26	19131316	Washer 13/32 X 13/16 X 16 Ga	113	127285X	Strap Torque LT
27	76020412	Pin Cotter 1/8 X 3/4 Cad	116	<b>72140608</b>	Bolt Rdhd Sq Neck 3/8-16 x 1.00
28	175765	Rod Brake Parking LT/YT Cap Brake Parking Black	120	73900600	Nut Lock Flg. 3/8-16
29	71673		145	74490540	Bolt Hex Flghd 5/16-18
30	174973	Bracket Mtg Transaxle	150	175456	Spacer Retainer Lt
32	74760512	Bolt Hex Hd 5/16-18unc X 3/4	151	19133210	Washer 13/32 x 2 x 10 Ga.
34	175578	Shaft Asm Pedal Foot	156	166002	Washer Srrted 5/16ID x 1 x .125 Bracket Shift Mount
35	120183X	Bearing Nylon Blk 629 Id	158	165589	
36	19211616	Washer 21/32 X 1 X 16 Ga	161	165494	Hub Tapered Flange Shift Lt
37	1572H	Pin Roll 3/16 X 1"		72140406	Bolt Rdhd Sqnk 1/4-20 x 3/4 Gr 5
38	<b>179114</b>	Pulley Idler Composite Bolt Fin Hex 3/8-16unc X 3	162	73680400	Nut Crownlock 1/4-20 Unc
39	74760648		163	74780416	Bolt Hex Fin 1/4-20 Unc x 1 Gr 5
41	175556	Keeper Belt	164	19091010	Washer 5/8 x .281 x 10 Ga
47	127783	Pulley Idler V Groove Plastic	165	165623	Bracket Pivot Lever
48	154407	Bellcrank Clutch Grnd Drv Stl	166	166880	Screw 5/16-18 x 5/8
49	123205X	Retainer Belt Style Spring	168	165492	Bolt Shoulder 5/16-18 x .561
50	74760624	Bolt Hex Hd 3/8-16unc X 1-1/2	169	165581	Plate Fastening Lt
51	73680600	Nut Crownlock 3/8-16 Unc	170	<b>178394</b>	Keeper Belt TA
52 53	73680500 105710X	Nut Crownlock 5/16-18 Unc Link Clutch	171 197	17490608 169613 169593	Screw Thdrol 3/8-16 x 1/2 Ty-Tt Nyliner, Snap-In
55 56 57	105709X <b>17060620</b> 130801	Spring Return Clutch 6 75 Screw 3/8-16 x 1-1/4 V-Belt Ground Drive 95 25	198 202 212	72110614 145212	Washer, Nylon Bolt, Carriage 3/8-16 Unc x 1-3/4 Gr 5 Nut Hex Flange Lock
57 59 61	169691 <b>17120614</b>	Keeper Belt Span Ctr Screw Thdrol 3/8-16 x .875	250	17060612	Screw 3/8-16 x .75
62 63	8883R 180219	Cover Pedal Blk Round Engine Pulley	NOTE	E: All compor 1 inch = 25	nent dimensions give in U.S. inches .4 mm.

TRACTOR - - MODEL NO. WZLT1236C, PRODUCT NO. 954 56 71-78 STEERING ASSEMBLY

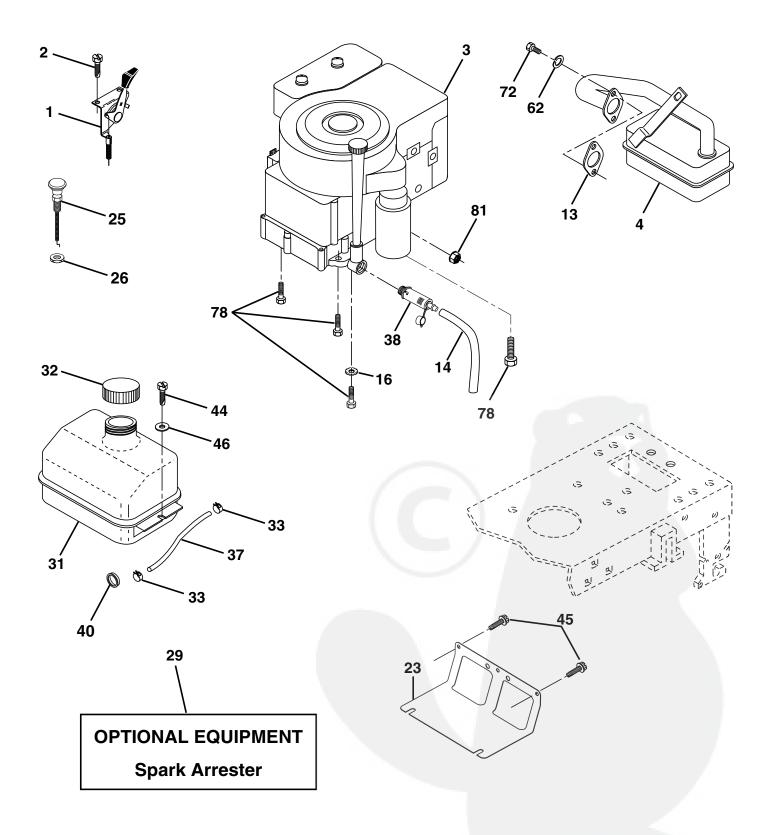


## TRACTOR - - MODEL NO. WZLT1236C, PRODUCT NO. 954 56 71-78 STEERING ASSEMBLY

KEY NO.	PART NO.	DESCRIPTION
1 2 3 4 5 6 7 8 9 10 11 13 15 17 26 8 29 30 32 36 37 38 39 40 41	140044X428 175131 169840 169839 6266H 121748X 19272016 12000029 3366R 175121 10040600 136518 145212 177876 126847X 19131416 17060612 76020412 130465 155099 152927 140045X428 19133812 7810H 100711L	Wheel Steering Blk Axle Asm Fr LT/STL 2001 Spindle Asm LH Spindle Asm RH Bearing Race Thrust Harden Washer 25/32 X 1-5/8 X 16 Ga Washer 27/32 X 1-1/4 X 16 Ga Ring Klip #t5304-75 Bearing Col Strg Blk Link Drag Washer Lock Hvy Hlcl Spr 3/8 Bearing Axle Nut Lock Flange Shaft Asm Strg Private Label Bushing Link Drag Blk LR Washer 13/32 X 7/8 X 16 Ga Screw 3/8-16x3/4 Pin Cotter 1/8 X 3/4 Cad Rod Tie Wire Form 19 75 Mech Bushing Strg ScrewTT #10-32 X 5 X 3/8 Flange Cap Strg Wh AYP P/L Washer 13/32 X 2-3/8 X 12 Ga Nut Lock Center 3/8-24unf Adaptor Wheel Strg 758/753 ID
42 43 44 46 47 51 54 63 65 67 68 71 82 85 88 91	145054X428 121749X 153720 121232X 6855M 73800500 74780520 74780616 160367 72140618 169827 175146 169835 133835 175118 175553	Boot Steering Washer 25/32 X 1 1/4 X 16 Ga Shaft Extention Steering Cap Spindle Fr Top Blk Fitting Grease Nut Lock Hex w/Ins 5/16-18 Bolt Fin Hex 5/16-18 Unc x 1-1/4 Bolt Fin Hex 3/8-16 x 1 Gr. 5 Spacer Axle Bolt Rdhd 3/8-16 x 2-1/4 Brace Axle Steering Asm LT/STL Bracket, Susp. Chassis, Front Fastener, Christmas Tree Bolt Shoulder 5/16-18 Unc Clip Steering Black

**NOTE:** All component dimensions given in U.S. inches. 1 inch = 25.4 mm.

TRACTOR - - MODEL NO. WZLT1236C, PRODUCT NO. 954 56 71-78 ENGINE

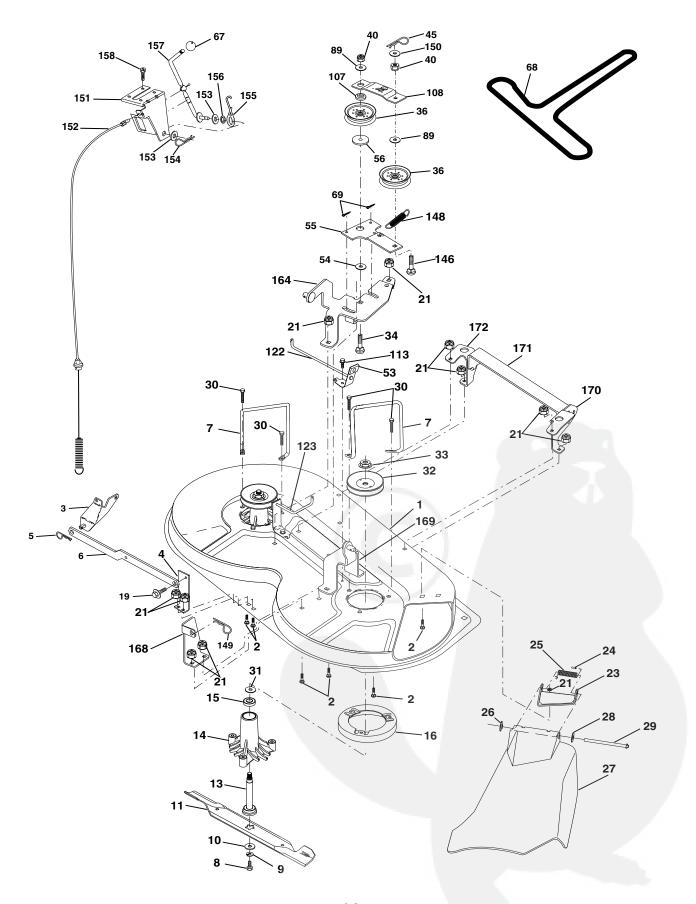


## TRACTOR - - MODEL NO. WZLT1236C, PRODUCT NO. 954 56 71-78 ENGINE

KEY NO.	PART NO.	DESCRIPTION
1 2	170551	Control Th/ch Flag Screw Hex Thd Cut 1/4-20 x 1/2 T
3	17720408	Engine, Briggs Model 289707 Order Parts From Engine Manufacturer
4	137348	Muffler LT B&S
13	165291	Gasket Eng
14	148456	Tube Drain Oil Easy
16		Washer Lock Ext Tooth 3/8
23	169837	Shield Brn/Dbr Guard
25	180945	Control Choke
26	73920600	Nut Keps 3/8-24 Unf
29	137180	Kit Spark Arrestor (Flat Scrn)
31	109202X	Tank Fuel Front
32	140527	Cap Asm Fuel W/sym Vented
33	123487X	Clamp Hose Black
37	137040	Line Fuel 20"
38	148315	Plug Drain Oil Easy
40	124028X	Busing Snap Nyl Blk Fuel Line
44 45	17670412	Screw Hexwsh Thdrol 1/4-20x3/4
45 46	17000612	Screw Hxwsh 3/8-16 x 3/4 BD
46 62	19091416	Washer Joseph Hay High Spr 5/16
72	10040500 71070512	Washer Lock Hvy Hlcl Spr 5/16 Screw Hexhd Cap 5/16-18x 3/4
72 78	17060620	Screw Thexno Cap 3/10-16x 3/4 Screw Thdrol 3/8-16x1-1/4 TYTT
81	73510400	Nut Flange 1/4-20 Starter Nut
O1	70010400	Nati lange 1/4 20 Starter Nat

**NOTE:** All component dimensions given in U.S. inches. 1 inch = 25.4 mm.

TRACTOR - - MODEL NO. WZLT1236C, PRODUCT NO. 954 56 71-78 MOWER DECK



55

133840

Arm, Idler

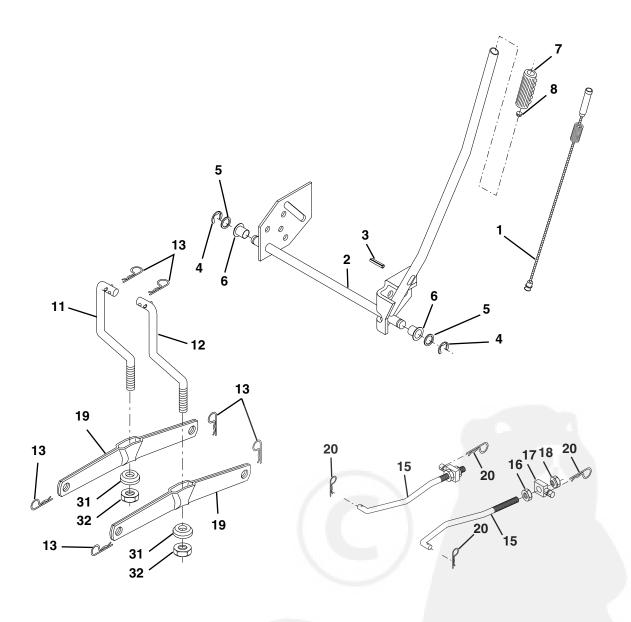
## TRACTOR - - MODEL NO. WZLT1236C, PRODUCT NO. 954 56 71-78 MOWER DECK

NO.         NO.         DESCRIPTION           1         174595         Mower Deck Assembly         56         165723         Spacer, Retainer           2         72140506         Bolt         67         106932X         Knob Round           3         138017         Bracket Assembly, Sway Bar, Front         68         180213         V-Belt           4         175654         Bracket Sway Bar         69         76020312         Pin cotter 3/32 x 3/4 Cad           5         4939M         Retainer Spring         89         19131612         Washer 13/32 x 1 x 12 Ga.           6         178024         Bar Sway Deck         107         133502         Spacer Arm Idler Upr Hdw           7         140608         Keeper Belt Lh         108         133503         Stiffener Arm Idler Upper           8         850857         Bolt, Hex 3/8-24 x 1.25 Gr. 8         113         17490508         Screw Thdrol 5/16-18 x 1/2           9         10030600         Washer, Lock         122         174505         Rod Brake Mandrel Lh	
2       72140506       Bolt       67       106932X       Knob Round         3       138017       Bracket Assembly,Sway Bar, Front       68       180213       V-Belt         4       175654       Bracket Sway Bar       69       76020312       Pin cotter 3/32 x 3/4 Cad         5       4939M       Retainer Spring       89       19131612       Washer 13/32 x 1 x 12 Ga.         6       178024       Bar Sway Deck       107       133502       Spacer Arm Idler Upr Hdw         7       140608       Keeper Belt Lh       108       133503       Stiffener Arm Idler Upper         8       850857       Bolt, Hex 3/8-24 x 1.25 Gr. 8       113       17490508       Screw Thdrol 5/16-18 x 1/2	
3       138017       Bracket Assembly,Sway Bar, Front       68       180213       V-Belt         4       175654       Bracket Sway Bar       69       76020312       Pin cotter 3/32 x 3/4 Cad         5       4939M       Retainer Spring       89       19131612       Washer 13/32 x 1 x 12 Ga.         6       178024       Bar Sway Deck       107       133502       Spacer Arm Idler Upr Hdw         7       140608       Keeper Belt Lh       108       133503       Stiffener Arm Idler Upper         8       850857       Bolt, Hex 3/8-24 x 1.25 Gr. 8       113       17490508       Screw Thdrol 5/16-18 x 1/2	
4       175654       Bracket Sway Bar       69       76020312       Pin cotter 3/32 x 3/4 Cad         5       4939M       Retainer Spring       89       19131612       Washer 13/32 x 1 x 12 Ga.         6       178024       Bar Sway Deck       107       133502       Spacer Arm Idler Upr Hdw         7       140608       Keeper Belt Lh       108       133503       Stiffener Arm Idler Upper         8       850857       Bolt, Hex 3/8-24 x 1.25 Gr. 8       113       17490508       Screw Thdrol 5/16-18 x 1/2	
5       4939M       Retainer Spring       89       19131612       Washer 13/32 x 1 x 12 Ga.         6       178024       Bar Sway Deck       107       133502       Spacer Arm Idler Upr Hdw         7       140608       Keeper Belt Lh       108       133503       Stiffener Arm Idler Upper         8       850857       Bolt, Hex 3/8-24 x 1.25 Gr. 8       113       17490508       Screw Thdrol 5/16-18 x 1/2	
6       178024       Bar Sway Deck       107       133502       Spacer Arm Idler Upr Hdw         7       140608       Keeper Belt Lh       108       133503       Stiffener Arm Idler Upper         8       850857       Bolt, Hex 3/8-24 x 1.25 Gr. 8       113       17490508       Screw Thdrol 5/16-18 x 1/2	
7 140608 Keeper Belt Lh 108 133503 Stiffener Arm Idler Üpper 8 850857 Bolt, Hex 3/8-24 x 1.25 Gr. 8 113 17490508 Screw Thdrol 5/16-18 x 1/2	
8 850857 Bolt, Hex 3/8-24 x 1.25 Gr. 8 113 17490508 Screw Thdrol 5/16-18 x 1/2	
· · · · · · · · · · · · · · · · · · ·	
the state of the s	
15 110485X Bearing, Ball, Mandrel 150 19091216 Washer 9/32 x 3/4 x 16 Ga. 16 174493 Stripper, Mower Deck 151 169670 Bracket Clutch	
19 132827 Bolt, Shoulder 152 176079 Cable Clutch	
21 73680500 Nut Crownlock 5/16-18 UNC 153 169674 Washer Flat 3/8" Type B	
23 136631 Bracket, Deflector 154 169675 Spring Retainer	
24 105304X Cap, Sleeve 155 169671 Spring Retention Lever	
25 123713X Spring, Torsion, Deflector 156 169672 Spacer	
26 110452X Nut, Push 157 169669 Rod Clutch	
27 <b>175029X428</b> Shield, Deflector 158 <b>17720408</b> Screw Hex Thd Cut 1/4-20 x 1/2	į
28 19111016 Washer 11/32 x 5/8 x 16 Ga. 164 174976 Idler Asm Support & Susp. 36"	
29 121980X Rod, Hinge 168 172377 Bracket Deck Cable 36"	
30 <b>173984</b> Screw Thdrol Roll Hex 169 174977 Bracket Asm Suspension Rh	
31 129963 Washer, Spacer 170 172359 Bracket Suspension Rf	
32 153531 Pulley, Mandrel 171 165237 Brace Support Susp. Frt. CRD/36"	k6"
33 178342 Nut, Toplock, Flanged 172 172355 Bracket Suspension Lf	
34 72110614 Bolt 130794 Mandrel Assembly (Includes	
36 131494 Pulley, Idler, Flat Housing, Shaft and Shaft Hardware	are
40 73680600 Nut Crownlock 3/8-16 UNC Only - Pulley Not Included)	aio
45 4497H Retainer 181376 Replacement Mower, Complete	
53 130840 Brake Asm Mower Vented	
54 133943 Washer, Hardened NOTE: All component dimensions given in U.S. inch	ches

**NOTE:** All component dimensions given in U.S. inches 1 inch = 25.4 mm

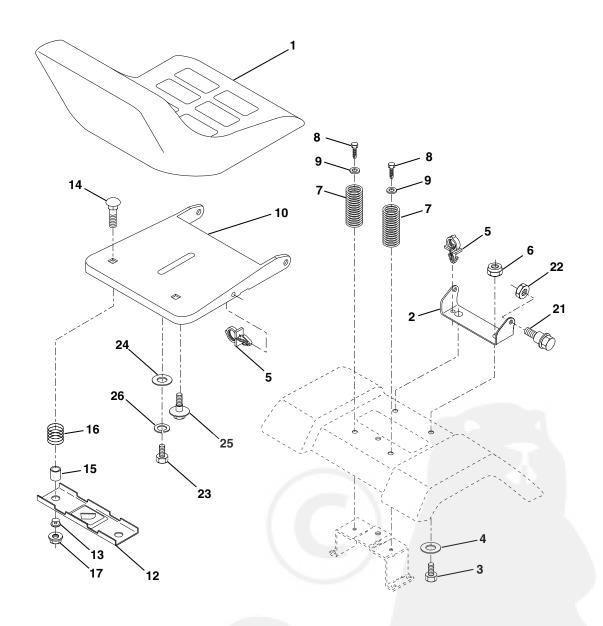
### TRACTOR - - MODEL NO. WZLT1236C, PRODUCT NO. 954 56 71-78





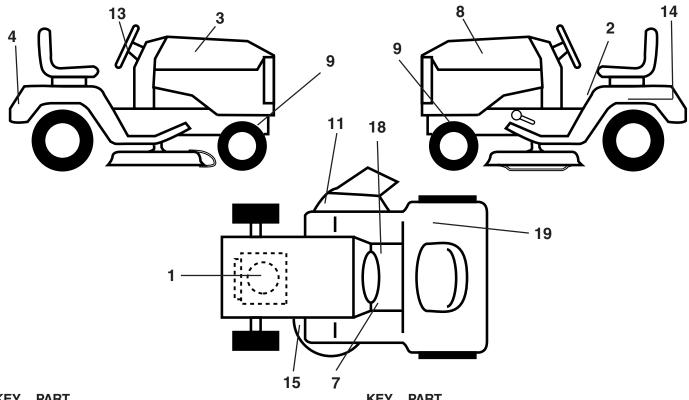
KEY NO.	PART NO.	DESCRIPTION	KEY NO.	PART NO.	DESCRIPTION
1 2 3 4 5 6 7 8 11 12	159460 159471 105767X 12000002 19211621 120183X 109413X 124526X 139865 139866	Wire Asm Inner/Sprg w/plunger Shaft Asm Lift Pin Groove E Ring #5133-62 Washer 21/32 X 1 x 21 Ga Bearing Nylon Grip Handle Bicycle Matte Blk Button Plunger Link Lift LH Link Lift RH	13 15 16 17 18 19 20 31 32	4939M 173288 73350800 <b>175689</b> 73800800 139868 163552 169865 73540600	Retainer Spring Link Front Nut Jam Hex 1/2-13 Unc Trunnion Nut Lock W/wsh 1/2-13 Unc Arm Suspension Rear Retainer Spring Bearing Pvt. Lift Nut Crownlock 3/8-24 ent dimensions given in U.S. inches
			NOTE	1 inch = 25	

## TRACTOR - - MODEL NO. WZLT1236C, PRODUCT NO. 954 56 71-78 SEAT ASSEMBLY



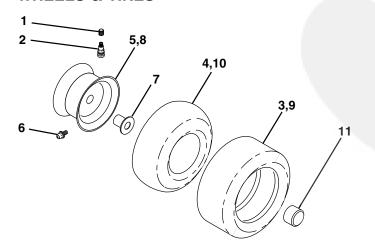
KEY NO.	PART NO.	DESCRIPTION	KEY NO.	PART NO.	DESCRIPTION
1	127426X	Seat	14	72050412	Bolt Rdhd Sht Nk 1/4-20 x 1-1/2
2	140551	Bracket Pivot Seat	15	134300	Spacer Split
3	71110616	Bolt Hex 3/8 - 16 x 1 Blk	16	121250X	Spring Cprsn
4	19131610	Washer 13/32 x 1"	17	123976X	Nut Lock 1/4 Lge Flg Gr 5 Zinc
5	145006	Clip Push-In	21	171852	Bolt Shoulder 5/16-18 UNC-2A BD
6	73800600	Locknut, Hex W/Ins 3/8 - 16 Unc	22	73800500	Locknut, Crown 5/16-18 UNC
7	124181X	Spring Seat Cprsn 2 250 Blk Zi	23	71110814	Bolt Hex Black
8	17000616	Screw Thdrol 3/8-16 x .5	24	19171912	Washer 17/32 x 1-3/16 x 12 Ga
9	19131614	Washer 13/32 x 1 x 14 Ga	25	127018X	Bolt Shoulder 5/16-18 x 62
10	174894	Pan Seat	26	10040800	Washer Lock Hvy Hlcl Spr 1/2
12 13	121246X 121248X	Bracket Mounting Switch Bushing Snap Blk Nyl 50 ld	NOTE	: All components 1 inch = 25	ent dimensions given in U.S. inches

## TRACTOR - - MODEL NO. WZLT1236C, PRODUCT NO. 954 56 71-78 DECALS



<b>KEY</b>	PART		<b>KEY</b>	PART	
NO.	NO.	DESCRIPTION	NO.	NO.	DESCRIPTION
1	170832	Decal Engine			Symbols
2	145498	Decal Read Owners Manual Syms	15	136832	Decal V-Belt Sch
3	176004	Decal Hood RH	18	140837	Decal Saddle Brake Parking
4	172175	Decal Hood/Fender	19	180432	Decal 100 DB/CE
7	159737	Decal Brake/Clutch Symbol LT		179768X428	Pad Footrest LH
8	176005	Decal Hood LH		179769X428	Pad Footrest RH
9	159736	Decal Chassis Hot Muffler		138311	Decal Handle LFT Height Adj
11	145494	Decal Mower Cutfinger Symbol		162598	Decal Drawbar Load Limit
13	167108	Decal Wheel Steering		181930	Manual Operator's (Euro)
14	145005	Decal Battery Dan/Poi/P/L		181931	Manual Operator's (Scand)
				181932	Manual Parts

#### **WHEELS & TIRES**



KEY NO.	PART NO.	DESCRIPTION
1 2	59192 65139	Cap Valve Tire Stem Valve
3	106222X	Tire F Ts 15 X 6 0 - 6 Service
4	59904	Tube Front (Service Item Only)
5	106732X427	Rim Asm 6" (front White Service)
6	278H	Fitting Grease (Front Wheel Only)
7	9040H	Bearing Flange (Front Wheel Only)
8	106108X427	Rim Asm 8" (rear White Service)
9	124635X	Tire R Ts 18 x 8.5-8 C Service
10	7152J	Tube Rear (Service Item Only)
11	104757X428	Cap Axle Blk 1 50 X 1 00
	144334	Sealant, Tire (10 oz. Tube)

**NOTE:** All component dimensions given in U.S. inches 1 inch = 25.4 mm.



## SERVICE POLICY



TECUMSEH

Issued January 1980 Revised January 1991

#### **WARRANTY**

## LIMITED WARRANTIES FOR NEW PEERLESS GEAR POWER TRAIN COMPONENTS

#### A. Products Warranted

Peerless Gear and Machine Division of Tecumseh Products Company ("Tecumseh"), subject to the limitations contained below, will, at its option, repair or replace, without charge for parts or labor only, any part of a new Power Train Component (which as used herein means and includes the transaxle, gear box, transmission, differential and right angle drives, and any part of the Power Train Component), EXCEPT any new Power Train Component incorporated in equipment used for commercial or rental purposes, which is found upon examination by any Tecumseh Authorized Service Outlet or by Tecumseh's factory in Grafton, Wisconsin, to be DEFECTIVE IN MATERIAL AND/OR WORKMANSHIP if received by Tecumseh or a Tecumseh Authorized Service Outlet for such examination within TWO YEARS from the date of sale to the original consumer purchaser of Peerless Series 820, 900, 910, 915, 920, 930 transaxles and Series 1100 angle drive and ONE YEAR for all other Peerless products. New Power Train Components incorporated in equipment used for commercial purposes are warranted in the same manner and to the same extent EXCEPT such Power Train Components are warranted for NINETY (90) DAYS ONLY, and must be received by Tecumseh or by a Tecumseh Authorized Service Outlet for such examination within 90 days from the date of sale to the original purchaser. New Power Train Components Incorporated in equipment used for rental purposes are warranted in the same manner and to the same extent EXCEPT such Power Train Components are warranted for THIRTY (30) DAYS ONLY, and must be received by Tecumseh or a Tecumseh Authorized Service Outlet within 30 days from the date of sale to the original purchaser.

#### **B. Products And Items Not Warranted**

- 1. Alterations or Modifications of Power Train Components.
- 2. Accidents, Normal Maintenance, Failure to follow the Original Equipment Manufacturer's Manual.

This warranty covers only parts of new Power Train Components which are found upon examination to be defective in material or workmanship as delivered to the original purchaser. This warranty does not cover defects caused by depreciation or damage caused by normal wear, accidents, improper maintenance, improper use or abuse of the product, failure to follow the instructions contained in an Instruction Manual for the operation of the Power Train Component and parts. The cost of normal maintenance and replacement of service items which are not defective shall be paid for by the original purchaser.

#### C. Securing Warranty Service

Warranty service can be arranged for by contacting either a Tecumseh Authorized Service Outlet (any Tecumseh Registered Service Dealer, Tecumseh Authorized Service Distributor, or Tecumseh Central Warehouse Distributor) or by contacting Tecumseh, c/o Service Manager, Engine and Transmission Group Service Division, 900 North Street, Grafton, Wisconsin 53024. Warranty service can only be performed by a Tecumseh Authorized Service Outlet or by Tecumseh at its factory in Grafton, Wisconsin. At the time of requesting warranty service, evidence must be presented of the date of sale to the original purchaser. The purchaser shall pay any charges for making service calls and/or for transporting the product to and from the place where the inspection and/or warranty work is performed. The purchaser shall be responsible for any damage or loss incurred in connection with the transportation of Power Train Components and/or part(s) of the Power Train Components submitted for inspection and/or warranty work.

#### D. Limitation of Damages and Implied Warranties

The foregoing EXPRESSED WARRANTY IS IN LIEU OF ALL OTHER EXPRESS WARRANTIES. Neither Tecumseh nor any of its affiliates makes any warranties, representations or promises, written or oral, as to the quality of the Power Train Component or any of its parts, other than as set forth herein.

ANY IMPLIED WARRANTY OF MERCHANTABILITY OR FITNESS FOR A PARTICULAR PURPOSE, TO THE EXTENT THAT EITHER MAY APPLY TO ANY PART(S) OF POWER TRAIN COMPONENTS, SHALL BE LIMITED IN DURATION TO THE PERIODS OF THE EXPRESSED WARRANTIES DEFINED IN PARAGRAPH A HEREOF. IN NO EVENT WILL TECUMSEH BE LIABLE FOR ANY INCIDENTAL, CONSEQUENTIAL OR SPECIAL DAMAGES AND/OR EXPENSES. Some states do not allow limitations on how long an implied warranty lasts or the exclusion or limitation of incidental or consequential damages, so the above limitation(s) or exclusion(s) may not apply to you. This warranty gives you specific legal rights and you may also have other legal rights which vary from state to state.

#### E. No Dealer Warranty

Tecumseh neither assumes nor authorizes any other person, natural or corporate, to assume for Tecumseh any other obligations or liabilities in connection with or with respect to any part(s) of a Power Train Component. The seller or dealer of part(s) of a Power Train Component has no authority, whatsoever, to make any representations or promises on behalf of Tecumseh or to modify the terms or limitations of Tecumseh's warranty in any way.

#### LIMITED WARRANTY

The Manufacturer warrants to the original consumer purchaser that this product as manufactured is free from defects in materials and workmanship. For a period of one (1) year from date of purchase by the original consumer purchaser, we will repair or replace, at our option, without charge for parts or labor incurred in replacing parts, any part which we find to be defective due to materials or workmanship. This Warranty is subject to the following limitations and exclusions.

- 1. This warranty does not apply to the engine. Please contact your nearest dealer where they will send the machine to the engine manufacturer.
- Transportation charges for the movement of any power equipment unit or attachment are the responsibility of the purchaser. Transportation charges for any parts submitted for replacement under this warranty must be paid by the purchaser unless such return is requested by your dealer.
- 3. Battery Warranty: On products equipped with a Battery, we will replace, without charge to you, any battery which we find to be defective in manufacture, during the first ninety (90) days of ownership. After ninety (90) days, we will exchange the Battery, charging you 1/12 of the price of a new Battery for each full month from the date of the original sale. Battery must be maintained in accordance with the instructions furnished.
- 4. The Warranty period for any products used for rental or commercial purposes is limited to 90 days from the date of original purchase.
- 5. This Warranty applies only to products which have been properly assembled, adjusted, operated, and maintained in accordance with the instructions furnished. This Warranty does not apply to any product which has been subjected to alteration, misuse, abuse, improper assembly or installation, delivery damage, or to normal wear of the product.
- Exclusions: Excluded from this Warranty are belts, blades, blade adapters, normal wear, normal adjustments, standard hardware and normal maintenance.
- 7. In case of any problem within the boundaries of this warranty, contact the nearest department store, indicate the model number, serial number and the date of purchase of your machine. This warranty does not apply to accidental damages. All implicit warranties are limited to the same time frames. Or contact:

E.M. Services 54 Rue Lambrechts 92400 Courbevoie France Telephone: (1) 46678078 Fax: (1) 46678095

THIS WARRANTY DOES NOT APPLY TO INCIDENTAL OR CONSEQUENTIAL DAMAGES. ANY IMPLIED WARRANTIES ARE LIMITED TO THE SAME TIME PERIODS STATED HEREIN.

