

REPAIR PARTS MANUAL MODEL NO. WELT1236A LAWN TRACTOR

WEED EATER®

176658 03.13.01 RH PRINTED IN U.S.A.

HOW TO USE THIS MANUAL

This manual is designed to provide the customer with a means to identify the parts on his/her tractor when ordering repair parts. The illustrations may or may not represent the actual assemblies; therefore, it is not recommended to use this manual as a guide to assemble or disassemble the tractor. Some hardware and parts are drawn larger in order to more readily identify them.

Each tractor has its own model number.

The model number for your tractor can be found on the fender under the seat.

When ordering parts, always give the following information:

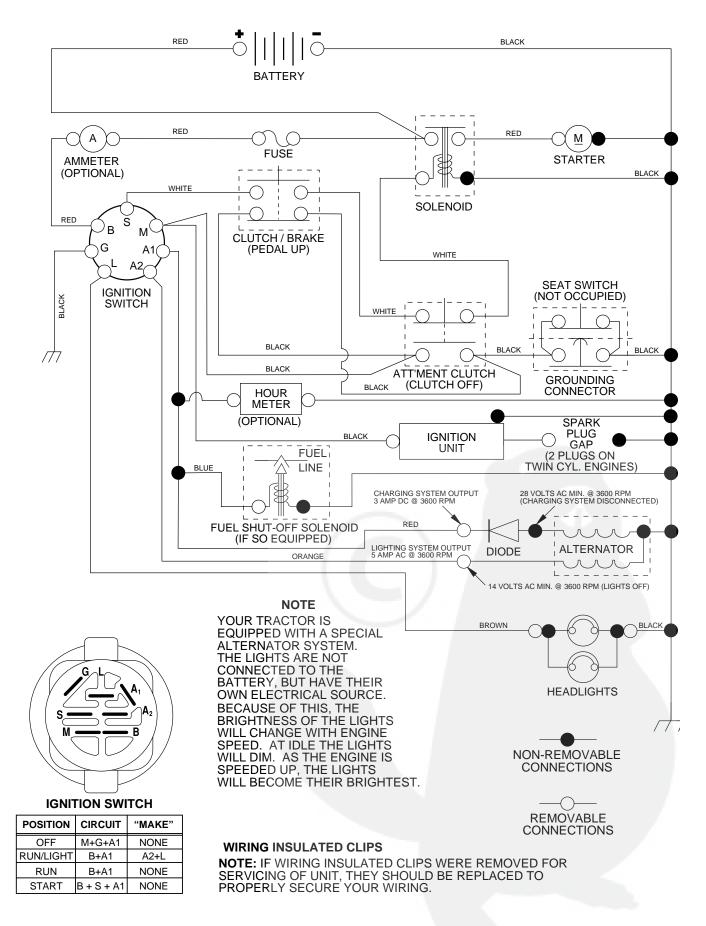
- Product "Lawn Tractor"
- Model Number "WELT1236A"
- Part Number
- Part Description

TABLE OF CONTENTS

SCHEMATIC	3
ELECTRICAL	4-5
CHASSIS	6-7
DRIVE	8-9
STEERING WHEEL	10-11
ENGINE	12-13
MOWER DECK	14-15
MOWER LIFT LEVER	16
SEAT	17
DECALS	
WARRANTY	19-20

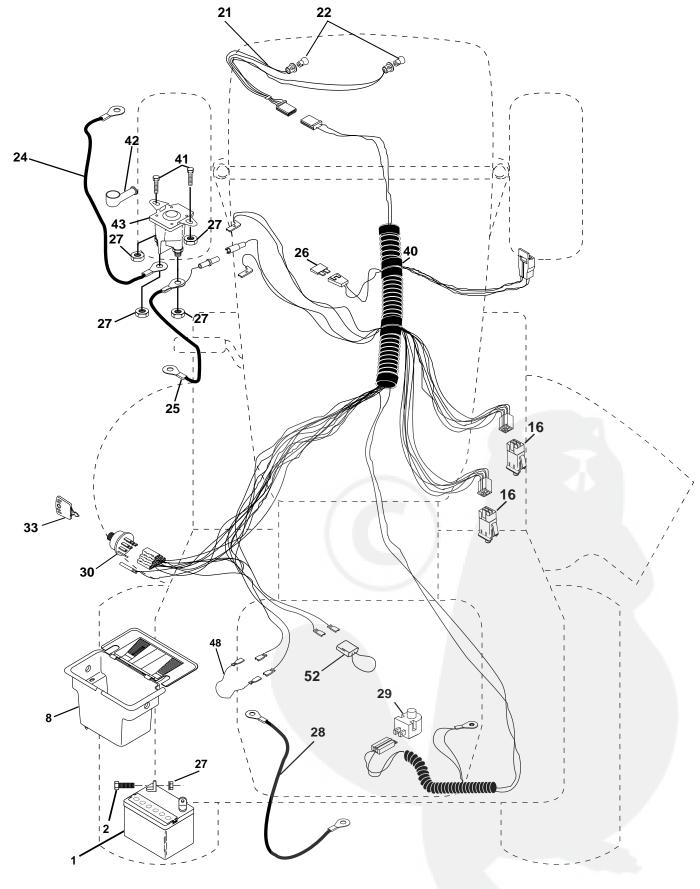
TRACTOR - - MODEL NUMBER WELT1236A

SCHEMATIC



TRACTOR - - MODEL NUMBER WELT1236A

ELECTRICAL



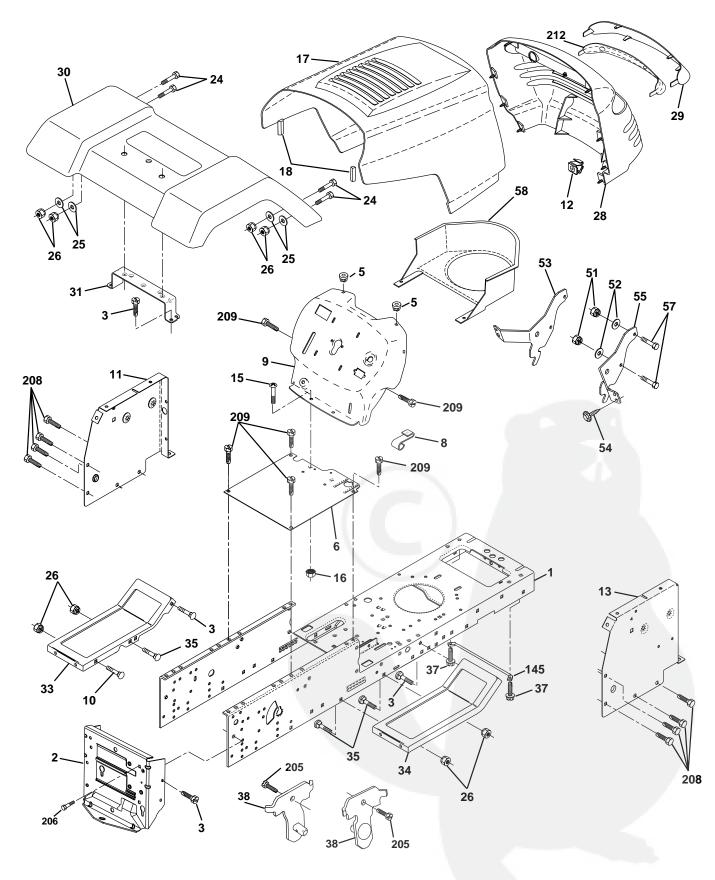
TRACTOR - - MODEL NUMBER WELT1236A

ELECTRICAL

KEY NO.	part No.	DESCRIPTION
1	144925	Battery 12 Volt 25 AMP
2	74760412	Bolt Hex Hd 1/4-20unc X 3/4
8	156417	Case Battery
16	153664	Switch Interlock Push-In
21	166181	Harness Asm Light W/4152j
22	4152J	Bulb Light #1156
24	4799J	Cable Battery 6 Ga 11" red
25	146147	Cable Battery 6 Ga 44" red
26	175158	Fuse
27	73510400	Nut Keps Hex 1/4-20
28	4207J	Cable Ground 6 Ga 12" black
29	121305X	Switch Plunger Nc Gray
30	175566	Switch Ign
33	140401	Key Ign
40	178437	Harness Ignition
41	71110408	Bolt Blk Fin Hex 1/4 - 20 x 1/2
42	131563	Cover Terminal Red
43	178861	Solenoid
48	140844	Adapter Ammeter
52	141940	Protection Wire Loop

NOTE: All component dimensions give in U.S. inches 1 inch = 25.4 mm.

TRACTOR - - MODEL NUMBER WELT1236A CHASSIS AND ENCLOSURES



TRACTOR - - MODEL NUMBER WELT1236A

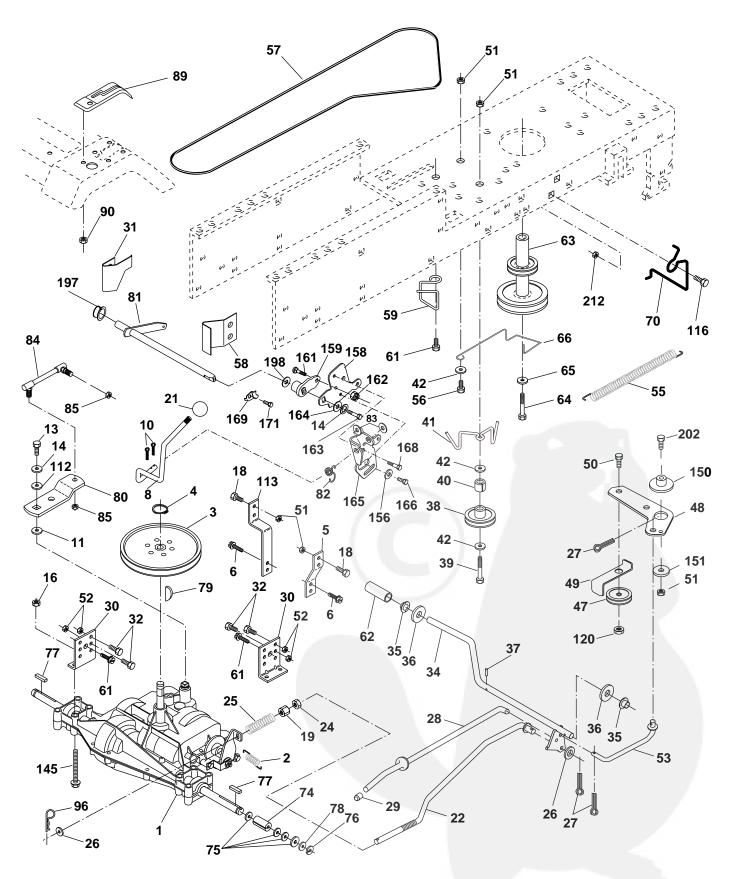
CHASSIS AND ENCLOSURES

KEY NO.	PART NO.	DESCRIPTION
1	169831	Chassis
2	176554	Drawbar 12 Ga.
3	17060612	Screw 3/8-16x3/4
5	155272	Bumper Hood/Dash
6 8	155923	Saddle LT Fender Shift
o 9	155138 168347X011	Clip Retainer Slide-On Dash Private Label
9 10	72140608	Bolt Carriage 3/8-16 x 1
11	155927	Panel Pnt Dash Lh
12	145660	Clip Tinnerman Grille P/L
13	172107X010	Panel Dash Rh
15	74180512	Screw, Mach Trhd 5/16-18 UNC x 3/4
16	73510500	Nut Keps 5/16-18 UNC
17	159639X550	Hood Paint Steel Private Label
18 24	126938X 74780616	BumperHood Bolt Fin Hex 3/8-16unc X 1 Gr. 5
24 25	19131312	Washer 13/32 X 13/16 X 12 Ga
26	73800600	Nut Lock Hex W/Ins 3/8-16 Unc
28	140434	Grille/Lens Asm.
29	140273X599	Lens Grille Private Label
30	169467X550	Fender Pnt
31	136619	Bracket Fender
33	105476X550	Footrest Pnt Lh
34 35	105475X550 72110606	Footrest Pnt Rh Bolt Rdhd Sht Sqnk 3/8-16 X3/4
35 37	17490508	Screw Thdrol 5/16-18 x 1/2 Tyt
38	175710	Bracket, Asm. Pivot, Mower Rear
51	73800400	Nut Lock Hex W/Ins 1/4-20
52	19091416	Washer 9/32 x 7/8 x 16 Ga.
53	144697	Bracket, Grille, LH
54	161464	Screw Hex Wshd 8-18 x 7/8
55	144696	Bracket, Grille, RH
57	74780412	Bolt Hex 1/4-20 x 3/4
58 145	150127 156524	Air Duct P/L Rod Pivot Chassis/Hood
205	17490608	Screw, Thdrol 3/8-16 x 1/2
206	170165	Bolt, Shoulder 5/16-18
208	17670608	Screw 3/8-16 x 1/2 B.D.
209	17000612	Screw Hxwsh 3/8-16 x 3/4
212	156229	Insert Lens
	5479J	Plug Button

NOTE: All component dimensions given in U.S. inches 1 inch = 25.4 mm

TRACTOR - - MODEL NUMBER WELT1236A

DRIVE



TRACTOR - - MODEL NUMBER WELT1236A

DRIVE

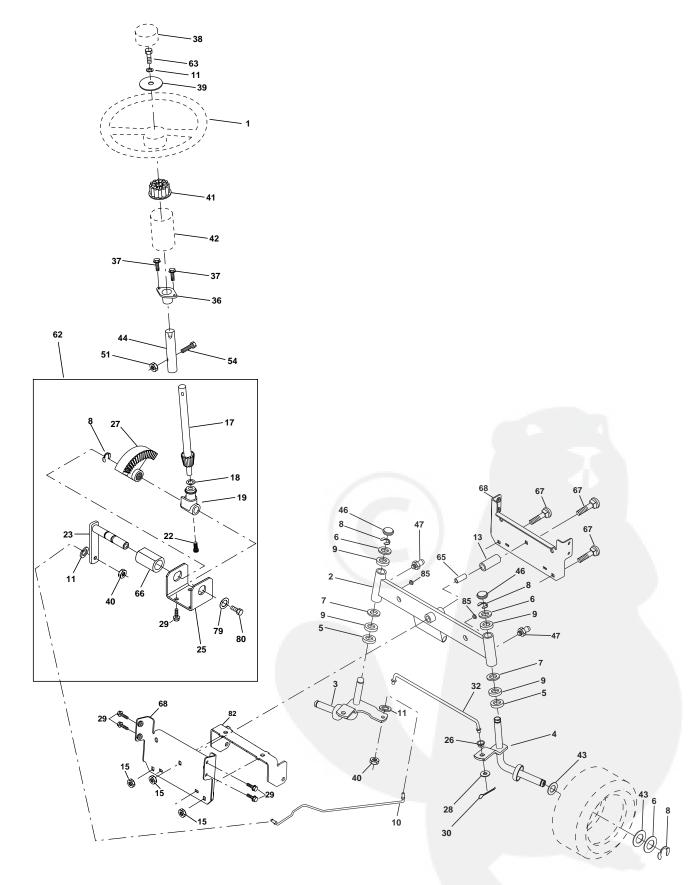
PART NO.	DESCRIPTION Transaxle, Peerless 205-544C Order Parts From Transaxle
146682 123666X 12000028 121520X 17060512 165619 76020416 105701X 74550412 10040400 73800500 74780616 73800600 106933X 130804 73350600 106933X 130804 73350600 106888X 19131316 76020412 145204 71673 174973 127275X 74760512 155071 120183X 19211616 1572H 131494 74760644 4470J 165838 19131312 127783 154407 123205X 74760624	Manufacturer Spring Return Brake T/a Zinc Pulley Transaxle 18" tires Ring Retainer # 5100-62 Strap Torque 30 Degrees Screw Thdrol 5/16-18 X 3/4 TYT Rod Shifter Pin Cotter 1/8 X 1 Cad Washer Plate Shf 388 Sq Hole Bolt 1/4-28 Unf Gr 8 W/Patch Washer Lock Hvy Helical 1/4 Nut, Lock Bolt, Fin Hex 3/8-16 x 1 Gr. 5 Nut Lock 3/8-16 Unc Knob Rod Brake Blk Zinc 26 840 Nut Hex Jam 3/8-16 Unc Spring Rod Brake 2 00 Zinc Washer 13/32 X 13/16 X 16 Ga Pin Cotter 1/8 X 3/4 Cad Rod Brake Parking LT/YT Cap Brake Parking Black Bracket Mtg Transaxle Keeper, Belt LH Bolt Hex Hd 5/16-18unc X 3/4 Shaft Asm Pedal Foot Bearing Nylon Blk 629 Id Washer 21/32 X 1 X 16 Ga Pin Roll 3/16 X 1" Pulley Idler Flat Bolt Fin Hex 3/8-16unc X 2-3/4 Spacer Split Steel Keeper Belt Washer 13/32 X 13/16 X 12 Ga Pulley Idler V Groove Plastic Bellcrank Clutch Grnd Drv Stl Retainer Belt Style Spring Bolt Hex Hd 3/8-16unc X 1-1/2
73680600 73680500 105710X 105709X 74760620 130801 127274X 169691	Nut Crownlock 3/8-16 Unc Nut Crownlock 5/16-18 Unc Link Clutch Spring Return Clutch 6 75 Bolt Fin Hex 3/8-16 X 1/4 V-Belt Ground Drive 95 25 Keeper, Belt RH Keeper Belt Span Ctr
	NO. 146682 123666X 1200028 121520X 17060512 165619 76020416 105701X 74550412 10040400 73800500 74780616 73800600 106933X 130804 73350600 106888X 19131316 76020412 145204 71673 174973 127275X 74760512 155071 120183X 19211616 1572H 131494 74760644 4470J 165838 19131312 127783 154407 123205X 74760624 73680600 73680500 105710X 105709X 74760620 130801 127274X

KEY NO.	PART NO.	DESCRIPTION
61	17060612	Screw Thdrol 3/8-16x3/4
62	8883R	Cover Pedal Blk Round
63	140186	Engine Pulley
64	71170764	Bolt Hex
65	10040700	Washer Lock Hvy Hlcl Spr 7/16
66	154778	Keeper Belt Engine
70	134683	Guide Belt Mower Drive RH
74	137057	Spacer Axle
75	121749X	Washer 25/32 X 1 1/4 X 16 Ga
76	12000001	E-ring
77	123583X	Key Square 2 0 X 1845/ 1865
78	121748X	Washer 25/32 X 1-5/8 X 16 Ga
79	2228M	Key Woodruff #9 3/16 x 3/4
80	131846	Arm Shift
81	165594	Shaft
82	123782X	Spring Torsion T/a
83	19171216	Washer 17/32 X 3/4 X 16 Ga
84	166228	Link, Transaxle
85	150360	Nut Lock Center 1/4 - 28 FNTHD
89	169370X428	Console Shift
90	124346X	Nut Self-thd Wsh-hd 1/4 Zinc
96	4497H	Retainer Spring
112	19091210	Washer 9/32 x 3/4 x 10 Ga.
113	127285X	Strap Torque LT
116	72140608	Bolt Rdhd Sq Neck 3/8-16 x 1.00
120	73900600	Nut Lock Flg. 3/8-16
145 150	74490540	Bolt Hex Flghd 5/16-18
150	165850 19133210	Bushing Bellcrank Washer 13/32 x 2 x 10 Ga.
156	166002	Washer Srrted 5/16ID x 1 x .125
158	165589	Bracket Shift Mount
159	165494	Hub Tapered Flange Shift Lt
161	72140406	Bolt Rdhd Sqnk 1/4-20 x 3/4 Gr 5
162	73680400	Nut Crownlock 1/4-20 Unc
163	74780416	Bolt Hex Fin 1/4-20 Unc x 1 Gr 5
164	19091010	Washer 5/8 x .281 x 10 Ga
165	165623	Bracket Pivot Lever
166	166880	Screw 5/16-18 x 5/8
168	165492	Bolt Shoulder 5/16-18 x .561
169	165581	Plate Fastening Lt
171	17490608	Screw Thdrol 3/8-16 x 1/2 Ty-Tt
197	169613	Nyliner, Snap-In
198	169593	Washer, Nylon
202	72110612	Bolt, Carriage 3/8-16 Unc x 1-1/2 Gr 5
212	145212	Nut Hex Flange Lock

NOTE: All component dimensions give in U.S. inches. 1 inch = 25.4 mm.

TRACTOR - - MODEL NUMBER WELT1236A

STEERING ASSEMBLY



TRACTOR - - MODEL NUMBER WELT1236A

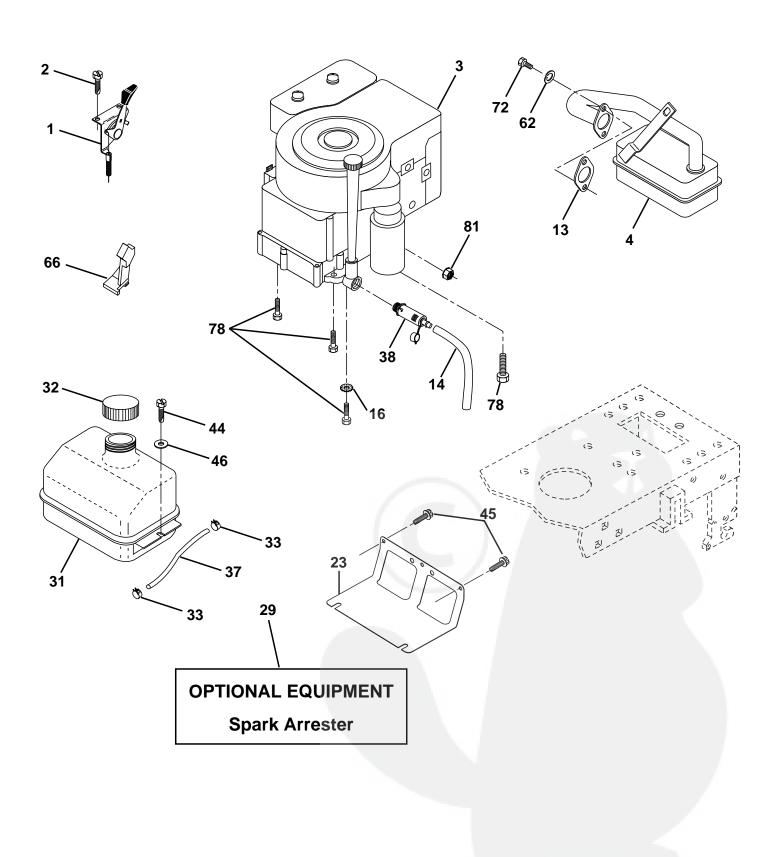
STEERING ASSEMBLY

KEY NO.	PART NO.	DESCRIPTION
1 2 3 4 5 6 7 8 9 10 11 3 5 7 8 9 10 11 3 15 7 18 9 22 3 25 26 27 28	140044X428 154427 169840 169839 6266H 121748X 19272016 1200029 3366R 169832 10040600 136518 145212 156456 57079 160395 165857 165857 165857 165851 154406 126847X 136874 19131416	Wheel Steering Blk Axle Asm Fr LT W/gzks 38/42 Spindle Asm LH Spindle Asm RH Bearing Race Thrust Harden Washer 25/32 X 1-5/8 X 16 Ga Washer 27/32 X 1-1/4 X 16 Ga Ring Klip #t5304-75 Bearing Col Strg Blk Link Drag Washer Lock Hvy HIcl Spr 3/8 Bearing Axle Nut Lock Flange Shaft Asm Strg Private Label Washer Thrust .515 x .750 x .033 Support shaft Steering Screw Hx Wshd Torx Shaft Asm. Pittman Bracket Strg. Lt Bushing Link Drag Blk LR Gear Sector Washer 13/32 X 7/8 X 16 Ga
29 30	17060612 76020412	Screw 3/8-16x3/4 Pin Cotter 1/8 X 3/4 Cad
32 36 37 38 39 40 41 42 43 44 46 47 51 54 63 65 66 67 68 79 80 82 85	130465 155099 152927 140045X428 19133812 7810H 100711L 145054X428 121749X 153720 121232X 6855M 73800500 74780520 167902 74780616 160367 154404 72140618 169827 19132012 74950612 169835 133835	Rod Tie Wire Form 19 75 Mech Bushing Strg ScrewTT #10-32 X 5 X 3/8 Flange Cap Strg Wh AYP P/L Washer 13/32 X 2-3/8 X 12 Ga Nut Lock Center 3/8-24unf Adaptor Wheel Strg 758/753 ID Boot Steering Washer 25/32 X 1 1/4 X 16 Ga Shaft Extention Steering Cap Spindle Fr Top Blk Fitting Grease Nut Lock Hex w/Ins 5/16-18 Bolt Fin Hex 5/16-18 Unc x 1-1/4 Kit Steering Asm. Svc. Bolt Fin Hex 3/8-16 x 1 Gr. 5 Spacer Axle Bearing Arm Strg. Bolt Rdhd 3/8-16 x 2-1/4 Brace Axle Washer 13/32 x 1-1/4 x 12 Ga. Bolt Hx Nylon 3/8-16 x 3/4 Bracket, Susp. Chassis, Front Fastener, Christmas Tree

NOTE: All component dimensions given in U.S. inches. 1 inch = 25.4 mm.

TRACTOR - - MODEL NUMBER WELT1236A

ENGINE



TRACTOR - - MODEL NUMBER WELT1236A

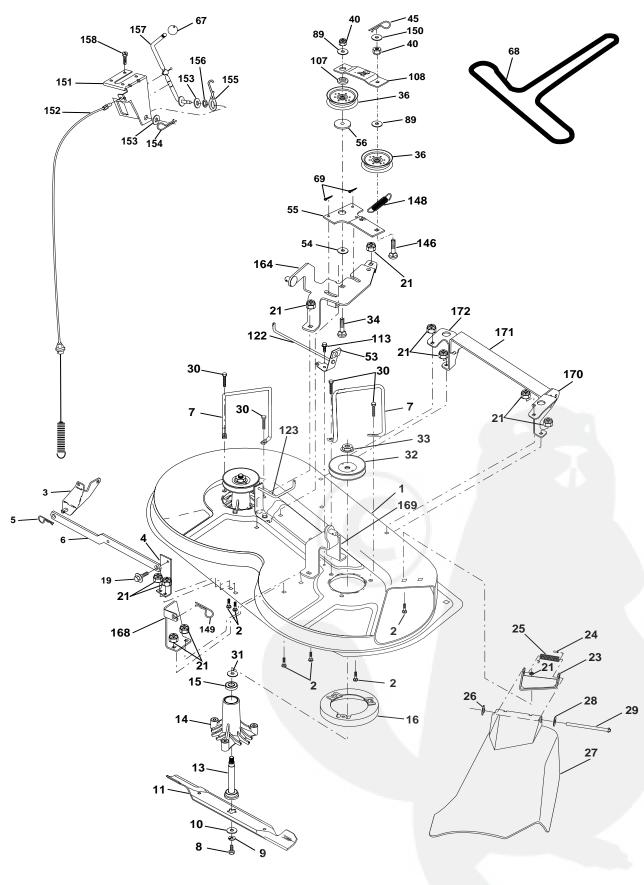
ENGINE

KEY NO.	Part No.	DESCRIPTION
1	170865	Control Th/ch Flag
2 3	17720410	Screw Hex Thd Cut 1/4-20x5/8 T Engine, Briggs Model 289707
0		Order Parts From Engine Manufacturer
4	137348	Muffler LT B&S
13	165291	Gasket Eng
14	148456	Tube Drain Oil Easy
16	11050600	Washer Lock Ext Tooth 3/8
23	169837	Shield Brn/Dbr Guard
29	137180	Kit Spark Arrestor (Flat Scrn)
31	109202X	Tank Fuel Front
32	140527	Cap Asm Fuel W/sym Vented
33	123487X	Clamp Hose Black
37	137040	Line Fuel 20"
38	148315	Plug Drain Oil Easy
44	17670412	Screw Hexwsh Thdrol 1/4-20x3/4
45	17000612	Screw Hxwsh 3/8-16 x 3/4 BD
46	19091416	Washer 9/32 X 7/8 X 16 Ga
62	10040500	Washer Lock Hvy Hicl Spr 5/16
66	127951	Stop Throttle 3000 RPM
72 70	71070512	Screw Hexhd Cap 5/16-18x 3/4
78 81	17060620 73510400	Screw Thdrol 3/8-16x1-1/4 TYTT
01	13310400	Nut Flange 1/4-20 Starter Nut

NOTE: All component dimensions given in U.S. inches. 1 inch = 25.4 mm.

TRACTOR - - MODEL NUMBER WELT1236A

MOWER DECK



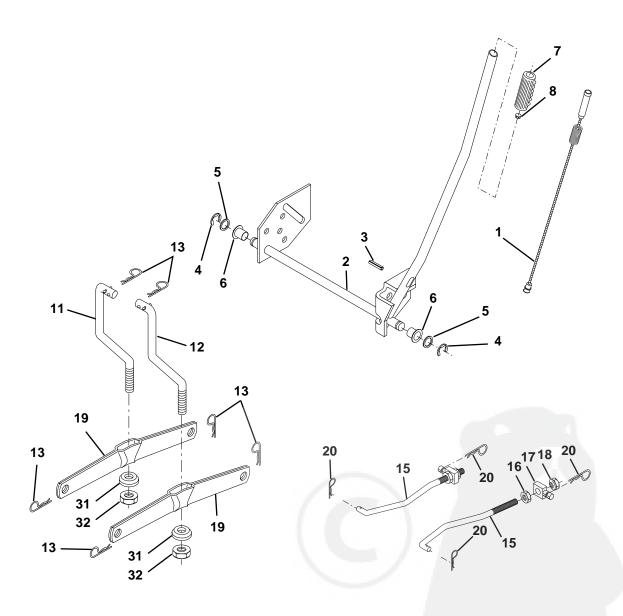
TRACTOR - - MODEL NUMBER WELT1236A

MOWER DECK

1 174595 Mower Deck Assembly 55 133840 Arm, Idler	
2 72140506 Bolt 56 165723 Spacer, Retainer	
3 138017 Bracket Assembly, Sway Bar, Front 67 106932X Knob Round	
4 175654 Bracket Sway Bar 68 174978 V-Belt	
5 4939M Retainer Spring 69 76020312 Pin cotter 3/32 x 3/4 Cad	
6 130832 Arm, Suspension 89 19131612 Washer 13/32 x 1 x 12 Ga.	
7 140608 Keeper Belt Lh 107 133502 Spacer Arm Idler Upr Hdw	
8 850857 Bolt, Hex 3/8-24 x 1.25 Gr. 8 108 133503 Stiffener Arm Idler Upper	
9 10030600 Washer, Lock 113 17490508 Screw Thdrol 5/16-18 x 1/2	
10 140296 Washer, Hardened 122 174505 Rod Brake Mandrel Lh	
11 138496 Blade 123 174504 Rod Brake Mandrel Rh	
13 137645 Shaft Assembly, Mandrel, Vented 146 165891 Bolt Carriage Idler	
(Includes Key Number 12) 148 169022 Spring Return Idler	
14 128774 Housing, Mandrel, Vented 149 165898 Retainer Spring Yellow Zinc	
15 110485X Bearing, Ball, Mandrel 150 19091216 Washer 9/32 x 3/4 x 16 Ga.	
16 174493 Stripper, Mower Deck 151 169670 Bracket Clutch	
19 132827 Bolt, Shoulder 152 176079 Cable Clutch	
21 73680500 Nut Crownlock 5/16-18 UNC 153 169674 Washer Flat 3/8" Type B	
23 136631 Bracket, Deflector 154 169675 Spring Retainer	
24 105304X Cap, Sleeve 155 169671 Spring Retention Lever	
25 123713X Spring, Torsion, Deflector 156 169672 Spacer	
26 110452X Nut, Push 157 169669 Rod Clutch	
27 175029X428 Shield, Deflector 158 17720410 Screw Hex Thd Cut 1/4-20 x 5/8	
28 19111016 Washer 11/32 x 5/8 x 16 Ga. 164 174976 Idler Asm Support & Susp. 36"	
29 121980X Rod, Hinge 168 172377 Bracket Deck Cable 36"	
30 157722 Screw Thdrol Washer Head 169 174977 Bracket Asm Suspension Rh	
31 129963 Washer, Spacer 170 172359 Bracket Suspension Rf	
32 153531 Pulley, Mandrel 171 165237 Brace Support Susp. Frt. CRD/36	j"
33 178342 Nut, Toplock, Flanged 172 172355 Bracket Suspension Lf	
34 72110614 Bolt 130794 Mandrel Assembly (Includes Key	
36 131494 Pulley, Idler, Flat Numbers 8-10, 13-15, 31 and 32)	
40 73680600 Nut Crownlock 3/8-16 UNC 175254 Mower Deck, Complete	
45 4497H Retainer 53 130840 Brake Asm Mower Vented NOTE: All component dimensions given in U.S. inc	hoc
tinch DE Amm	162
54 133943 Washer, Hardened	

TRACTOR - - MODEL NUMBER WELT1236A

LIFT



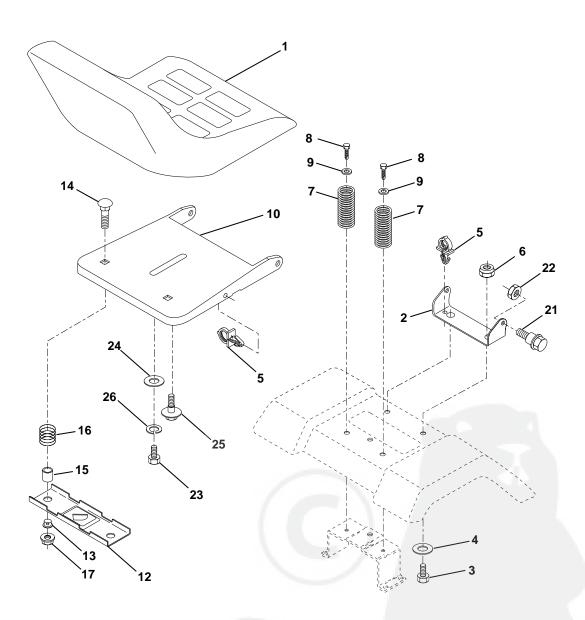
KEY NO.	Part No.	DESCRIPTION
1	159460	Wire Asm Inner/Sprg w/plunger
2	159471	Shaft Asm Lift
3	105767X	Pin Groove
4	12000002	E Ring #5133-62
5	19211621	Washer 21/32 X 1 x 21 Ga
6	120183X	Bearing Nylon
7	109413X	Grip Handle Bicycle Matte Blk
8	124526X	Button Plunger
11	139865	Link Lift LH
12	139866	Link Lift RH

KEY	PART	
NO.	NO.	DESCRIPTION
13	4939M	Retainer Spring
15	173288	Link Front
16	73350800	Nut Jam Hex 1/2-13 Unc
17	130171	Trunnion Blk Zinc
18	73800800	Nut Lock W/wsh 1/2-13 Unc
19	139868	Arm Suspension Rear
20	163552	Retainer Spring
31	169865	Bearing Pvt. Lift
32	73540600	Nut Crownlock 3/8-24

NOTE: All component dimensions given in U.S. inches 1 inch = 25.4 mm

TRACTOR - - MODEL NUMBER WELT1236A

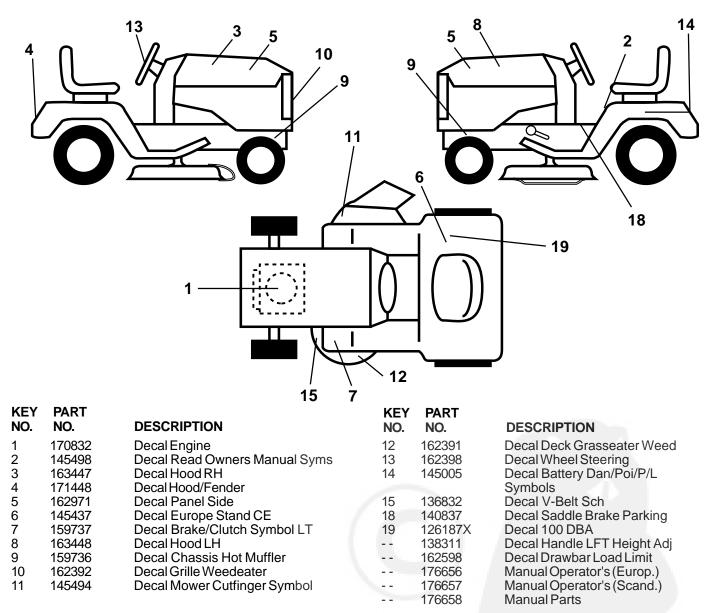
SEAT ASSEMBLY



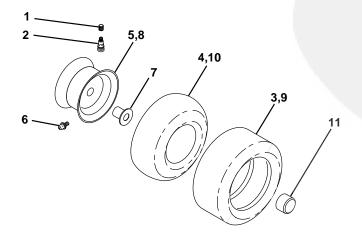
KEY	PART		KEY	PART	
NO.	NO.	DESCRIPTION	NO.	NO.	DESCRIPTION
1	127427X	Seat	14	72050412	Bolt Rdhd Sht Nk 1/4-20 x 1-1/2
2	140551	Bracket Pivot Seat	15	134300	Spacer Split
3	71110616	Bolt Hex 3/8 - 16 x 1 Blk	16	121250X	Spring Cprsn
4	19131610	Washer 13/32 x 1"	17	123976X	Nut Lock 1/4 Lge Flg Gr 5 Zinc
5	145006	Clip Push-In	21	171852	Bolt Shoulder 5/16-18 UNC-2A BD
6	73800600	Locknut, Hex W/Ins 3/8 - 16 Unc	22	73800500	Locknut, Crown 5/16-18 UNC
7	124181X	Spring Seat Cprsn 2 250 Blk Zi	23	71110814	Bolt Hex Black
8	17000616	Screw Thdrol 3/8-16 x .5	24	19171912	Washer 17/32 x 1-3/16 x 12 Ga
9	19131614	Washer 13/32 x 1 x 14 Ga	25	127018X	Bolt Shoulder 5/16-18 x 62
10	174894	Pan Seat	26	10040800	Washer Lock Hvy Hlcl Spr 1/2
12 13	121246X 121248X	Bracket Mounting Switch Bushing Snap Blk Nyl 50 Id	NOTE	All components 1 inch = 25	ent dimensions given in U.S. inches 4 mm

TRACTOR - - MODEL NUMBER WELT1236A

DECALS



WHEELS & TIRES



KEY NO.	Part No.		DESCRIPTION
1 2 3 4 5 6 7 8 9 10 11	59192 65139 106222> 59904 106732> 278H 9040H 106108> 124635> 7152J 104757>	<427 <427 <	Cap Valve Tire Stem Valve Tire F Ts 15 X 6 0 - 6 Service Tube Front (Service Item Only) Rim Asm 6" (front White Service) Fitting Grease (Front Wheel Only) Bearing Flange (Front Wheel Only) Rim Asm 8" (rear White Service) Tire R Ts 18 x 8.5-8 C Service Tube Rear (Service Item Only) Cap Axle Blk 1 50 X 1 00
	144334	anona	Sealant, Tire (10 oz. Tube)

NOTE: All component dimensions given in U.S. inches 1 inch = 25.4 mm.

DADT



LIMITED WARRANTIES

FOR

NEW PEERLESS GEAR POWER TRAIN COMPONENTS

A. Products Warranted

Peerless Gear and Machine Division of Tecumseh Products Company ("Tecumseh"), subject to the limitations contained below, will, at its option, repair or replace, without charge for parts or labor only, any part of a new Power Train Component (which as used herein means and includes the transaxle, gear box, transmission, differential and right angle drives, and any part of the Power Train Component), EXCEPT any new Power Train Component incorporated in equipment used for commercial or rental purposes, which is found upon examination by any Tecumseh Authorized Service Outlet or by Tecumseh's factory in Grafton, Wisconsin, to be DEFECTIVE IN MATERIAL AND/OR WORKMANSHIP if received by Tecumseh or a Tecumseh Authorized Service Outlet for such examination within TWO YEARS from the date of sale to the original consumer purchaser of Peerless Series 820, 900, 910, 915, 920, 930 transaxles and Series 1100 angle drive and ONE YEAR for all other Peerless products. New Power Train Components incorporated in equipment used for commercial in the same manner and to the same extent EXCEPT such Power Train Components are warranted for NINETY (90) DAYS ONLY, and must be received by Tecumseh or by a Tecumseh Authorized Service Outlet for such examination within 90 days from the date of sale to the original purchaser. New Power Train Components Incorporated in equipment used for rental purposes are warranted in the same manner and to the same manner and to the same extent EXCEPT such Power Train Components Incorporated in equipment used for rental purposes are warranted in the same manner and to the same manner and to the same extent EXCEPT such Power Train Components Incorporated in equipment used for rental purposes are warranted in the same manner and to the same extent EXCEPT such Power Train Components Incorporated in equipment used for rental purposes are warranted in the same manner and to the same extent EXCEPT such Power Train Components Incorporated in equipment used for rental purposes are warranted in the same manner an

B. Products And Items Not Warranted

- 1. Alterations or Modifications of Power Train Components.
- 2. Accidents, Normal Maintenance, Failure to follow the Original Equipment Manufacturer's Manual.

This warranty covers only parts of new Power Train Components which are found upon examination to be defective in material or workmanship as delivered to the original purchaser. This warranty does not cover defects caused by depreciation or damage caused by normal wear, accidents, improper maintenance, improper use or abuse of the product, failure to follow the instructions contained in an Instruction Manual for the operation of the Power Train Component and parts. The cost of normal maintenance and replacement of service items which are not defective shall be paid for by the original purchaser.

C. Securing Warranty Service

Warranty service can be arranged for by contacting either a Tecumseh Authorized Service Outlet (any Tecumseh Registered Service Dealer, Tecumseh Authorized Service Distributor, or Tecumseh Central Warehouse Distributor) or by contacting Tecumseh, c/o Service Manager, Engine and Transmission Group Service Division, 900 North Street, Grafton, Wisconsin 53024. Warranty service can only be performed by a Tecumseh Authorized Service Outlet or by Tecumseh at its factory in Grafton, Wisconsin. At the time of requesting warranty service, evidence must be presented of the date of sale to the original purchaser. The purchaser shall pay any charges for making service calls and/or for transporting the product to and from the place where the inspection and/or warranty work is performed. The purchaser shall be responsible for any damage or loss incurred in connection with the transportation of Power Train Components and/or part(s) of the Power Train Components submitted for inspection and/or warranty work.

D. Limitation of Damages and Implied Warranties

The foregoing EXPRESSED WARRANTY IS IN LIEU OF ALL OTHER EXPRESS WARRANTIES. Neither Tecumseh nor any of its affiliates makes any warranties, representations or promises, written or oral, as to the quality of the Power Train Component or any of its parts, other than as set forth herein.

ANY IMPLIED WARRANTY OF MERCHANTABILITY OR FITNESS FOR A PARTICULAR PURPOSE, TO THE EXTENT THAT EITHER MAY APPLY TO ANY PART(S) OF POWER TRAIN COMPONENTS, SHALL BE LIMITED IN DURATION TO THE PERIODS OF THE EXPRESSED WARRANTIES DEFINED IN PARAGRAPH A HEREOF. IN NO EVENT WILL TECUMSEH BE LIABLE FOR ANY INCIDENTAL, CONSEQUENTIAL OR SPECIAL DAMAGES AND/OR EXPENSES. Some states do not allow limitations on how long an implied warranty lasts or the exclusion or limitation of incidental or consequential damages, so the above limitation(s) or exclusion(s) may not apply to you. This warranty gives you specific legal rights and you may also have other legal rights which vary from state to state.

E. No Dealer Warranty

Tecumseh neither assumes nor authorizes any other person, natural or corporate, to assume for Tecumseh any other obligations or liabilities in connection with or with respect to any part(s) of a Power Train Component. The seller or dealer of part(s) of a Power Train Component has no authority, whatsoever, to make any representations or promises on behalf of Tecumseh or to modify the terms or limitations of Tecumseh's warranty in any way.

LIMITED WARRANTY

The Manufacturer warrants to the original consumer purchaser that this product as manufactured is free from defects in materials and workmanship. For a period of one (1) year from date of purchase by the original consumer purchaser, we will repair or replace, at our option, without charge for parts or labor incurred in replacing parts, any part which we find to be defective due to materials or workmanship. This Warranty is subject to the following limitations and exclusions.

- 1. This warranty does not apply to the engine. Please contact your nearest dealer where they will send the machine to the engine manufacturer.
- 2. Transportation charges for the movement of any power equipment unit or attachment are the responsibility of the purchaser. Transportation charges for any parts submitted for replacement under this warranty must be paid by the purchaser unless such return is requested by your dealer.
- 3. Battery Warranty: On products equipped with a Battery, we will replace, without charge to you, any battery which we find to be defective in manufacture, during the first ninety (90) days of ownership. After ninety (90) days, we will exchange the Battery, charging you 1/12 of the price of a new Battery for each full month from the date of the original sale. Battery must be maintained in accordance with the instructions furnished.
- 4. The Warranty period for any products used for rental or commercial purposes is limited to 90 days from the date of original purchase.
- 5. This Warranty applies only to products which have been properly assembled, adjusted, operated, and maintained in accordance with the instructions furnished. This Warranty does not apply to any product which has been subjected to alteration, misuse, abuse, improper assembly or installation, delivery damage, or to normal wear of the product.
- 6. Exclusions: Excluded from this Warranty are belts, blades, blade adapters, normal wear, normal adjustments, standard hardware and normal maintenance.
- 7. In case of any problem within the boundaries of this warranty, contact the nearest department store, indicate the model number, serial number and the date of purchase of your machine. This warranty does not apply to accidental damages. All implicit warranties are limited to the same time frames. Or contact:

E.M. Services 54 Rue Lambrechts 92400 Courbevoie France Telephone: (1) 46678078 Fax: (1) 46678095

THIS WARRANTY DOES NOT APPLY TO INCIDENTAL OR CONSEQUENTIAL DAMAGES. ANY IMPLIED WARRANTIES ARE LIMITED TO THE SAME TIME PERIODS STATED HEREIN.

