

# REPAIR PARTS MANUAL MODEL NO. RZLT125H36A LAWN TRACTOR



#### **HOW TO USE THIS MANUAL**

This manual is designed to provide the customer with a means to identify the parts on his/her tractor when ordering repair parts. The illustrations may or may not represent the actual assemblies; therefore, it is not recommended to use this manual as a guide to assemble or disassemble the tractor. Some hardware and parts are drawn larger in order to more readily identify them.

Each tractor has its own model number.

The model number for your tractor can be found on the fender under the seat.

When ordering parts, always give the following information:

- Product "Lawn Tractor"
- Model Number "RZLT125H36A"
- Part Number
- Part Description

#### TABLE OF CONTENTS

SCHEMATIC	3
ELECTRICAL	4-5
CHASSIS	
DRIVE	
STEERING WHEEL	10-11
ENGINE	12-13
MOWER DECK	14-15
MOWER LIFT LEVER	16
SEAT	17
DECALS	18
WARRANTY	19-20

#### TRACTOR - - MODEL NUMBER RZLT125H36A

#### **SCHEMATIC**

RUN

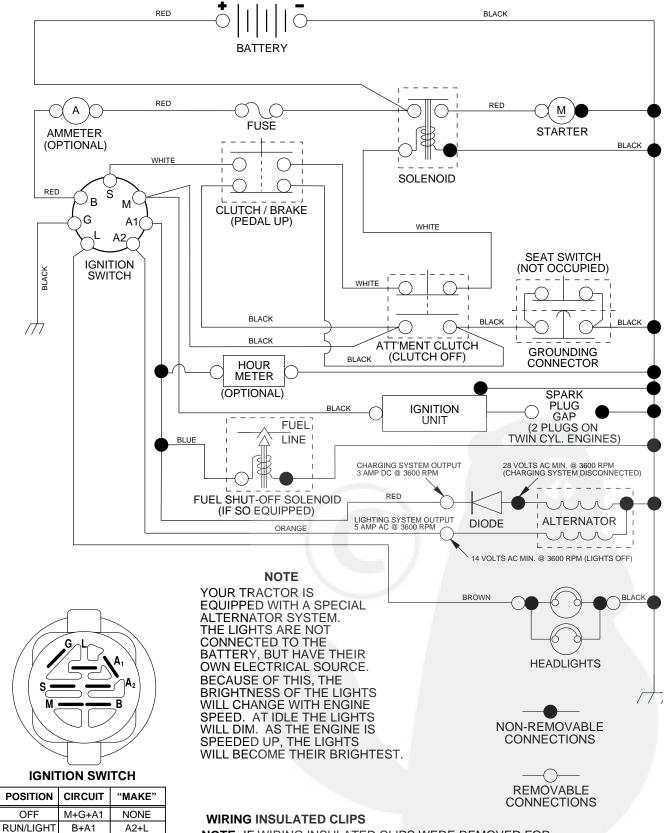
**START** 

NONE

NONE

B+A1

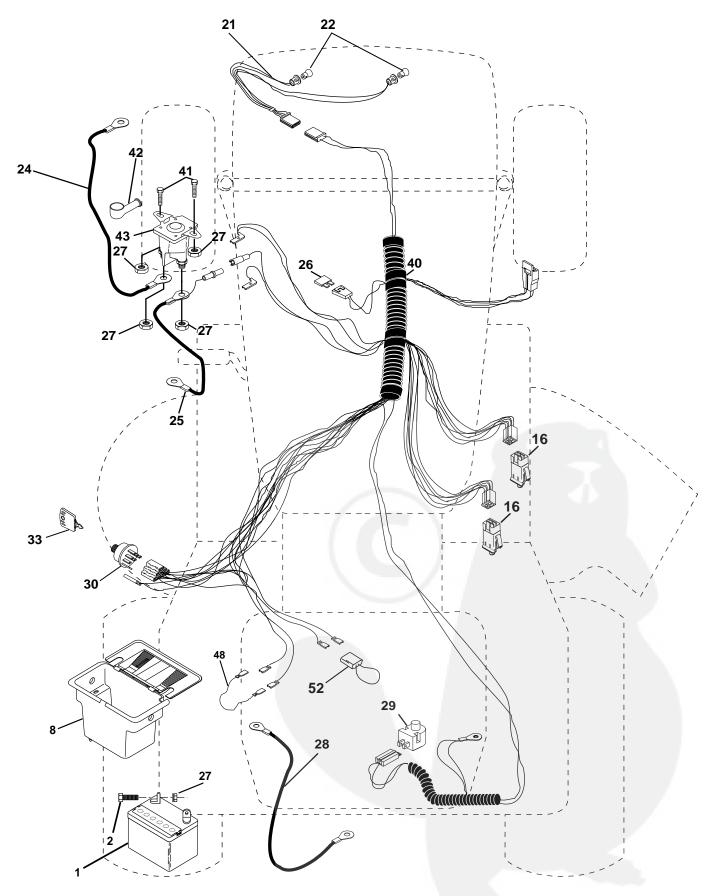
B + S + A1



**NOTE:** IF WIRING INSULATED CLIPS WERE REMOVED FOR SERVICING OF UNIT, THEY SHOULD BE REPLACED TO PROPERLY SECURE YOUR WIRING.

#### TRACTOR - - MODEL NUMBER RZLT125H36A

#### **ELECTRICAL**



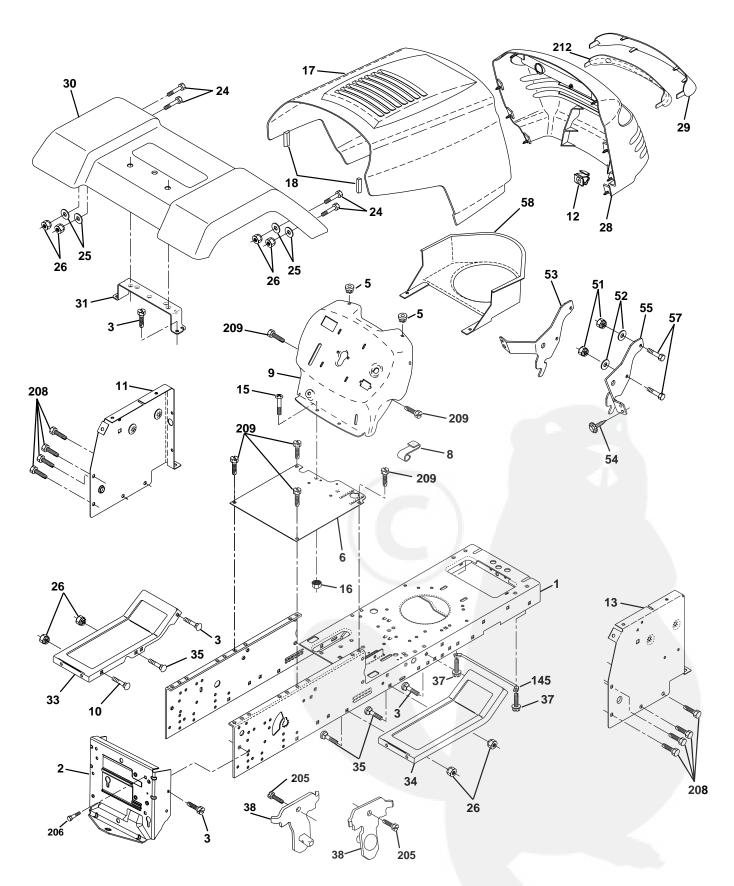
#### TRACTOR - - MODEL NUMBER RZLT125H36A

#### **ELECTRICAL**

KEY No.	PART NO.	DESCRIPTION
1 2 8 16 21 22 24 25 26 27 28 29 30 33 40 41 42 43 48 52	144925 74760412 156417 153664 166181 4152J 4799J 146147 175158 73510400 4207J 121305X 175566 140401 170217 71110408 131563 175141 140844 141940	Battery 12 Volt 25 AMP Bolt Hex Hd 1/4-20unc X 3/4 Case Battery Switch Interlock Push-In Harness Asm Light W/4152j Bulb Light #1156 Cable Battery 6 Ga 11" red Cable Battery 6 Ga 44" red Fuse Nut Keps Hex 1/4-20 Cable Ground 6 Ga 12" black Switch Plunger Nc Gray Switch Ign Key Ign Harness Ignition Bolt Blk Fin Hex 1/4 - 20 x 1/2 Cover Terminal Red Solenoid Adapter Ammeter Protection Wire Loop

**NOTE:** All component dimensions give in U.S. inches 1 inch = 25.4 mm.

### TRACTOR - - MODEL NUMBER RZLT125H36A CHASSIS AND ENCLOSURES



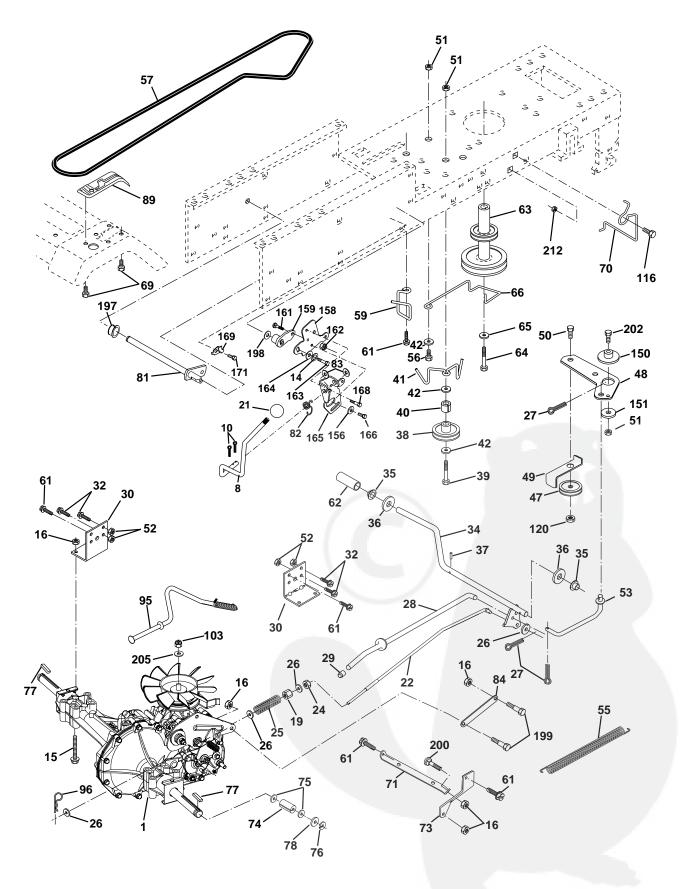
## TRACTOR - - MODEL NUMBER RZLT125H36A CHASSIS AND ENCLOSURES

KEY NO.	PART NO.	DESCRIPTION
1 2 3 5 6 8 9 10 11 12 13 15 16 17 18 24 25 28 29 30	169831 176554 17060612 155272 155923 155138 168347X011 72140608 155927 145660 172107X010 74180512 73510500 159639X505 126938X 74780616 19131312 73800600 140434 140273X599 169467X505	Chassis Drawbar 12 Ga. Screw 3/8-16x3/4 Bumper Hood/Dash Saddle LT Fender Shift Clip Retainer Slide-On Dash Private Label Bolt Carriage 3/8-16 x 1 Panel Pnt Dash Lh Clip Tinnerman Grille P/L Panel Dash Rh Screw, Mach Trhd 5/16-18 UNC x 3/4 Nut Keps 5/16-18 UNC Hood Paint Steel Private Label Bumper Hood Bolt Fin Hex 3/8-16 unc X 1 Gr. 5 Washer 13/32 X 13/16 X 12 Ga Nut Lock Hex W/Ins 3/8-16 Unc Grille/Lens Asm. Lens Grille Private Label Fender Pnt
31 33	136619 145244X505	Bracket Fender Footrest Pnt Lh
33 34 35 37 38 51 52 53 54 55 57 58 145 205 206 208 209 212	145244X505 145243X505 72110606 17490508 175710 73800400 19091416 144697 161464 144696 74780412 150127 156524 17490608 170165 17670608 17000612 156229 5479J	Footrest Pnt Lh Footrest Pnt Rh Bolt Rdhd Sht Sqnk 3/8-16 X3/4 Screw Thdrol 5/16-18 x 1/2 Tyt Bracket, Asm. Pivot, Mower Rear Nut Lock Hex W/Ins 1/4-20 Washer 9/32 x 7/8 x 16 Ga. Bracket, Grille, LH Screw Hex Wshd 8-18 x 7/8 Bracket, Grille, RH Bolt Hex 1/4-20 x 3/4 Air Duct P/L Rod Pivot Chassis/Hood Screw Thdrol 3/8-16 x 1/2 Bolt, Shoulder 5/16-18 Screw 3/8-16 x 1/2 B.D. Screw Hxwsh 3/8-16 x 3/4 Insert Lens Plug Button

**NOTE:** All component dimensions given in U.S. inches 1 inch = 25.4 mm

#### TRACTOR - - MODEL NUMBER RZLT125H36A

#### **DRIVE**

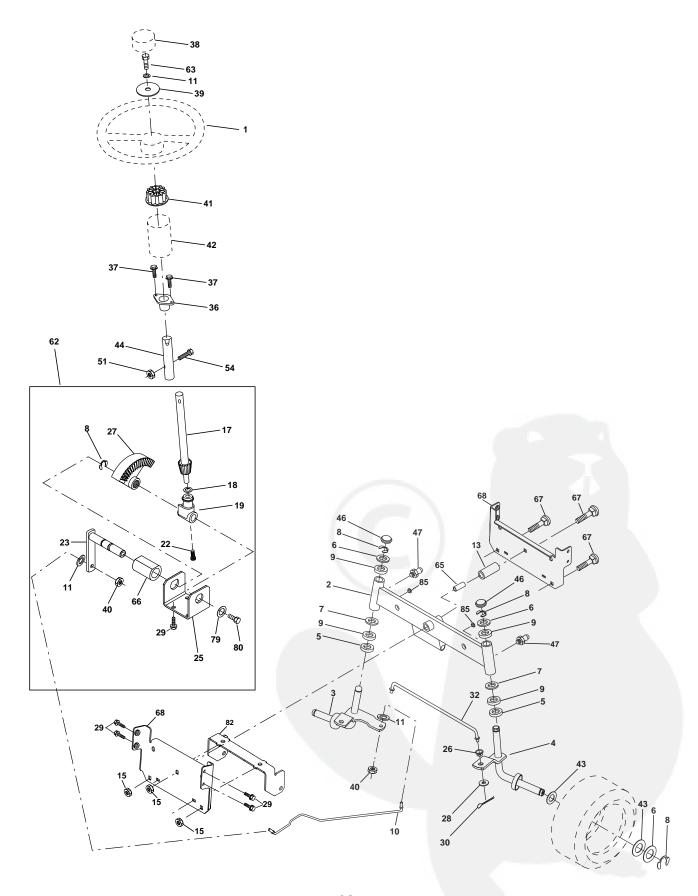


#### TRACTOR - - MODEL NUMBER RZLT125H36A

#### DRIVE

KEY		DESCRIPTION	KEY	PART	DECORIDERON
NO.	NO.	DESCRIPTION	NO.	NO.	DESCRIPTION
1		Transaxle, Hydro Gear	65	10040700	Washer
		Model 322-0510	66	154778	Keeper, Belt Engine Hydro
		(Order parts from the transaxle	69	142432	Screw Hex Wsh Hi-Lo 1/4-1/2 Unc
		manufacturer)	70	134683	Guide, Belt, Mower Drive RH
8	165619	Rod, Shift	71	169183	Strap, Torque, Lh
10	76020416	Pin, Cotter 1/8 x 1	73	169182	Strap, Torque, Rh
14	10040400	Washer Lock 1/4	74	137057	Spacer, Axle
15	74490544	Bolt Hex Flghd 5/16-18 Gr. 5	75	121749X	Washer 25/32 x 1-1/4 x 16 Ga.
16	73800500	Nut, Lock Hex w/Ins 5/16-18 UNC	76	12000001	Ring, E
19	73800600	Nut, Lock Hex w/Wsh 3/8-16 UNC	77	123583X	Key, Square
21	106933X	Knob Rd. 1/2-13 Plstc. Thds. Blk.	78	121748X	Washer 25/32 x 1-5/8 x 16 Ga.
22	169498	Rod, Brake	81	165596	Shaft Asm Cross
24	73350600	Nut	82	123782X	Spring, Torsion
25	106888X	Spring, Rod, Brake	83	19171216	Washer 17/32 x 3/4 x 16 Ga.
26	19131316	Washer 13/32 x 13/16 x 16 Ga.	84	169843	Link Transaxle
27	76020412	Pin, Cotter 1/8 x 3/4	89	169373X428	Console, Shift
28	145204	Rod, Parking Brake	95	170201	Control Asm Bypass Hydro
29	71673	Cap, Parking Brake	96	4497H	Spring, Retainer 1"
30	174973	Bracket, Transmission	120	74760624	Bolt Hex 3/8-16
32	74760512	Bolt Hex 5/16-18 UNC x 3/4	103	73940800	Nut, Hex Jam Toplock 1/2-20 UNF
34	155071	Shaft, Foot Pedal	116	72140608	Bolt Rdhd Sq Neck 3/8-16 x 1
35	120183X	Bearing, Nylon	150	165850	Bushing Bellcrank Grd Drive
36	19211616	Washer	151	19133210	Washer 13/32 x 2 x 10
37	1572H	Pin, Roll	156	166002	Washer 5/16 x 1.0 x 1.25
38	131494	Pulley, Idler, Flat	158	165589	Bracket Shift Mount
39	74760644	Bolt	159	165494	Hub Tapered Flange Shift
40	4470J	Spacer, Split	161	72140406	Bolt Rdhd Sqnk 1/4-20 x 3/4 Gr. 5
41	165838	Keeper, Belt, Idler	162	73680400	Nut Crownlock 1/4-20 Unc
42	19131312	Washer 13/32 x 13/16 x 12 Ga.	163	74780416	Bolt Hex Fin 1/4-20 x 1
47	127783	Pulley, Idler, V-Belt	164	19091010	Washer 5/8 x .281 x 10 Ga.
48	154407	Bellcrank Clutch Grnd Drustl	165	165623	Bracket Pivot Lever
49	123205X	Retainer, Belt	166	166880	Screw 5/16 x 1.0 x .125
50	74760624	Bolt	168	165492	Bolt Shoulder 5/16-18 x .561
51	73680600	Nut	169	165581	Plate Fastener Cross Shaft
52	73680500 105710X	Nut Crownlock 5/16-28	171 197	17490608 169613	Screw Thdrol 3/8-16 x 1/2
53 55	105710X 105709X	Link, Clutch	197	169593	Nyliner Snap-in 5/8" ID Washer Nyl 7/8ID x .105"HYD
	74760620	Spring, Return, Clutch	190	169612	Bolt Shoulder 5/16-18 Unc
56 57		Bolt, Hex 3/8-16 UNC x 1-1/4			
57 59	140294 169691	V-Belt, Drive	200 202	72140508 72110612	Bolt Rdhd Sqnk 5/16-18 Unc x 1 Bolt Car SH 3/8-16 x 1-1/2 Gr 5
61	17060612	Keeper, Belt, Center Screw, 3/8-16 x 3/4	202	19171616	Washer 17/32 x 1 x 16 Ga
62	8883R		212	145212	
62 63	140186	Cover, Pedal Pulley, Engine	212	140212	Nut Hexflange Lock
64	71170764	Bolt Hex 7/16 x 4 Gr. 5	NOTE	- All compone	nt dimensions given in U.S. inches
04	71170704	DOILTIEX 1/10 X 4 GI. 3	NOTE	1 inch = 25.	
				1 111011 – 23.	7 111111

# TRACTOR - - MODEL NUMBER RZLT125H36A STEERING ASSEMBLY



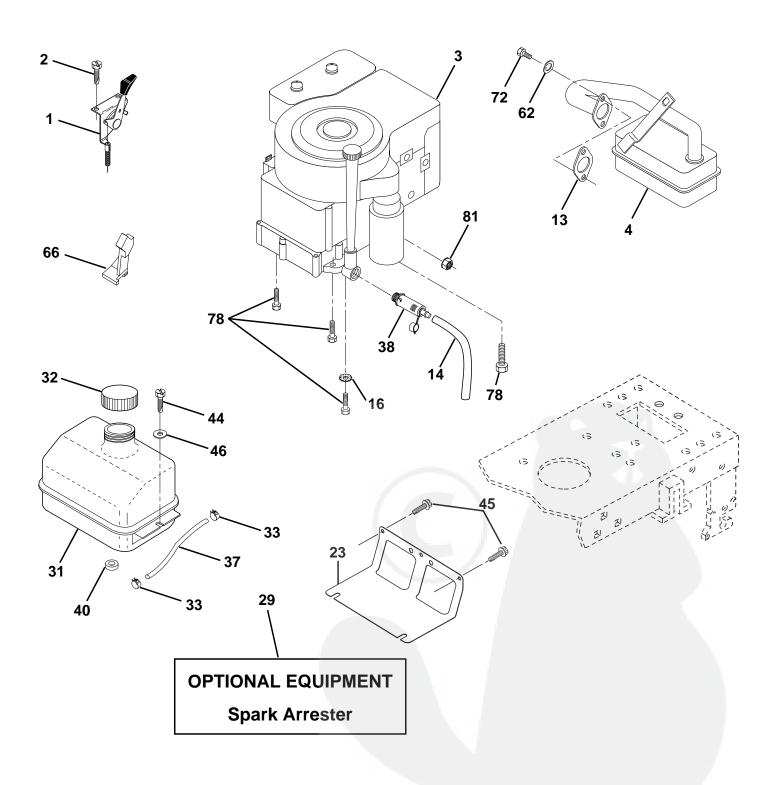
## TRACTOR - - MODEL NUMBER RZLT125H36A STEERING ASSEMBLY

KEY NO.	PART NO.	DESCRIPTION
1 2 3 4 5 6 7 8 9 10 11 13 15 17 18 19 22 32 52 26 27 28 29 30 32 33 40 41 42 43 43 44 43 44 44 44 44 44 44 44 44 44	140044X428 154427 169840 169839 6266H 121748X 19272016 12000029 3366R 169832 10040600 136518 145212 156546 57079 160395 165857 165851 154406 126847X 136874 19131416 17060612 76020412 130465 155099 152927 140045X428 19133812 7810H 100711L 145054X428 121749X	Wheel Steering Blk Axle Asm Fr LT W/gzks 38/42 Spindle Asm LH Spindle Asm RH Bearing Race Thrust Harden Washer 25/32 X 1-5/8 X 16 Ga Washer 27/32 X 1-1/4 X 16 Ga Ring Klip #t5304-75 Bearing Col Strg Blk Link Drag Washer Lock Hvy Hlcl Spr 3/8 Bearing Axle Nut Lock Flange Shaft Asm Strg Private Label Washer Thrust .515 x .750 x .033 Support Shaft Steering Screw Hex Shaft Asm Pitman Bracket Steering Bushing Link Drag Blk LR Gear Sector Washer 13/32 X 7/8 X 16 Ga Screw 3/8-16x3/4 Pin Cotter 1/8 X 3/4 Cad Rod Tie Wire Form 19 75 Mech Bushing Strg ScrewTT #10-32 X 5 X 3/8 Flange Cap Strg Wh AYP P/L Washer 13/32 X 2-3/8 X 12 Ga Nut Lock Center 3/8-24unf Adaptor Wheel Strg 758/753 ID Boot Steering Washer 25/32 X 1 1/4 X 16 Ga
44 46 47	153720 121232X 6855M	Shaft Extention Steering Cap Spindle Fr Top Blk Fitting Grease
51 54	73800500 74780520	Nut Lock Hex w/Ins 5/16-18 Bolt Fin Hex 5/16-18 Unc x 1-1/4
62 63 65 66 67 68 79 80 82 85	167902 74780616 160367 154404 72140618 169827 19132012 74950612 169835 133835	Kit Steering Asm Ser Bolt Fin Hex 3/8-16 x 1 Gr. 5 Spacer Axle Bearing Arm Pitman Bolt Rdhd 3/8-16 x 2-1/4 Brace Axle Washer 13/32 x 1-1/4 x 12 Bolt Hex Nylon 3/8-16 x 3/4 Bracket, Susp. Chassis, Front Fastener, Christmas Tree

**NOTE:** All component dimensions given in U.S. inches. 1 inch = 25.4 mm.

#### TRACTOR - - MODEL NUMBER RZLT125H36A

#### **ENGINE**



#### TRACTOR - - MODEL NUMBER RZLT125H36A

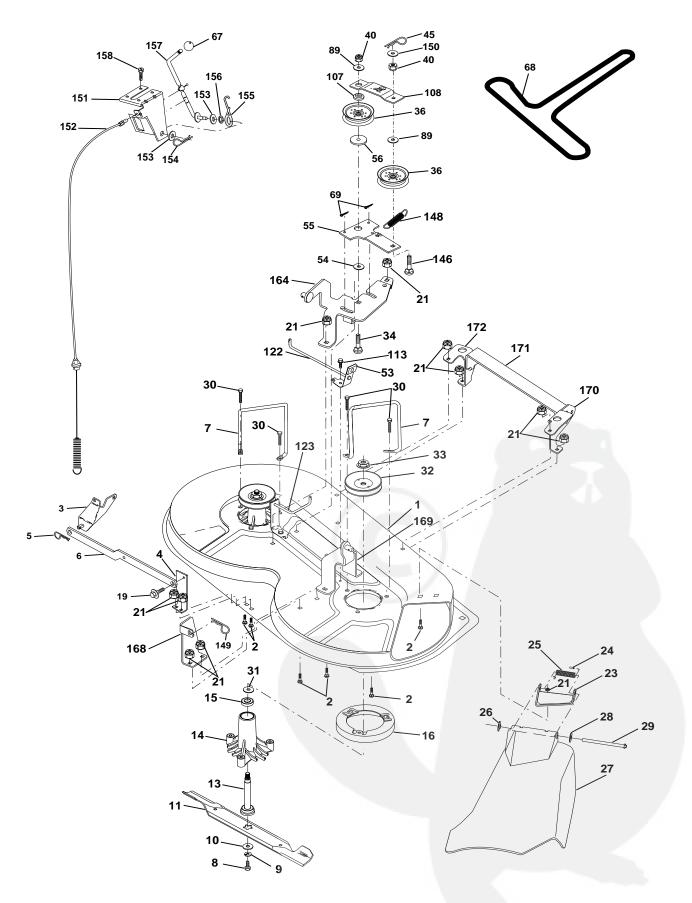
#### **ENGINE**

KEY NO.	PART No.	DESCRIPTION
1	170865	Control Th/ch Flag
2	17720410	Screw Hex Thd Cut 1/4-20x5/8 T Engine, Briggs Model 289707
Ü		Order Parts From Engine Manufacturer
4	137348	Muffler LT B&S 14HP IC OHV
13	165291	Gasket Eng
14	148456	Tube Drain Oil Easy
16	11050600	Washer Lock Ext Tooth 3/8
23	169837	Shield Brn/Dbr Guard
29	137180	Kit Spark Arrestor (Flat Scrn)
31	109202X	Tank Fuel Front
32	140527	Cap Asm Fuel W/sym Vented
33	123487X	Clamp Hose Black
37	137040	Line Fuel 20"
38	148315	Plug Drain Oil Easy
40	124028X	Bushing Snap Nyl Blk Fuel Line
44 45	17670412	Screw Hexwish Thdrol 1/4-20x3/4
45 46	17000612 19091416	Screw Hxwsh 3/8-16 x 3/4 BD Washer 9/32 X 7/8 X 16 Ga
<del>40</del> 62	10040500	Washer Lock Hvy Hlcl Spr 5/16
66	127951	Stop Throttle 3000 RPM
72	71070512	Screw Hexhd Cap 5/16-18x 3/4
72 78	17060620	Screw Thexnid Cap 3/10-16x 3/4 Screw Thdrol 3/8-16x1-1/4 TYTT
81	73510400	Nut Flange 1/4-20 Starter Nut
٥.	. 55 15 155	rati ango i/ i zo otartoi i tat

**NOTE:** All component dimensions given in U.S. inches. 1 inch = 25.4 mm.

#### TRACTOR - - MODEL NUMBER RZLT125H36A

#### **MOWER DECK**



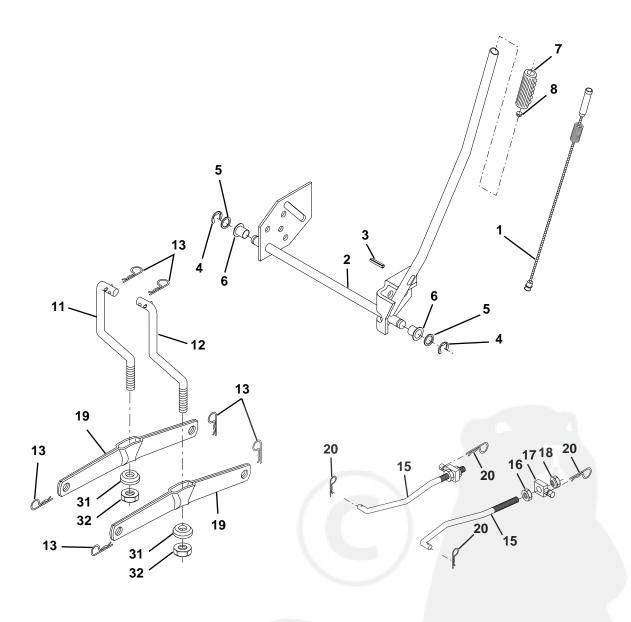
#### TRACTOR - - MODEL NUMBER RZLT125H36A

#### **MOWER DECK**

KEY NO.	PART NO.	DESCRIPTION	KEY NO.	PART NO.	DESCRIPTION
1	174595	Mower Deck Assembly	55	133840	Arm, Idler
2	72140506	Bolt	56	165723	Spacer, Retainer
3	138017	Bracket Assembly, Sway Bar, Front	67	106932X	Knob Round
4	175654	Bracket Sway Bar	68	174978	V-Belt
5	4939M	Retainer Spring	69	76020312	Pin cotter 3/32 x 3/4 Cad
6	130832	Arm, Suspension	89	19131612	Washer 13/32 x 1 x 12 Ga.
7	140608	Keeper Belt Lh	107	133502	Spacer Arm Idler Upr Hdw
8	850857	Bolt, Hex 3/8-24 x 1.25 Gr. 8	108	133503	Stiffener Arm Idler Upper
9	10030600	Washer, Lock	113	17490508	Screw Thdrol 5/16-18 x 1/2
10	140296	Washer, Hardened	122	174505	Rod Brake Mandrel Lh
11	138496	Blade	123	174504	Rod Brake Mandrel Rh
13	137645	Shaft Assembly, Mandrel, Vented	146	165891	Bolt Carriage Idler
14	128774	Housing, Mandrel, Vented	148	169022	Spring Return Idler
15	110485X	Bearing, Ball, Mandrel	149	165898	Retainer Spring Yellow Zinc
16	174493	Stripper, Vented Mower Deck	150	19091216	Washer 9/32 x 3/4 x 16 Ga.
19	132827	Bolt, Shoulder	151	169670	Bracket Clutch
21	73680500	Nut Crownlock 5/16-18 UNC	152	176079	Cable Clutch
23	136631	Bracket, Deflector	153	169674	Washer Flat 3/8" Type B
24	105304X	Cap, Sleeve	154	169675	Spring Retainer
25	123713X	Spring, Torsion, Deflector	155	169671	Spring Retention Lever
26	110452X	Nut, Push	156	169672	Spacer
27	175029X428		157	169669	Rod Clutch
28	19111016	Washer 11/32 x 5/8 x 16 Ga.	158	17720410	Screw Hex Thd Cut 1/4-20 x 5/8
29	121980X	Rod, Hinge	164	174976	Idler Asm Support & Susp. 36"
30	157722	Screw Thdrol Washer Head	168	172377	Bracket Deck Cable 36"
31	129963	Washer, Spacer	169	174977	Bracket Asm Suspension Rh
32	153531	Pulley, Mandrel	170	172359	Bracket Suspension Rf
33	137266	Nut, Toplock, Flanged	171	165237	Brace Support Susp. Frt. CRD/36"
34	72110614	Bolt	172	172355	Bracket Suspension Lf
36	131494	Pulley, Idler, Flat		130794	Mandrel Assembly (Includes Key
40	73680600	Nut Crownlock 3/8-16 UNC			Numbers 8-10, 13-15, 31 and 32)
45	4497H	Retainer		175254	Mower Deck, Complete
53	130840	Brake Asm Mower Vented			
54	133943	Washer, Hardened	NOTE	: All compo	nent dimensions given in U.S. inches
		\		1 inch = 2	5.4 mm

#### TRACTOR - - MODEL NUMBER RZLT125H36A

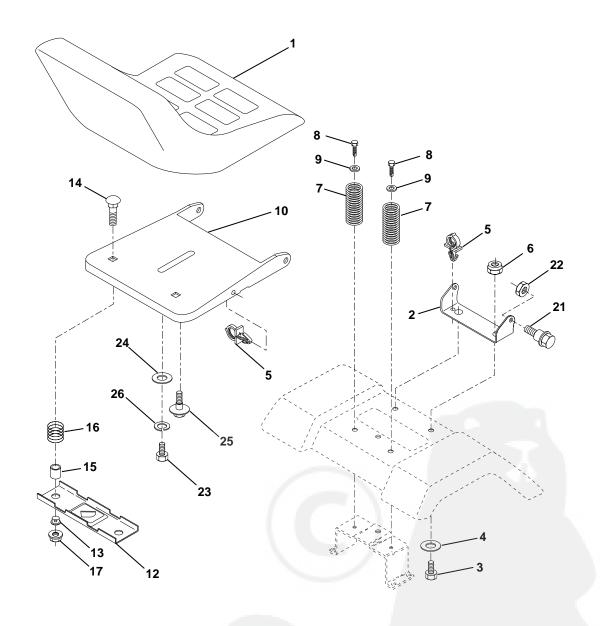
#### LIFT



KEY NO.	PART NO.	DESCRIPTION	KEY NO.	PART NO.	DESCRIPTION
1 2 3 4 5 6 7	159460 159471 105767X 12000002 19211621 120183X 109413X	Wire Asm Inner/Sprg w/plunger Shaft Asm Lift Pin Groove E Ring #5133-62 Washer 21/32 X 1 x 21 Ga Bearing Nylon Grip Handle Bicycle Matte Blk	13 15 16 17 18 19 20	4939M 173288 73350800 130171 73800800 139868 163552	Retainer Spring Link Front Nut Jam Hex 1/2-13 Unc Trunnion Blk Zinc Nut Lock W/wsh 1/2-13 Unc Arm Suspension Rear Retainer Spring
8 11 12	124526X 139865 139866	Button Plunger Link Lift LH Link Lift RH	31 32 <b>NOT</b> I	169865 73540600 E: All compon 1 inch = 25	Bearing Pvt. Lift Nut Crownlock 3/8-24 tent dimensions given in U.S. inches 3.4 mm

#### TRACTOR - - MODEL NUMBER RZLT125H36A

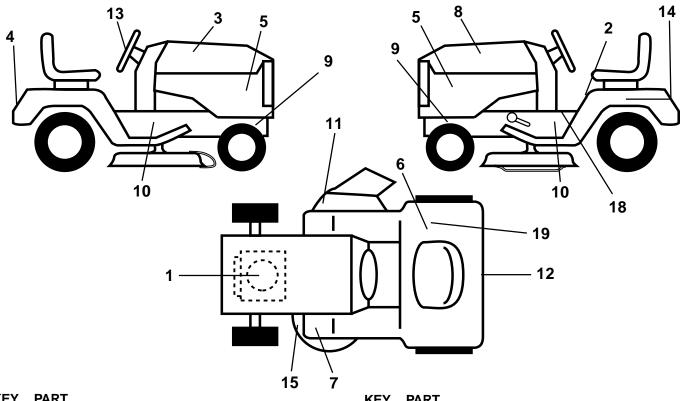
#### **SEAT ASSEMBLY**



KEY NO.	PART NO.	DESCRIPTION	KEY NO.	PART NO.	DESCRIPTION
1	127426X	Seat	14	72050412	Bolt Rdhd Sht Nk 1/4-20 x 1-1/2
2	140551	Bracket Pivot Seat	15	134300	Spacer Split
3	71110616	Bolt Hex 3/8 - 16 x 1 Blk	16	121250X	Spring Cprsn
4	19131610	Washer 13/32 x 1"	17	123976X	Nut Lock 1/4 Lge Flg Gr 5 Zinc
5	145006	Clip Push-In	21	171852	Bolt Shoulder 5/16-18 UNC-2A BD
6	73800600	Locknut, Hex W/Ins 3/8 - 16 Unc	22	73800500	Locknut, Crown 5/16-18 UNC
7	124181X	Spring Seat Cprsn 2 250 Blk Zi	23	71110814	Bolt Hex Black
8	17000616	Screw Thdrol 3/8-16 x .5	24	19171912	Washer 17/32 x 1-3/16 x 12 Ga
9	19131614	Washer 13/32 x 1 x 14 Ga	25	127018X	Bolt Shoulder 5/16-18 x 62
10	174894	Pan Seat	26	10040800	Washer Lock Hvy Hlcl Spr 1/2
12 13	121246X 121248X	Bracket Mounting Switch Bushing Snap Blk Nyl 50 ld	NOTE	E: All compon 1 inch = 25	ent dimensions given in U.S. inches .4 mm

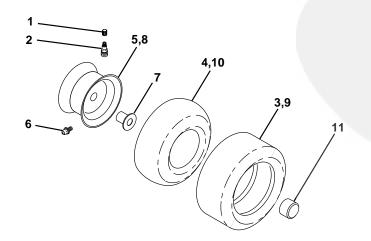
#### TRACTOR - - MODEL NUMBER RZLT125H36A

#### **DECALS**



KEY NO.	PART NO.	DESCRIPTION	KEY NO.	PART NO.	DESCRIPTION
1	170839	Decal Engine	13	146902	Decal Wheel Steering
2	145498	Decal Read Owners Manual Syms	14	145005	Decal Battery Dan/Poi/P/L
3	153266	Decal Hood RH			Symbols
4	170752	Decal Hood/Fender	15	136832	Decal V-Belt Sch
5	135866	Decal Hood 12.5 H.P.	18	140837	Decal Saddle Brake Parking
6	145437	Decal Europe Stand CE	19	126187X	Decal 100 DBA
7	159737	Decal Brake/Clutch Symbol LT		133671	Pad Footrest
8	153267	Decal Hood LH		138311	Decal Handle LFT Height Adj
9	159736	Decal Chassis Hot Muffler		162598	Decal Drawbar Load Limit
10	167328	Decal Chassis Hydro		177036	Manual Operator's (Euro)
11	145494	Decal Mower Cutfinger Symbol		177037	Manual Operator's (Scan)
12	169210	Decal By Pass LT Hydro		177038	Manual Parts `´´

#### **WHEELS & TIRES**



KEY NO.	PART NO.	DESCRIPTION
1	59192	Cap Valve Tire
2	65139	Stem Valve
3	106222X	Tire F Ts 15 X 6 0 - 6 Service
4	59904	Tube Front (Service Item Only)
5	106732X427	Rim Asm 6" (front White Service)
6	278H	Fitting Grease (Front Wheel Only)
7	9040H	Bearing Flange (Front Wheel Only)
8	106108X427	Rim Asm 8" (rear White Service)
9	124635X	Tire R Ts 18 x 8.5-8 C Service
10	7152J	Tube Rear (Service Item Only)
11	104757X428	Cap Axle Blk 1 50 X 1 00
	144334	Sealant, Tire (10 oz. Tube)

**NOTE:** All component dimensions given in U.S. inches 1 inch = 25.4 mm.



# SERVICE POLICY



TECUMSEH

Issued January 1980 Revised January 1991

#### **WARRANTY**

TECUMSEH

# LIMITED WARRANTIES FOR NEW PEERLESS GEAR POWER TRAIN COMPONENTS

#### A. Products Warranted

Peerless Gear and Machine Division of Tecumseh Products Company ("Tecumseh"), subject to the limitations contained below, will, at its option, repair or replace, without charge for parts or labor only, any part of a new Power Train Component (which as used herein means and includes the transaxle, gear box, transmission, differential and right angle drives, and any part of the Power Train Component), EXCEPT any new Power Train Component incorporated in equipment used for commercial or rental purposes, which is found upon examination by any Tecumseh Authorized Service Outlet or by Tecumseh's factory in Grafton, Wisconsin, to be DEFECTIVE IN MATERIAL AND/OR WORKMANSHIP if received by Tecumseh or a Tecumseh Authorized Service Outlet for such examination within TWO YEARS from the date of sale to the original consumer purchaser of Peerless Series 820, 900, 910, 915, 920, 930 transaxles and Series 1100 angle drive and ONE YEAR for all other Peerless products. New Power Train Components incorporated in equipment used for commercial purposes are warranted in the same extent EXCEPT such Power Train Components are warranted for NINETY (90) DAYS ONLY, and must be received by Tecumseh or by a Tecumseh Authorized Service Outlet for such examination within 90 days from the date of sale to the original purchaser. New Power Train Components Incorporated in equipment used for rental purposes are warranted in the same manner and to the same extent EXCEPT such Power Train Components are warranted for THIRTY (30) DAYS ONLY, and must be received by Tecumseh or a Tecumseh Authorized Service Outlet within 30 days from the date of sale to the original purchaser.

#### **B. Products And Items Not Warranted**

- 1. Alterations or Modifications of Power Train Components.
- 2. Accidents, Normal Maintenance, Failure to follow the Original Equipment Manufacturer's Manual.

This warranty covers only parts of new Power Train Components which are found upon examination to be defective in material or workmanship as delivered to the original purchaser. This warranty does not cover defects caused by depreciation or damage caused by normal wear, accidents, improper maintenance, improper use or abuse of the product, failure to follow the instructions contained in an Instruction Manual for the operation of the Power Train Component and parts. The cost of normal maintenance and replacement of service items which are not defective shall be paid for by the original purchaser.

#### C. Securing Warranty Service

Warranty service can be arranged for by contacting either a Tecumseh Authorized Service Outlet (any Tecumseh Registered Service Dealer, Tecumseh Authorized Service Distributor, or Tecumseh Central Warehouse Distributor) or by contacting Tecumseh, c/o Service Manager, Engine and Transmission Group Service Division, 900 North Street, Grafton, Wisconsin 53024. Warranty service can only be performed by a Tecumseh Authorized Service Outlet or by Tecumseh at its factory in Grafton, Wisconsin. At the time of requesting warranty service, evidence must be presented of the date of sale to the original purchaser. The purchaser shall pay any charges for making service calls and/or for transporting the product to and from the place where the inspection and/or warranty work is performed. The purchaser shall be responsible for any damage or loss incurred in connection with the transportation of Power Train Components and/or part(s) of the Power Train Components submitted for inspection and/or warranty work.

#### D. Limitation of Damages and Implied Warranties

The foregoing EXPRESSED WARRANTY IS IN LIEU OF ALL OTHER EXPRESS WARRANTIES. Neither Tecumseh nor any of its affiliates makes any warranties, representations or promises, written or oral, as to the quality of the Power Train Component or any of its parts, other than as set forth herein.

ANY IMPLIED WARRANTY OF MERCHANTABILITY OR FITNESS FOR A PARTICULAR PURPOSE, TO THE EXTENT THAT EITHER MAY APPLY TO ANY PART(S) OF POWER TRAIN COMPONENTS, SHALL BE LIMITED IN DURATION TO THE PERIODS OF THE EXPRESSED WARRANTIES DEFINED IN PARAGRAPH A HEREOF. IN NO EVENT WILL TECUMSEH BE LIABLE FOR ANY INCIDENTAL, CONSEQUENTIAL OR SPECIAL DAMAGES AND/OR EXPENSES. Some states do not allow limitations on how long an implied warranty lasts or the exclusion or limitation of incidental or consequential damages, so the above limitation(s) or exclusion(s) may not apply to you. This warranty gives you specific legal rights and you may also have other legal rights which vary from state to state.

#### E. No Dealer Warranty

Tecumseh neither assumes nor authorizes any other person, natural or corporate, to assume for Tecumseh any other obligations or liabilities in connection with or with respect to any part(s) of a Power Train Component. The seller or dealer of part(s) of a Power Train Component has no authority, whatsoever, to make any representations or promises on behalf of Tecumseh or to modify the terms or limitations of Tecumseh's warranty in any way.

#### LIMITED WARRANTY

The Manufacturer warrants to the original consumer purchaser that this product as manufactured is free from defects in materials and workmanship. For a period of one (1) year from date of purchase by the original consumer purchaser, we will repair or replace, at our option, without charge for parts or labor incurred in replacing parts, any part which we find to be defective due to materials or workmanship. This Warranty is subject to the following limitations and exclusions.

- This warranty does not apply to the engine. Please contact your nearest dealer where they will send the machine to the engine manufacturer.
- Transportation charges for the movement of any power equipment unit or attachment are the responsibility of the purchaser. Transportation charges for any parts submitted for replacement under this warranty must be paid by the purchaser unless such return is requested by your dealer.
- 3. Battery Warranty: On products equipped with a Battery, we will replace, without charge to you, any battery which we find to be defective in manufacture, during the first ninety (90) days of ownership. After ninety (90) days, we will exchange the Battery, charging you 1/12 of the price of a new Battery for each full month from the date of the original sale. Battery must be maintained in accordance with the instructions furnished.
- 4. The Warranty period for any products used for rental or commercial purposes is limited to 90 days from the date of original purchase.
- 5. This Warranty applies only to products which have been properly assembled, adjusted, operated, and maintained in accordance with the instructions furnished. This Warranty does not apply to any product which has been subjected to alteration, misuse, abuse, improper assembly or installation, delivery damage, or to normal wear of the product.
- Exclusions: Excluded from this Warranty are belts, blades, blade adapters, normal wear, normal adjustments, standard hardware and normal maintenance.
- 7. In case of any problem within the boundaries of this warranty, contact the nearest department store, indicate the model number, serial number and the date of purchase of your machine. This warranty does not apply to accidental damages. All implicit warranties are limited to the same time frames. Or contact:

E.M. Services 54 Rue Lambrechts 92400 Courbevoie France Telephone: (1) 46678078 Fax: (1) 46678095

THIS WARRANTY DOES NOT APPLY TO INCIDENTAL OR CONSEQUENTIAL DAMAGES. ANY IMPLIED WARRANTIES ARE LIMITED TO THE SAME TIME PERIODS STATED HEREIN.

