

REPAIR PARTS MANUAL MODEL NO. WZLT1236A LAWN TRACTOR

UIZARD

HOW TO USE THIS MANUAL

This manual is designed to provide the customer with a means to identify the parts on his/her tractor when ordering repair parts. The illustrations may or may not represent the actual assemblies; therefore, it is not recommended to use this manual as a guide to assemble or disassemble the tractor. Some hardware and parts are drawn larger in order to more readily identify them.

Each tractor has its own model number.

The model number for your tractor can be found on the fender under the seat.

When ordering parts, always give the following information:

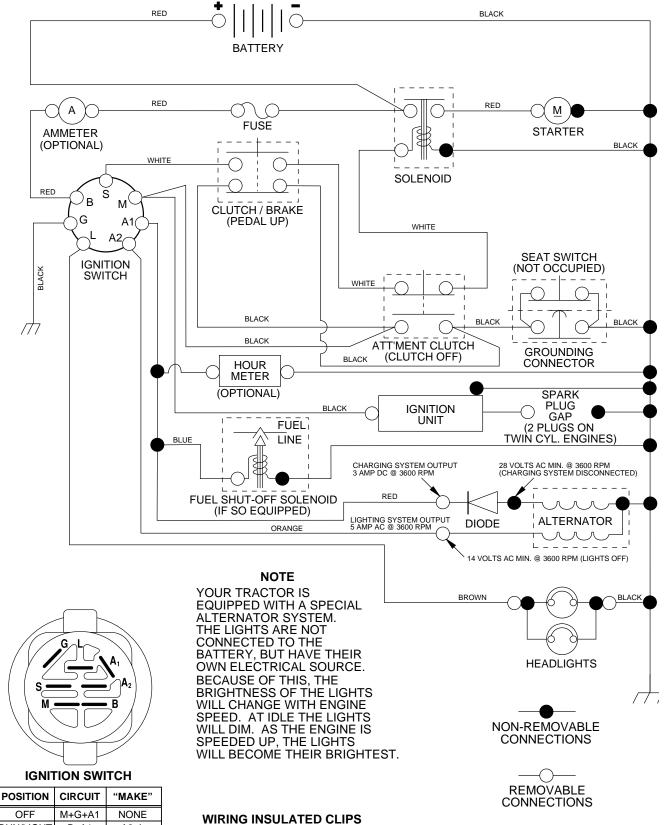
- Product "Lawn Tractor"
- Model Number "WZLT1236A"
- Part Number
- Part Description

TABLE OF CONTENTS

SCHEMATIC	3
ELECTRICAL	4-5
CHASSIS	6-7
DRIVE	
STEERING WHEEL	10-11
ENGINE	12-13
MOWER DECK	14-15
MOWER LIFT LEVER	16
SEAT	17
DECALS	18
WARRANTY	19-20

TRACTOR - - MODEL NUMBER WZLT1236A

SCHEMATIC

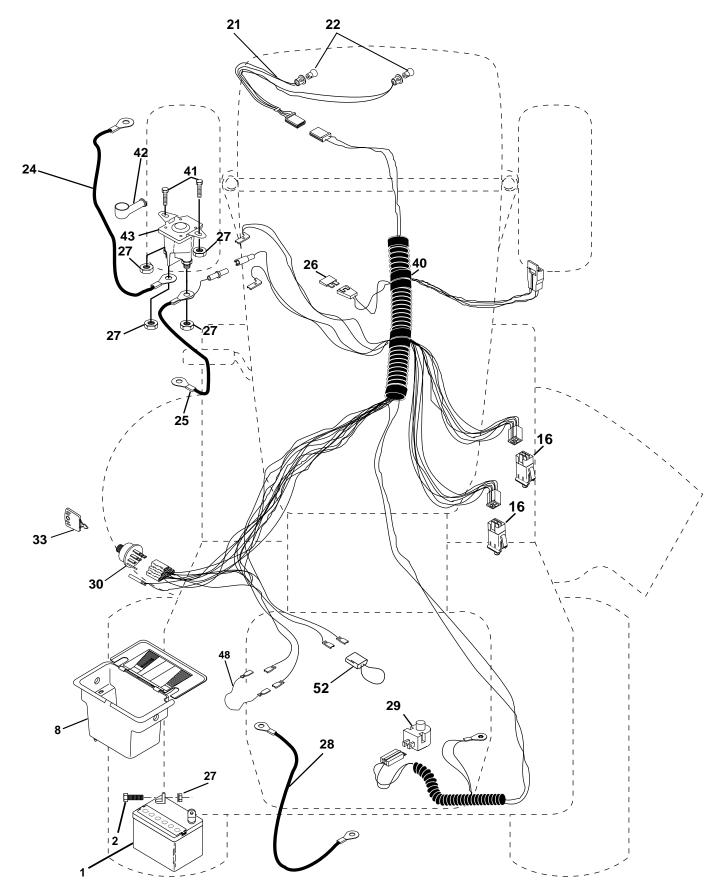


OFF M+G+A1 NONE **RUN/LIGHT** B+A1 A2+L

NOTE: IF WIRING INSULATED CLIPS WERE REMOVED FOR RUN NONE B+A1 SERVICING OF UNIT, THEY SHOULD BE REPLACED TO PROPERLY SECURE YOUR WIRING. **START** B + S + A1NONE

TRACTOR - - MODEL NUMBER WZLT1236A

ELECTRICAL



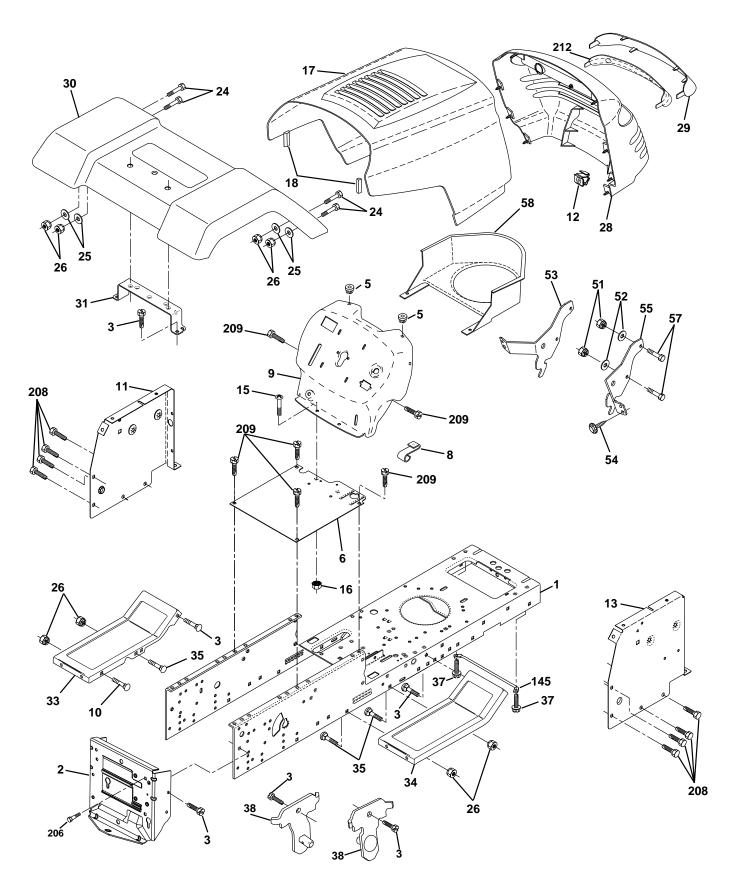
TRACTOR - - MODEL NUMBER WZLT1236A

ELECTRICAL

KEY NO.	PART NO.	DESCRIPTION
1 2 8 16 21 22 24 25 26 27 28 29 30 33 40 41 42 43 48 52	144925 74760412 156417 153664 166181 4152J 4799J 146147 175158 73510400 4207J 121305X 175566 140401 170217 71110408 131563 175141 140844 141940	Battery 12 Volt 25 AMP Bolt Hex Hd 1/4-20unc X 3/4 Case Battery Switch Interlock Push-In Harness Asm Light W/4152j Bulb Light #1156 Cable Battery 6 Ga 11" red Cable Battery 6 Ga 44" red Fuse Nut Keps Hex 1/4-20 Cable Ground 6 Ga 12" black Switch Plunger Nc Gray Switch Ign Key Ign Harness Ignition Bolt Blk Fin Hex 1/4 - 20 x 1/2 Cover Terminal Red Solenoid Adapter Ammeter Protection Wire Loop
		•

NOTE: All component dimensions give in U.S. inches 1 inch = 25.4 mm.

TRACTOR - - MODEL NUMBER WZLT1236A CHASSIS AND ENCLOSURES



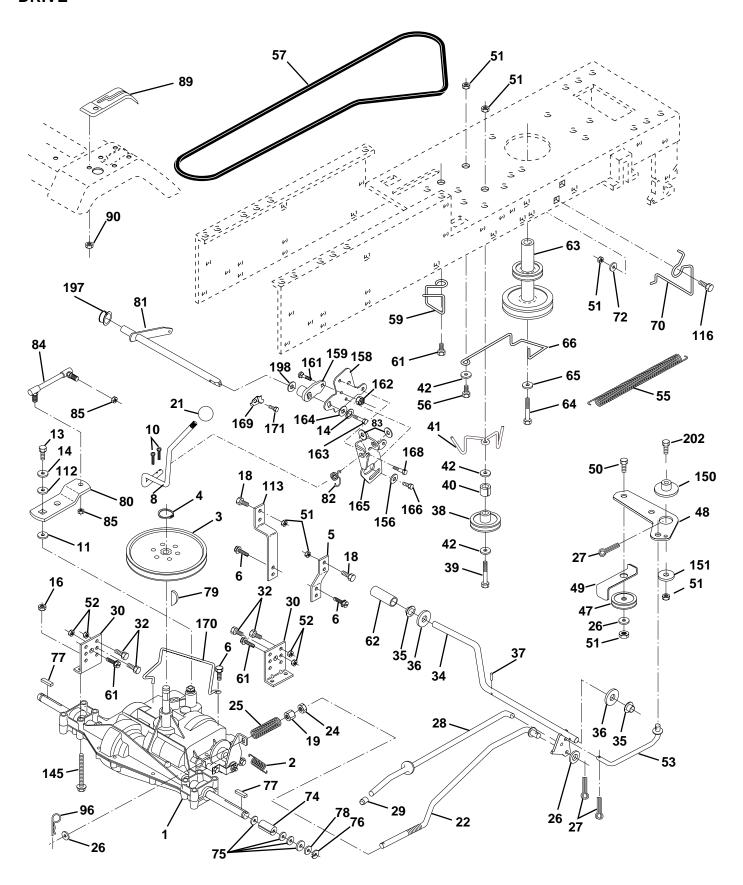
TRACTOR - - MODEL NUMBER WZLT1236A CHASSIS AND ENCLOSURES

KEY NO.	PART NO.	DESCRIPTION
1	174620	Chassis
2	169061	Drawbar 12 Ga.
3	17060612	Screw 3/8-16x3/4
5	155272	Bumper Hood/Dash
6	155923	Saddle LT Fender Shift
8	155138	Clip Retainer Slide-On
9	168347X011	Dash Private Label
10	72140608	Bolt Carriage 3/8-16 x 1
11	155927	Panel Pnt Dash Lh
12	145660	Clip Tinnerman Grille P/L
13	172107X010	Panel Dash Rh
15	74180512	Screw, Mach Trhd 5/16-18 UNC x 3/4
16	73510500	Nut Keps 5/16-18 UNC
17	159639X505	Hood Paint Steel Private Label
18	126938X	BumperHood
24	74780616	Bolt Fin Hex 3/8-16unc X 1 Gr. 5
25	19131312	Washer 13/32 X 13/16 X 12 Ga
26	73800600	Nut Lock Hex W/Ins 3/8-16 Unc
28	140434	Grille/Lens Asm.
29	140273X599	Lens Grille Private Label
30	169467X505	Fender Pnt Fender Pnt
31	136619	Bracket Fender
33	145244X505	Footrest Pnt Lh
34	145243X505	Footrest Pnt Rh
35	72110606	Bolt Rdhd Sht Sqnk 3/8-16 X3/4
37	17490508	Screw Thdrol 5/16-18 x 1/2 Tyt
38	169834	Bracket, Asm. Pivot, Mower Rear
51	73800400	Nut Lock Hex W/Ins 1/4-20
52	19091416	Washer 9/32 x 7/8 x 16 Ga.
53	144697	Bracket, Grille, LH
54	161464	Screw Hex Wshd 8-18 x 7/8
55	144696	Bracket, Grille, RH
57	74780412	Bolt Hex 1/4-20 x 3/4
58	150127	Air Duct P/L
145	156524	Rod Pivot Chassis/Hood
206	170165	Bolt, Shoulder 5/16-18
208	17670608	Screw 3/8-16 x 1/2 B.D.
209	17000612	Screw Hxwsh 3/8-16 x 3/4
212	156229	Insert Lens
	5479J	Plug Button

NOTE: All component dimensions given in U.S. inches 1 inch = 25.4 mm

TRACTOR - - MODEL NUMBER WZLT1236A

DRIVE



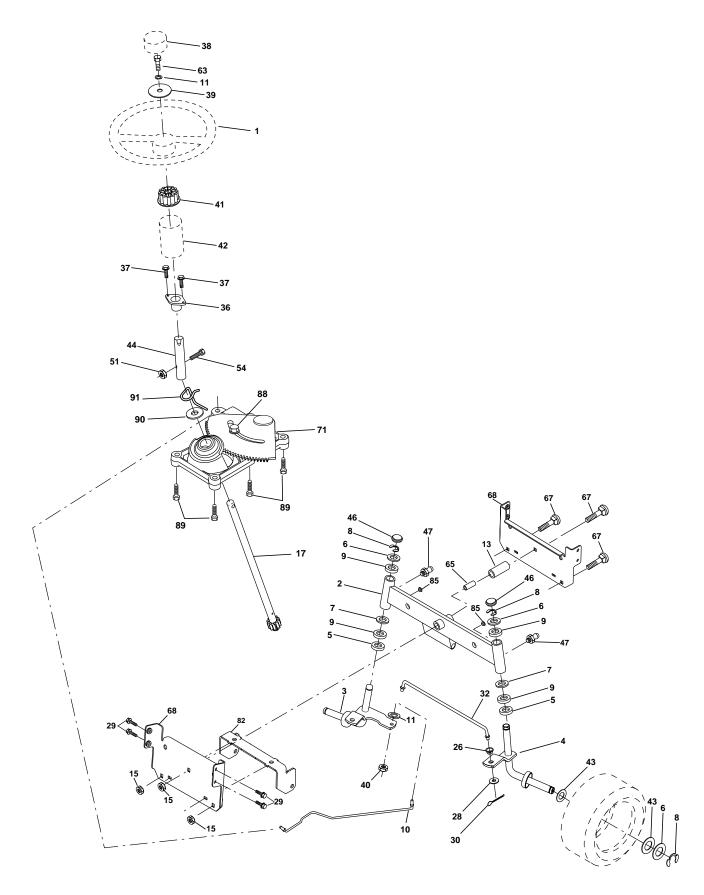
TRACTOR - - MODEL NUMBER WZLT1236A

DRIVE

NO. NO. DESCRIPTION 1	KEY	PART		KEY		
Order Parts From Transaxle	NO.	NO.	DESCRIPTION	NO.	NO.	DESCRIPTION
Manufacturer	1		Transaxle, Peerless 206-544C		8883R	Cover Pedal Blk Round
2 146682 Spring Return Brake T/a Zinc 65 10040700 Washer Lock Hvy Hicl Spr 7/16 4 12000028 Ring Retainer #5100-62 70 134883 Guide Belt Mower Drive RH 12000028 Ring Retainer #5100-62 70 134883 Guide Belt Mower Drive RH 121520X Stray Torque 30 Degrees 72 19132012 Washer 13/32 X 1-1/4 X 12 Ga 165619 Rod Shifter 75 121749X Washer 13/32 X 1-1/4 X 12 Ga 165619 Rod Shifter 76 12000001 E-ing 10 105701X Washer Plate Shi 388 Sq Hole 77 123583X Key Square 2 X 1 1.1/4 X 16 Ga 11 105701X Washer Plate Shi 388 Sq Hole 77 123583X Key Square 2 X 1 1.1/4 X 16 Ga 11 1005701X Washer Plate Shi 388 Sq Hole 77 123583X Key Square 2 X 1 1.1/4 X 16 Ga 11 1005701X Washer Lock Hvy Helical 1/4 79 2228M Key Woodruft #9 3/16 x 3/4 No 1004400 Washer Lock Hvy Helical 1/4 79 2228M Key Woodruft #9 3/16 x 3/4 No 1004400 Washer Lock Hvy Helical 1/4 79 2228M Key Woodruft #9 3/16 x 3/4 No 1004400 Washer Lock Hvy Helical 1/4 79 2228M Key Woodruft #9 3/16 x 3/4 No 1004400 Washer Lock 38-16 Lnc 8 11 174638 Shaft Shaft No 100583X Knob 81 131846 Arm Shift No 100583X Knob 81 13174216 Washer 17/32 X 3/4 X 16 Ga 100583X Knob 81 13174216 Washer 17/32 X 3/4 X 16 Ga 11 100583X Knob 81 131 127285X Shaft Sh			Order Parts From Transaxle			Engine Pulley
123666X						
4 12000028 Ring Retainer#5100-62 70 134683 Guide Belt Mower Drive RH 15120X Strap Torque 30 Degrees 72 19132012 Washer 13/32 X 1-1/4 X 12 Ga 6 17060512 Screw Thdrol 5/16-18 X 3/4 TYT 74 137057 Spacer Axle 8 165619 Rod Shifter 75 121749X Washer 25/32 X 1 1/4 X 16 Ga 76 12000001 E-ring 10 76020416 Pin Cotter 1/8 X 1 Cad 76 12000001 E-ring 11 105701X Washer Plate Sh1 388 Sq Hole 77 123583X Key Square 2 0 X 1845/ 1865 81 174580412 Bott 1/4-22 Unft G 8 W/Patch 78 121748X Washer 25/32 X 1 1/4 X 16 Ga 14 10040400 Washer Lock Hvy Helical 1/4 79 2228M Key Woodruff #9 3/16 x 3/4 Arm Shift 74780616 Bolt, Fin Hex 3/8-16 x 1 Gr. 5 81 174638 Shaft 74780616 Bolt, Fin Hex 3/8-16 Lnc 82 123782X Spring Torsion T/a 82 13380600 Nut Lock 3/8-16 Unc 82 123782X Spring Torsion T/a 83 19171216 Washer 17/32 X 3/4 X 16 Ga 19131316 Washer 13/32 X 13/16 X 16 Ga 90 124346X Nut Lock Center 1/4 - 28 FNTHD 8131316 Washer 13/32 X 13/16 X 16 Ga 90 124346X Nut Lock Center 1/4 - 28 FNTHD 8131316 Washer 13/32 X 13/16 X 16 Ga 90 124346X Nut Lock Center 1/4 - 28 FNTHD 8131316 Washer 13/32 X 13/16 X 16 Ga 90 124346X Nut Lock Center 1/4 - 28 FNTHD 81 16763 Cap Brake Parking Black 113 127285X Strap Torque LT 81 174576 Shaft Asm Pedal Foot 150 175466 Spacer Retainer Li 16 72110610 Bit Rob	2					
5 121520X Strap Torque 30 Degrees 72 19132012 Washer 13/32 X 1-1/4 X 12 Ga 6 1706061512 Screw Thdrol 5/16-18 X 3/4 TYT 75 1217749X Washer 13/32 X 1-1/4 X 16 Ga 10 76020416 Pin Cotter 1/8 X 1 Cad 76 120000001 E-ring 11 105701X Washer Plate Shf 388 Sq Hole 77 123583X Key Square 2 0 X 1845/ 1865 13 74550412 Bolt 1/4-28 Unft Gr 8 W/Patch 78 121748X Washer 25/32 X 1-5/8 X 16 Ga 14 10040400 Washer Lock Hy Helical 1/4 79 2228M Key Woodruff #9 3/16 x 3/4 16 73800500 Nut, Lock 80 131846 Arm Shift 17 73800600 Nut Lock 3/8-16 Unc 82 123782X Spring Torsion T/a 21 106933X Knob Nut Hex Jam 3/8-16 Unc 85 150360 Nut Lock Center 1/4 - 28 FNTHD 22 130804 Rod Brake Bik Zinc 26 840 84 166228 Link, Transaxie 21 106933X Fring God Brake Bik Zinc 20 Zinc 85 </td <td></td> <td></td> <td></td> <td></td> <td></td> <td></td>						
6 17060512 Screw Thdrol 5/16-18 X 3/4 TYT 74 137057 Spacer Axle 8 165619 Rod Shifter 75 12749X Washer 25/32 X 1 1/4 X 16 Ga 10 76020416 Pin Cotter 1/8 X 1 Cad 76 12000001 E-ring 11 105701X Washer Plate Shi 388 Sq Hole 13 74550412 Bolt 1/4-28 Unf Gr 8 W/Patch 78 121748X Washer 25/32 X 1 1-5/8 X 16 Ga 14 10040400 Washer Lock Hvy Helical 1/4 79 2228M Key Square 2 0 X 1845/ 1865 Rod 10040400 Washer Lock Hvy Helical 1/4 79 2228M Key Woodruff #9 3/16 x 3/4 Arm Shift 16 73800500 Nut, Lock 3/8-16 x 1 Gr. 5 81 174638 Shaft 17 73800600 Nut Lock 3/8-16 Lnc 82 123782X Spring Torsion T/a Shaft Arm Shift 18 74780616 Bolt, Fin Hex 3/8-16 Lnc 82 123782X Spring Torsion T/a Shaft Arm Shift 19 73800600 Nut Hex Jam 3/8-16 Unc 82 123782X Spring Torsion T/a Shaft Arm Shift 20 130804 Rod Brake 2 00 Zinc 83 19171216 Washer 17/32 X 3/4 X 16 Ga 21 106838X Spring Rod Brake 2 00 Zinc 89 169370X428 Console Shift 22 13131316 Washer 13/32 X 13/16 X 16 Ga 90 124346X Nut Selt-thd Wsh-hd 1/4 Zinc Pin Cotter 1/8 X 3/4 Cad 96 4497H Retainer Spring Torsion T/a Spring Torsion T/a Spring Torsion T/a Shaft Asm Pedal Foot 150 175456 Spacer Retainer Lt 1/4 - 28 FNTHD Shaft Asm Pedal Foot 150 175456 Spacer Retainer Lt 1/4 - 28 FNTHD Shaft Asm Pedal Foot 150 175456 Spacer Retainer Lt 1/4 - 28 FNTHD Shaft Asm Pedal Foot 150 175456 Spacer Retainer Lt 1/4 - 28 FNTHD Shaft Asm Pedal Foot 150 175456 Spacer Retainer Lt 1/4 - 28 FNTHD Shaft Asm Pedal Foot 150 175456 Spacer Retainer Lt 1/4 - 28 FNTHD Shaft Asm Pedal Foot 150 175456 Spacer Retainer Lt 1/4 - 28 FNTHD Shaft Asm Pedal Foot 150 175456 Spacer Retainer Lt 1/4 - 28 FNTHD Shaft Asm Pedal Foot 150 175456 Spacer Retainer Lt 1/4 - 28 FNTHD Shaft Asm Pedal Foot 150 175456 Spacer Retainer Lt 1/4 - 28 FNTHD Shaft Asm Pedal Foot 150 175456 Spacer Retainer Lt 1/4 - 28 FNTHD Shaft Asm Pedal Foot 150 175456 Spacer Retainer Lt 1/4 - 28 FNTHD Shaft Asm Pedal Foot 150 175456 Spacer Retainer Lt 1/4 - 28 FNTHD Shaft 14/4 Spacer Split Steel 160 175456 Spacer Retainer Lt 1/4 - 28 FNTHD Shaft 14/4 Spacer Split Steel 14/4						
8 165619 Rod Shifter 75 121749X Washer 25/32 X 1 1/4 X 16 Ga 10 76020416 Pin Cotter 1/8 X 1 Cad 76 12000001 E-ring 11 105701X Washer Plate Shf 388 Sq Hole 77 123583X Key Square 2 0 X 1845/1865 13 74550412 Bolt 1/4-28 Unf Gr 8 W/Patch 78 121748X Washer 25/32 X 1-5/8 X 16 Ga 14 10040400 Washer Lock Hvy Helical 1/4 79 2228M Washer 25/32 X 1-5/8 X 16 Ga 16 73800500 Nut, Lock 80 131846 Arm Shift 19 73800600 Nut Lock 3/8-16 Unc 82 123782X Spring Torsion T/a 21 106933X Knob 83 19171216 Washer 17/32 X 3/4 X 16 Ga 22 130804 Rod Brake Bilk Zinc 26 840 84 166228 Link, Transaxle 24 73350600 Nut Hex Jam 3/8-16 Unc 85 150360 Nut Lock Center 1/4-28 FNTHD 25 106888X Spring Rod Brake 2 00 Zinc 89 169370X428 Console Shift	5					
10	6					
11						
7450412						
14						
16 73800500 Nut, Lock 80 31846 Arm Shift 18 74780616 Bolt, Fin Hex 3/8-16 x 1 Gr. 5 81 17468061 Bolt, Fin Hex 3/8-16 x 1 Gr. 5 19 73800600 Nut Lock 3/8-16 Unc 82 123782X Spring Torsion T/a 21 106933X Knob 83 19171216 Washer 17/32 X 3/4 X 16 Ga 24 73350600 Nut Hex Jam 3/8-16 Unc 85 150360 Nut Lock Center 1/4 - 28 FNTHD 25 106888X Spring Rod Brake 2 00 Zinc 89 169370X428 Console Shift 26 19131316 Washer 13/32 X 13/16 X 16 Ga 90 124346X Nut Self-Hidd Wsh-hd 1/4 Zinc 27 76020412 Pin Cotter 1/8 X 3/4 Cad 96 4497H Retainer Spring 28 175765 Rod Brake Parking Black 113 127285X Strap Torque LT 30 174973 Bracket Mtg Transaxle 116 72110610 Bolt Rdhd Sq Neck 3/8-16 x 1.25 32 74760512 Bolt Hex Hd 5/16-18unc X 3/4 145 72490540 Bolt						
18 74780616 Bolt, Fin Hex 3/8-16 Unc 81 174638 Shaft 19 73800600 Nut Lock 3/8-16 Unc 82 123782X Spring Torsion T/a 21 106933X Knob 83 19171216 Washer 17/32 X 3/4 X 16 Ga 22 130804 Rod Brake Blk Zinc 26 840 84 166228 Link, Transaxle 24 73350600 Nut Hex Jam 3/8-16 Unc 85 150360 Nut Lock Center 1/4 - 28 FNTHD 25 106888X Spring Rod Brake 2 00 Zinc 89 169370X428 Console Shift 26 19131316 Washer 13/32 X 13/16 X 16 Ga 90 124346X Nut Self-thd Wsh-hd 1/4 Zinc 27 76020412 Pin Cotter 1/8 X 3/4 Cad 96 4497H Retainer Spring 28 175765 Rod Brake Parking Black 113 127285X Strap Torque LT 30 174973 Bracket Mtg Transaxle 116 7211061 Bolt Hex Hd 5/16-18 unc X 3/4 145 74490540 Bolt Hex Flghd 5/16-18 x 1.25 32 74760512 Bolt Hex Hd 5/16-18						
19						
21						
22 130804 Rod Brake Blk Zinc 26 840 84 166228 Link, Transaxle 24 73350600 Nut Hex Jam 3/8-16 Unc 85 150360 Nut Lock Center 1/4 - 28 FNTHD 25 106888X Spring Rod Brake 2 00 Zinc 89 189370X428 Console Shift 26 19131316 Washer 13/32 X 13/16 X 16 Ga 90 124346X Nut Self-thd Wsh-hd 1/4 Zinc 27 76020412 Pin Cotter 1/8 X 3/4 Cad 96 4497H Retainer Spring 28 175765 Rod Brake Parking Black 112 19991210 Washer 9/32 x 3/4 x 10 Ga. 29 71673 Cap Brake Parking Black 113 127285X Strap Torque LT 30 174973 Bracket Mtg Transaxle 116 72110610 Bolt Rdhd Sq Neck 3/8-16 x 1.25 32 74760512 Bolt Hex Hd 5/16-18 Munc X 3/4 145 74490540 Bolt Hex Flghd 5/16-18 34 175578 Shaft Asm Pedal Foot 150 175456 Spacer Retainer Lt 35 19211616 Washer 21/32 X 1 X 16 Ga 156 16600						
24 73350600 Nut Hex Jam 3/8-16 Unc 85 150360 Nut Lock Center 1/4 - 28 FNTHD 25 106888X Spring Rod Brake 2 00 Zinc 89 169370X428 Console Shift 26 19131316 Washer 13/32 X 13/16 X 16 Ga 90 124346X Nut Self-thd Wsh-hd 1/4 Zinc 27 76020412 Pin Cotter 1/8 X 3/4 Cad 96 4497H Retainer Spring 28 175765 Rod Brake Parking LT/YT 112 19091210 Washer 9/32 x 3/4 x 10 Ga. 29 71673 Cap Brake Parking Black 113 127285X Strap Torque LT 30 174973 Bracket Mig Transaxle 116 72110610 Bolt Rdhd Sq Neck 3/8-16 x 1.25 32 74760512 Bolt Hex Hd 5/16-18unc X 3/4 145 74490540 Bolt Hex Flighd 5/16-18 34 175578 Shaft Asm Pedal Foot 150 175456 Spacer Retainer Lt 35 120183X Bearing Nylon Blk 629 Id 151 19133210 Washer 13/32 x 2 x 10 Ga. 36 19211616 Washer 21/32 X 1 X 16 Ga 156						
25 106888X Spring Rod Brake 2 00 Zinc 89 169370X428 Console Shift 26 19131316 Washer 13/32 X 13/16 X 16 Ga 90 124346X Nut Self-thd Wsh-hd 1/4 Zinc 27 76020412 Pin Cotter 1/8 X 3/4 Cad 96 4497H Retainer Spring 28 175765 Rod Brake Parking LT/YT 112 19091210 Washer 9/32 x 3/4 x 10 Ga. 29 71673 Cap Brake Parking Black 113 127285X Strap Torque LT 30 174973 Bracket Mtg Transaxle 116 72110610 Bolt Rdhd Sq Neck 3/8-16 x 1.25 32 74760512 Bolt Hex Hd 5/16-18unc X 3/4 145 74490540 Bolt Hex Flghd 5/16-18 34 175578 Shaft Asm Pedal Foot 150 175456 Spacer Retainer Lt 35 120183X Bearing Nylon Blk 629 Id 151 19133210 Washer 13/32 x 2 x 10 Ga. 36 19211616 Washer 21/32 X 1 X 16 Ga 156 166002 Washer 13/32 x 2 x 10 Ga. 37 1572H Pin Roll 3/16 X 1" 158 16558						
26 19131316 Washer 13/32 X 13/16 X 16 Ga 90 124346X Nut Self-thd Wsh-hd 1/4 Zinc 27 76020412 Pin Cotter 1/8 X 3/4 Cad 96 4497H Retainer Spring 28 175765 Rod Brake Parking Black 112 19091210 Washer 9/32 x 3/4 x 10 Ga. 29 71673 Cap Brake Parking Black 113 127285X Strap Torque LT 30 174973 Bracket Mtg Transaxle 116 72110610 Bolt Rdhd Sq Neck 3/8-16 x 1.25 32 74760512 Bolt Hex Hd 5/16-18unc X 3/4 145 74490540 Bolt Hex Flghd 5/16-18 34 175578 Shaft Asm Pedal Foot 150 175456 Spacer Retainer Lt 35 120183X Bearing Nylon Blk 629 Id 151 19133210 Washer 13/32 x 2 x 10 Ga. 36 19211616 Washer 21/32 X 1 X 16 Ga 156 166002 Washer Striet 6/16ID x 1 x .125 37 1572H Pin Roll 3/16 X 1" 158 165589 Bracket Shift Mount 38 165936 Pulley Idler Flat 159 165494	24 25					
27 76020412 Pin Cotter 1/8 X 3/4 Cad 96 4497H Retainer Spring 28 175765 Rod Brake Parking LT/YT 112 19091210 Washer 9/32 x 3/4 x 10 Ga. 29 71673 Cap Brake Parking Black 113 127285X Strap Torque LT 30 174973 Bracket Mtg Transaxle 116 72110610 Bolt Rdhd Sq Neck 3/8-16 x 1.25 32 74760512 Bolt Hex Hd 5/16-18unc X 3/4 145 74490540 Bolt Hex Flghd 5/16-18 34 175578 Shaft Asm Pedal Foot 150 175456 Spacer Retainer Lt 35 120183X Bearing Nylon Blk 629 ld 151 19133210 Washer 13/32 x 2 x 10 Ga. 36 19211616 Washer 21/32 X 1 X 16 Ga 156 166002 Washer Strted 5/16ID x 1 x .125 37 1572H Pin Roll 3/16 X 1" 158 165589 Bracket Shift Mount 38 165936 Pulley Idler Flat 159 165494 Hub Tapered Flange Shift Lt 39 74760648 Bolt Fin Hex 3/8-16unc X 3 161 72140406<						
28	20 27					
29 71673 Cap Brake Parking Black 113 127285X Strap Torque LT 30 174973 Bracket Mtg Transaxle 116 72110610 Bolt Rdhd Sq Neck 3/8-16 x 1.25 32 74760512 Bolt Hex Hd 5/16-18 unc X 3/4 145 74490540 Bolt Hex Flghd 5/16-18 34 175578 Shaft Asm Pedal Foot 150 175456 Spacer Retainer Lt 35 120183X Bearing Nylon Blk 629 ld 151 19133210 Washer 13/32 x 2 x 10 Ga. 36 19211616 Washer 21/32 X 1 X 16 Ga 156 166002 Washer Strited 5/16ID x 1 x .125 37 1572H Pin Roll 3/16 X 1" 158 165589 Bracket Shift Mount 38 165936 Pulley Idler Flat 159 165494 Hub Tapered Flange Shift Lt 39 74760648 Bolt Fin Hex 3/8-16unc X 3 161 72140406 Bolt Rdhd Sqnk 1/4-20 x 3/4 Gr 5 40 175461 Spacer Split Steel 162 73680400 Nut Crownlock 1/4-20 unc x 1 Gr 5 41 175556 Keeper Belt 163 <td< td=""><td></td><td></td><td></td><td></td><td></td><td></td></td<>						
30 174973 Bracket Mtg Transaxle 116 72110610 Bolt Rdhd Sq Neck 3/8-16 x 1.25 32 74760512 Bolt Hex Hd 5/16-18 unc X 3/4 145 74490540 Bolt Hex Flghd 5/16-18 34 175578 Shaft Asm Pedal Foot 150 175456 Spacer Retainer Lt 35 120183X Bearing Nylon Blk 629 ld 151 19133210 Washer 13/32 x 2 x 10 Ga. 36 19211616 Washer 21/32 X 1 X 16 Ga 156 166002 Washer Srrted 5/16ID x 1 x .125 37 1572H Pin Roll 3/16 X 1" 158 165589 Bracket Shift Mount 38 165936 Pulley Idler Flat 159 165494 Hub Tapered Flange Shift Lt 39 74760648 Bolt Fin Hex 3/8-16unc X 3 161 72140406 Bolt Rdhd Sqn Neck 3/8-16 unc 40 175461 Spacer Split Steel 162 73680400 Nut Crownlock 1/4-20 unc x 1 Gr 5 41 175556 Keeper Belt 163 74780416 Bolt Hex Flighd 5/16-18 x 5/8 49 123205X Retainer Belt Style Spring 166<	20					
32 74760512 Bolt Hex Hd 5/16-18unc X 3/4 145 74490540 Bolt Hex Flghd 5/16-18 34 175578 Shaft Asm Pedal Foot 150 175456 Spacer Retainer Lt 35 120183X Bearing Nylon Blk 629 Id 151 19133210 Washer 13/32 x 2 x 10 Ga. 36 19211616 Washer 21/32 X 1 X 16 Ga 156 166002 Washer Strted 5/16ID x 1 x .125 37 1572H Pin Roll 3/16 X 1" 158 165589 Bracket Shift Mount 38 165936 Pulley Idler Flat 159 165494 Hub Tapered Flange Shift Lt 39 74760648 Bolt Fin Hex 3/8-16unc X 3 161 72140406 Bolt Rdhd Sqnk 1/4-20 x 3/4 Gr 5 40 175461 Spacer Split Steel 162 73680400 Nut Crownlock 1/4-20 Unc x 1 Gr 5 41 175556 Keeper Belt 163 74780416 Bolt Hex Fin 1/4-20 Unc x 1 Gr 5 42 19131312 Washer 13/32 X 13/16 X 12 Ga 164 19091010 Washer 5/8 x .281 x 10 Ga 47 127783 Pulley Idler V Groove Plastic	30					
34 175578 Shaft Asm Pedal Foot 150 175456 Spacer Retainer Lt 35 120183X Bearing Nylon Blk 629 ld 151 19133210 Washer 13/32 x 2 x 10 Ga. 36 19211616 Washer 21/32 X 1 X 16 Ga 156 166002 Washer Srrted 5/16ID x 1 x .125 37 1572H Pin Roll 3/16 X 1" 158 165589 Bracket Shift Mount 38 165936 Pulley Idler Flat 159 165494 Hub Tapered Flange Shift Lt 39 74760648 Bolt Fin Hex 3/8-16unc X 3 161 72140406 Bolt Rdhd Sqnk 1/4-20 x 3/4 Gr 5 40 175461 Spacer Split Steel 162 73680400 Nut Crownlock 1/4-20 Unc 41 175556 Keeper Belt 163 74780416 Bolt Hex Fin 1/4-20 Unc x 1 Gr 5 42 19131312 Washer 13/32 X 13/16 X 12 Ga 164 19091010 Washer 5/8 x .281 x 10 Ga 47 127783 Pulley Idler V Groove Plastic 165 165623 Bracket Pivot Lever 48 15407 Bellcrank Clutch Grnd Drv Stl 166						
35 120183X Bearing Nylon Blk 629 Id 151 19133210 Washer 13/32 x 2 x 10 Ga. 36 19211616 Washer 21/32 X 1 X 16 Ga 156 166002 Washer Srrted 5/16ID x 1 x .125 37 1572H Pin Roll 3/16 X 1" 158 165589 Bracket Shift Mount 38 165936 Pulley Idler Flat 159 165494 Hub Tapered Flange Shift Lt 39 74760648 Bolt Fin Hex 3/8-16unc X 3 161 72140406 Bolt Rdhd Sqnk 1/4-20 x 3/4 Gr 5 40 175461 Spacer Split Steel 162 73680400 Nut Crownlock 1/4-20 Unc 41 175556 Keeper Belt 163 74780416 Bolt Hex Fin 1/4-20 Unc x 1 Gr 5 42 19131312 Washer 13/32 X 13/16 X 12 Ga 164 19091010 Washer 5/8 x .281 x 10 Ga 47 127783 Pulley Idler V Groove Plastic 165 165623 Bracket Pivot Lever 48 154407 Bellcrank Clutch Grnd Drv Stl 166 166880 Screw 5/16-18 x 5/8 49 123205X Retainer Belt Style Spring 168 165492 Bolt Shoulder 5/16-18 x .561 50 <	34					
36 19211616 Washer 21/32 X 1 X 16 Ga 156 166002 Washer Srrted 5/16ID x 1 x .125 37 1572H Pin Roll 3/16 X 1" 158 165589 Bracket Shift Mount 38 165936 Pulley Idler Flat 159 165494 Hub Tapered Flange Shift Lt 39 74760648 Bolt Fin Hex 3/8-16unc X 3 161 72140406 Bolt Rdhd Sqnk 1/4-20 x 3/4 Gr 5 40 175461 Spacer Split Steel 162 73680400 Nut Crownlock 1/4-20 Unc x 1 Gr 5 41 175556 Keeper Belt 163 74780416 Bolt Hex Fin 1/4-20 Unc x 1 Gr 5 42 19131312 Washer 13/32 X 13/16 X 12 Ga 164 19091010 Washer 5/8 x .281 x 10 Ga 47 127783 Pulley Idler V Groove Plastic 165 165623 Bracket Pivot Lever 48 154407 Bellcrank Clutch Grnd Drv Stl 166 166880 Screw 5/16-18 x .561 50 74760624 Bolt Hex Hd 3/8-16 unc 1-1/2 169 165581 Plate Fastening Lt 51 73680600 Nut Crownlock 3/8-16	35					
37 1572H Pin Roll 3/16 X 1" 158 165589 Bracket Shift Mount 38 165936 Pulley Idler Flat 159 165494 Hub Tapered Flange Shift Lt 39 74760648 Bolt Fin Hex 3/8-16unc X 3 161 72140406 Bolt Rdhd Sqnk 1/4-20 x 3/4 Gr 5 40 175461 Spacer Split Steel 162 73680400 Nut Crownlock 1/4-20 Unc x 1 Gr 5 41 175556 Keeper Belt 163 74780416 Bolt Hex Fin 1/4-20 Unc x 1 Gr 5 42 19131312 Washer 13/32 X 13/16 X 12 Ga 164 19091010 Washer 5/8 x .281 x 10 Ga 47 127783 Pulley Idler V Groove Plastic 165 165623 Bracket Shift Mount 48 154407 Bellcrank Clutch Grnd Drv Stl 166 166880 Screw 5/16-18 x 5/8 49 123205X Retainer Belt Style Spring 168 165492 Bolt Shoulder 5/16-18 x .561 50 74760624 Bolt Hex Hd 3/8-16 unc X 1-1/2 169 165581 Plate Fastening Lt 51 73680600 Nut Crownlock 3/8-16 Unc 170 173898 Keeper Belt TA 52 7368050	36					
38 165936 Pulley Idler Flat 159 165494 Hub Tapered Flange Shift Lt 39 74760648 Bolt Fin Hex 3/8-16unc X 3 161 72140406 Bolt Rdhd Sqnk 1/4-20 x 3/4 Gr 5 40 175461 Spacer Split Steel 162 73680400 Nut Crownlock 1/4-20 Unc 41 175556 Keeper Belt 163 74780416 Bolt Hex Fin 1/4-20 Unc x 1 Gr 5 42 19131312 Washer 13/32 X 13/16 X 12 Ga 164 19091010 Washer 5/8 x .281 x 10 Ga 47 127783 Pulley Idler V Groove Plastic 165 165623 Bracket Pivot Lever 48 154407 Bellcrank Clutch Grnd Drv Stl 166 166880 Screw 5/16-18 x 5/8 49 123205X Retainer Belt Style Spring 168 165492 Bolt Shoulder 5/16-18 x .561 50 74760624 Bolt Hex Hd 3/8-16 unc 170 173898 Keeper Belt TA 52 73680500 Nut Crownlock 5/16-18 Unc 171 17490608 Screw Thdrol 3/8-16 x 1/2 Ty-Tt 53 105710X Link Clutch 197 169613 Nyliner, Snap-In 55 105709X	37					
39 74760648 Bolt Fin Hex 3/8-16unc X 3 161 72140406 Bolt Rdhd Sqnk 1/4-20 x 3/4 Gr 5 40 175461 Spacer Split Steel 162 73680400 Nut Crownlock 1/4-20 Unc 41 175556 Keeper Belt 163 74780416 Bolt Hex Fin 1/4-20 Unc x 1 Gr 5 42 19131312 Washer 13/32 X 13/16 X 12 Ga 164 19091010 Washer 5/8 x .281 x 10 Ga 47 127783 Pulley Idler V Groove Plastic 165 165623 Bracket Pivot Lever 48 154407 Bellcrank Clutch Grnd Drv Stl 166 166880 Screw 5/16-18 x 5/8 49 123205X Retainer Belt Style Spring 168 165492 Bolt Shoulder 5/16-18 x .561 50 74760624 Bolt Hex Hd 3/8-16 unc 170 173898 Keeper Belt TA 52 73680500 Nut Crownlock 5/16-18 Unc 171 17490608 Screw Thdrol 3/8-16 x 1/2 Ty-Tt 53 105710X Link Clutch 197 169613 Nyliner, Snap-In 55 105709X Spring Return Clutch 6 75 198						
40 175461 Spacer Split Steel 162 73680400 Nut Crownlock 1/4-20 Unc 41 175556 Keeper Belt 163 74780416 Bolt Hex Fin 1/4-20 Unc x 1 Gr 5 42 19131312 Washer 13/32 X 13/16 X 12 Ga 164 19091010 Washer 5/8 x .281 x 10 Ga 47 127783 Pulley Idler V Groove Plastic 165 165623 Bracket Pivot Lever 48 154407 Bellcrank Clutch Grnd Drv Stl 166 166880 Screw 5/16-18 x 5/8 49 123205X Retainer Belt Style Spring 168 165492 Bolt Shoulder 5/16-18 x .561 50 74760624 Bolt Hex Hd 3/8-16 unc X 1-1/2 169 165581 Plate Fastening Lt 51 73680600 Nut Crownlock 3/8-16 Unc 170 173898 Keeper Belt TA 52 73680500 Nut Crownlock 5/16-18 Unc 171 17490608 Screw Thdrol 3/8-16 x 1/2 Ty-Tt 53 105710X Link Clutch 197 169613 Nyliner, Snap-In 55 105709X Spring Return Clutch 6 75 198 169593 Washer, Nylon 56 74760620 Bolt Fi						
41 175556 Keeper Belt 163 74780416 Bolt Hex Fin 1/4-20 Unc x 1 Gr 5 42 19131312 Washer 13/32 X 13/16 X 12 Ga 164 19091010 Washer 5/8 x .281 x 10 Ga 47 127783 Pulley Idler V Groove Plastic 165 165623 Bracket Pivot Lever 48 154407 Bellcrank Clutch Grnd Drv Stl 166 166880 Screw 5/16-18 x 5/8 49 123205X Retainer Belt Style Spring 168 165492 Bolt Shoulder 5/16-18 x .561 50 74760624 Bolt Hex Hd 3/8-16unc X 1-1/2 169 165581 Plate Fastening Lt 51 73680600 Nut Crownlock 3/8-16 Unc 170 173898 Keeper Belt TA 52 73680500 Nut Crownlock 5/16-18 Unc 171 17490608 Screw Thdrol 3/8-16 x 1/2 Ty-Tt 53 105710X Link Clutch 197 169613 Nyliner, Snap-In 55 105709X Spring Return Clutch 6 75 198 169593 Washer, Nylon 56 74760620 Bolt Fin Hex 3/8-16 X 1/4 202 72110614 Bolt, Carriage 3/8-16 Unc x 1-3/4 Gr 5 57 130801 <td></td> <td></td> <td></td> <td></td> <td></td> <td></td>						
42 19131312 Washer 13/32 X 13/16 X 12 Ga 164 19091010 Washer 5/8 x .281 x 10 Ga 47 127783 Pulley Idler V Groove Plastic 165 165623 Bracket Pivot Lever 48 154407 Bellcrank Clutch Grnd Drv Stl 166 166880 Screw 5/16-18 x 5/8 49 123205X Retainer Belt Style Spring 168 165492 Bolt Shoulder 5/16-18 x .561 50 74760624 Bolt Hex Hd 3/8-16 unc X 1-1/2 169 165581 Plate Fastening Lt 51 73680600 Nut Crownlock 3/8-16 Unc 170 173898 Keeper Belt TA 52 73680500 Nut Crownlock 5/16-18 Unc 171 17490608 Screw Thdrol 3/8-16 x 1/2 Ty-Tt 53 105710X Link Clutch 197 169613 Nyliner, Snap-In 55 105709X Spring Return Clutch 6 75 198 169593 Washer, Nylon 56 74760620 Bolt Fin Hex 3/8-16 X 1/4 202 72110614 Bolt, Carriage 3/8-16 Unc x 1-3/4 Gr 5 57 130801 V-Belt Ground Drive 95 25 NOTE: All component dimensions give in U.S. inches.		175556		163	74780416	Bolt Hex Fin 1/4-20 Unc x 1 Gr 5
47 127783 Pulley Idler V Groove Plastic 165 165623 Bracket Pivot Lever 48 154407 Bellcrank Clutch Grnd Drv Stl 166 166880 Screw 5/16-18 x 5/8 49 123205X Retainer Belt Style Spring 168 165492 Bolt Shoulder 5/16-18 x .561 50 74760624 Bolt Hex Hd 3/8-16 unc X 1-1/2 169 165581 Plate Fastening Lt 51 73680600 Nut Crownlock 3/8-16 Unc 170 173898 Keeper Belt TA 52 73680500 Nut Crownlock 5/16-18 Unc 171 17490608 Screw Thdrol 3/8-16 x 1/2 Ty-Tt 53 105710X Link Clutch 197 169613 Nyliner, Snap-In 55 105709X Spring Return Clutch 6 75 198 169593 Washer, Nylon 56 74760620 Bolt Fin Hex 3/8-16 X 1/4 202 72110614 Bolt, Carriage 3/8-16 Unc x 1-3/4 Gr 5 57 130801 V-Belt Ground Drive 95 25 59 169691 Keeper Belt Span Ctr NOTE: All component dimensions give in U.S. inches.		19131312		164	19091010	
49 123205X Retainer Belt Style Spring 168 165492 Bolt Shoulder 5/16-18 x .561 50 74760624 Bolt Hex Hd 3/8-16 unc X 1-1/2 169 165581 Plate Fastening Lt 51 73680600 Nut Crownlock 3/8-16 Unc 170 173898 Keeper Belt TA 52 73680500 Nut Crownlock 5/16-18 Unc 171 17490608 Screw Thdrol 3/8-16 x 1/2 Ty-Tt 53 105710X Link Clutch 197 169613 Nyliner, Snap-In 55 105709X Spring Return Clutch 6 75 198 169593 Washer, Nylon 56 74760620 Bolt Fin Hex 3/8-16 X 1/4 202 72110614 Bolt, Carriage 3/8-16 Unc x 1-3/4 Gr 5 57 130801 V-Belt Ground Drive 95 25 59 169691 Keeper Belt Span Ctr NOTE: All component dimensions give in U.S. inches.	47		Pulley Idler V Groove Plastic	165	165623	Bracket Pivot Lever
50 74760624 Bolt Hex Hd 3/8-16unc X 1-1/2 169 165581 Plate Fastening Lt 51 73680600 Nut Crownlock 3/8-16 Unc 170 173898 Keeper Belt TA 52 73680500 Nut Crownlock 5/16-18 Unc 171 17490608 Screw Thdrol 3/8-16 x 1/2 Ty-Tt 53 105710X Link Clutch 197 169613 Nyliner, Snap-In 55 105709X Spring Return Clutch 6 75 198 169593 Washer, Nylon 56 74760620 Bolt Fin Hex 3/8-16 X 1/4 202 72110614 Bolt, Carriage 3/8-16 Unc x 1-3/4 Gr 5 57 130801 V-Belt Ground Drive 95 25 59 169691 Keeper Belt Span Ctr NOTE: All component dimensions give in U.S. inches.	48	154407	Bellcrank Clutch Grnd Drv Stl	166	166880	Screw 5/16-18 x 5/8
51 73680600 Nut Crownlock 3/8-16 Unc 170 173898 Keeper Belt TA 52 73680500 Nut Crownlock 5/16-18 Unc 171 17490608 Screw Thdrol 3/8-16 x 1/2 Ty-Tt 53 105710X Link Clutch 197 169613 Nyliner, Snap-In 55 105709X Spring Return Clutch 6 75 198 169593 Washer, Nylon 56 74760620 Bolt Fin Hex 3/8-16 X 1/4 202 72110614 Bolt, Carriage 3/8-16 Unc x 1-3/4 Gr 5 57 130801 V-Belt Ground Drive 95 25 59 169691 Keeper Belt Span Ctr NOTE: All component dimensions give in U.S. inches.		123205X	Retainer Belt Style Spring		165492	
52 73680500 Nut Crownlock 5/16-18 Unc 171 17490608 Screw Thdrol 3/8-16 x 1/2 Ty-Tt 53 105710X Link Clutch 197 169613 Nyliner, Snap-In 55 105709X Spring Return Clutch 6 75 198 169593 Washer, Nylon 56 74760620 Bolt Fin Hex 3/8-16 X 1/4 202 72110614 Bolt, Carriage 3/8-16 Unc x 1-3/4 Gr 5 57 130801 V-Belt Ground Drive 95 25 59 169691 Keeper Belt Span Ctr NOTE: All component dimensions give in U.S. inches.		74760624	Bolt Hex Hd 3/8-16unc X 1-1/2		165581	Plate Fastening Lt
53 105710X Link Clutch 197 169613 Nyliner, Snap-In 55 105709X Spring Return Clutch 6 75 198 169593 Washer, Nylon 56 74760620 Bolt Fin Hex 3/8-16 X 1/4 202 72110614 Bolt, Carriage 3/8-16 Unc x 1-3/4 Gr 5 57 130801 V-Belt Ground Drive 95 25 59 169691 Keeper Belt Span Ctr NOTE: All component dimensions give in U.S. inches.	51			170		
55 105709X Spring Return Clutch 6 75 198 169593 Washer, Nylon 56 74760620 Bolt Fin Hex 3/8-16 X 1/4 202 72110614 Bolt, Carriage 3/8-16 Unc x 1-3/4 Gr 5 57 130801 V-Belt Ground Drive 95 25 59 169691 Keeper Belt Span Ctr NOTE: All component dimensions give in U.S. inches.			Nut Crownlock 5/16-18 Unc			
56 74760620 Bolt Fin Hex 3/8-16 X 1/4 202 72110614 Bolt, Carriage 3/8-16 Unc x 1-3/4 Gr 5 57 130801 V-Belt Ground Drive 95 25 59 169691 Keeper Belt Span Ctr NOTE: All component dimensions give in U.S. inches.						
57 130801 V-Belt Ground Drive 95 25 59 169691 Keeper Belt Span Ctr NOTE: All component dimensions give in U.S. inches.						
59 169691 Keeper Belt Span Ctr NOTE: All component dimensions give in U.S. inches.				202	72110614	Bolt, Carriage 3/8-16 Unc x 1-3/4 Gr 5
THE TAIL COMPONENT AND COMPONENT OF THE COMPONENT COMPON						
61 1/060612 Screw I hdrol 3/8-16x3/4 1 inch = 25.4 mm.				NOTE	: All compor	nent dimensions give in U.S. inches.
	61	17060612	Screw I hdrol 3/8-16x3/4		1 inch = 25	.4 mm.

TRACTOR - - MODEL NUMBER WZLT1236A

STEERING ASSEMBLY



TRACTOR - - MODEL NUMBER WZLT1236A

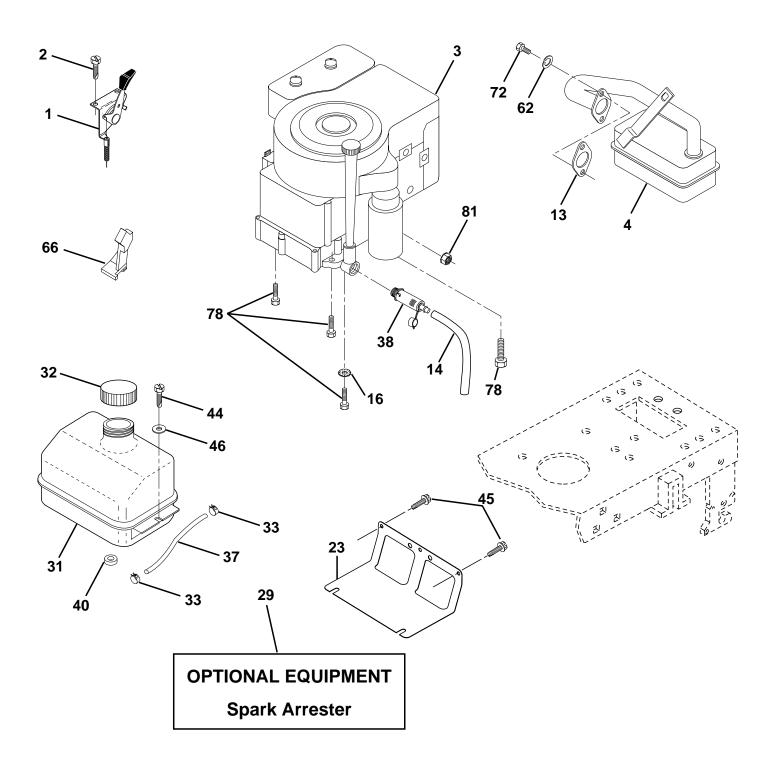
STEERING ASSEMBLY

KEY NO.	PART NO.	DESCRIPTION
1	140044X428	Wheel Steering Blk
2	154427	Axle Asm Fr LT W/gzks 38/42
3	169840	Spindle Asm LH
4 5	169839	Spindle Asm RH
6	6266H 121748X	Bearing Race Thrust Harden Washer 25/32 X 1-5/8 X 16 Ga
7	19272016	Washer 27/32 X 1-1/4 X 16 Ga
8	12000029	Ring Klip #t5304-75
9	3366R	Bearing Col Strg Blk
10	175121	Link Drag
11	10040600	Washer Lock Hvy Hlcl Spr 3/8
13	136518	Bearing Axle
15	145212	Nut Lock Flange
17	175156	Shaft Asm Strg Private Label
26	126847X	Bushing Link Drag Blk LR
28	19131416	Washer 13/32 X 7/8 X 16 Ga
29 30	17060612 76020412	Screw 3/8-16x3/4 Pin Cotter 1/8 X 3/4 Cad
32	130465	Rod Tie Wire Form 1975 Mech
36	155099	Bushing Strg
37	152927	ScrewTT #10-32 X 5 X 3/8 Flange
38	140045X428	Cap Strg Wh AYP P/L
39	19133812	Washer 13/32 X 2-3/8 X 12 Ga
40	7810H	Nut Lock Center 3/8-24unf
41	100711L	Adaptor Wheel Strg 758/753 ID
42	145054X428	Boot Steering
43 44	121749X	Washer 25/32 X 1 1/4 X 16 Ga
44 46	153720 121232X	Shaft Extention Steering Cap Spindle Fr Top Blk
47	6855M	Fitting Grease
51	73800500	Nut Lock Hex w/Ins 5/16-18
54	74780520	Bolt Fin Hex 5/16-18 Unc x 1-1/4
63	74780616	Bolt Fin Hex 3/8-16 x 1 Gr. 5
65	160367	Spacer Axle
67	72140618	Bolt Rdhd 3/8-16 x 2-1/4
68	169827	Brace Axle
71	175146	Steering Asm LT/STL
82 85	169835 133835	Bracket, Susp. Chassis, Front Fastener, Christmas Tree
88	175118	Bolt Shoulder 5/16-18 Unc
89	17060616	Screw 3/8-16 x 1-1/2
90	19211616	Washer 21/32 x 1 x 16 Ga.
91	124210X	Clip Steering Black

NOTE: All component dimensions given in U.S. inches. 1 inch = 25.4 mm.

TRACTOR - - MODEL NUMBER WZLT1236A

ENGINE



TRACTOR - - MODEL NUMBER WZLT1236A

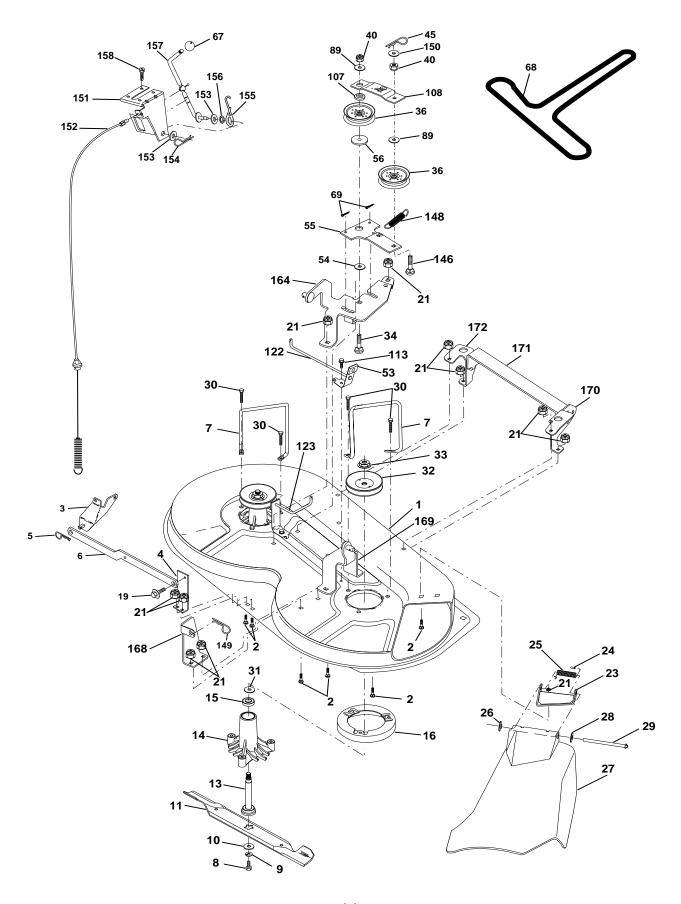
ENGINE

KEY NO.	PART NO.	DESCRIPTION
1	170865	Control Th/ch Flag
2	17720410	Screw Hex Thd Cut 1/4-20x5/8 T
3		Engine, Briggs Model 289707 Order Parts From Engine Manufacturer
4	137352	Muffler LT B&S 14HP IC OHV
13	165291	Gasket Eng
14	148456	Tube Drain Oil Easy
16	11050600	Washer Lock Ext Tooth 3/8
23	169837	Shield Brn/Dbr Guard
29	137180	Kit Spark Arrestor (Flat Scrn)
31	109202X	Tank Fuel Front
32	140527	Cap Asm Fuel W/sym Vented
33	123487X	Clamp Hose Black
37	137040	Line Fuel 20"
38	148315	Plug Drain Oil Easy
40	124028X	Bushing Snap Nyl Blk Fuel Line
44	17670412	Screw Hexwsh Thdrol 1/4-20x3/4
45	17000612	Screw Hxwsh 3/8-16 x 3/4 BD
46	19091416	Washer 9/32 X 7/8 X 16 Ga
62	10040500	Washer Lock Hvy Hlcl Spr 5/16
66	127951	Stop Throttle 3000 RPM
72 70	71070512	Screw Hexhd Cap 5/16-18x 3/4
78	17060620	Screw Thdrol 3/8-16x1-1/4 TYTT
81	73510400	Nut Flange 1/4-20 Starter Nut

NOTE: All component dimensions given in U.S. inches. 1 inch = 25.4 mm.

TRACTOR - - MODEL NUMBER WZLT1236A

MOWER DECK



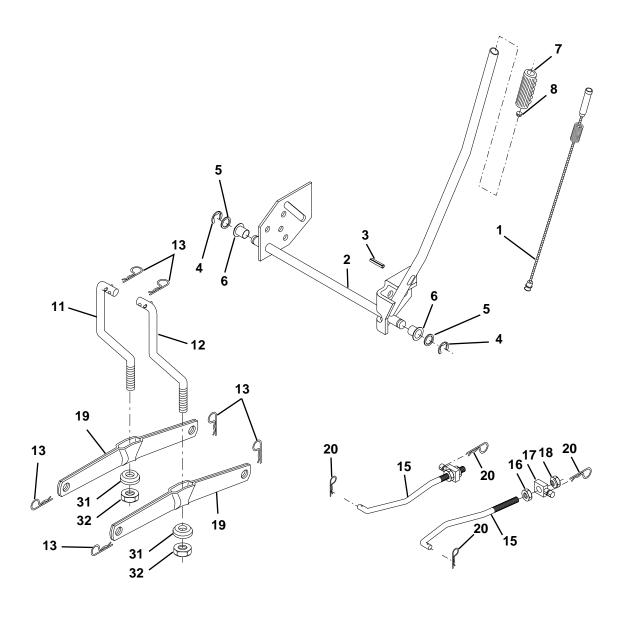
TRACTOR - - MODEL NUMBER WZLT1236A

MOWER DECK

KEY NO.	PART NO.	DESCRIPTION	KEY NO.	PART NO.	DESCRIPTION
1	174595	Mower Deck Assembly	67	106932X	Knob Round
2	72140506	Bolt	68	174978	V-Belt
3	138017	Bracket Assembly, Sway Bar, Front	69	76020312	Pin cotter 3/32 x 3/4 Cad
4	175654	Bracket Sway Bar	89	19131612	Washer 13/32 x 1 x 12 Ga.
5	4939M	Retainer Spring	107	133502	Spacer Arm Idler Upr Hdw
6	130832	Arm, Suspension	108	133503	Stiffener Arm Idler Üpper
7	140608	Keeper Belt Lh	113	17490508	Screw Thdrol 5/16-18 x 1/2
8	850857	Bolt, Hex 3/8-24 x 1.25 Gr. 8	122	174505	Rod Brake Mandrel Lh
9	10030600	Washer, Lock	123	174504	Rod Brake Mandrel Rh
10	140296	Washer, Hardened	146	165891	Bolt Carriage Idler
11	138496	Blade	147	131335	Spring Extension
13	137645	Shaft Assembly, Mandrel, Vented	149	165898	Retainer Spring Yellow Zinc
4.4	400774	(Includes Key Number 12)	150	19091216	Washer 9/32 x 3/4 x 16 Ga.
14	128774	Housing, Mandrel, Vented	151	169670	Bracket Clutch
15	110485X	Bearing, Ball, Mandrel	152	176079	Cable Clutch
16	140329	Stripper, Vented Mower Deck	153	169674	Washer Flat 3/8" Type B
19	132827	Bolt, Shoulder	154	169675	Spring Retainer
21	73680500	Nut Crownlock 5/16-18 UNC	155	169671	Spring Retention Lever
23	136631	Bracket, Deflector	156	169672	Spacer
24	105304X	Cap, Sleeve	157	169669	Rod Clutch
25	123713X	Spring, Torsion, Deflector	158	17720410	Screw Hex Thd Cut 1/4-20 x 5/8
26	110452X	Nut, Push	164	174976	Idler Asm Support & Susp. 36"
27	175028X428	Shield, Deflector	168	172377	Bracket Deck Cable 36"
28	19111016	Washer 11/32 x 5/8 x 16 Ga.	169	174977	Bracket Asm Suspension Rh
29	121980X	Rod, Hinge	170	172359	Bracket Suspension Rf
30	157722	Screw Thdrol Washer Head	171	165237	Brace Support Susp. Frt. CRD/36"
31	129963	Washer, Spacer	172	172355	Bracket Suspension Lf
32	153531	Pulley, Mandrel		130794	Mandrel Assembly (Includes Key
33	137266	Nut, Toplock, Flanged		475054	Numbers 8-10, 12-15, 31 and 32)
34	72110614	Bolt		175254	Mower Deck, Complete (Standard
36	131494	Pulley, Idler, Flat			Deck, Order Separately Mulcher
40	73680600	Nut Crownlock 3/8-16 UNC			Plate and Gauge Wheel
45 50	4497H	Retainer			Components, Key Nos. 101-106 and
53	130840	Brake Asm Mower Vented			111-121)
54	133943	Washer, Hardened	NOTI	F: All compo	nent dimensions given in U.S. inches
55	133840	Arm, Idler	.,011	1 inch = 2	5 4 mm
56	165723	Spacer, Retainer			······

TRACTOR - - MODEL NUMBER WZLT1236A

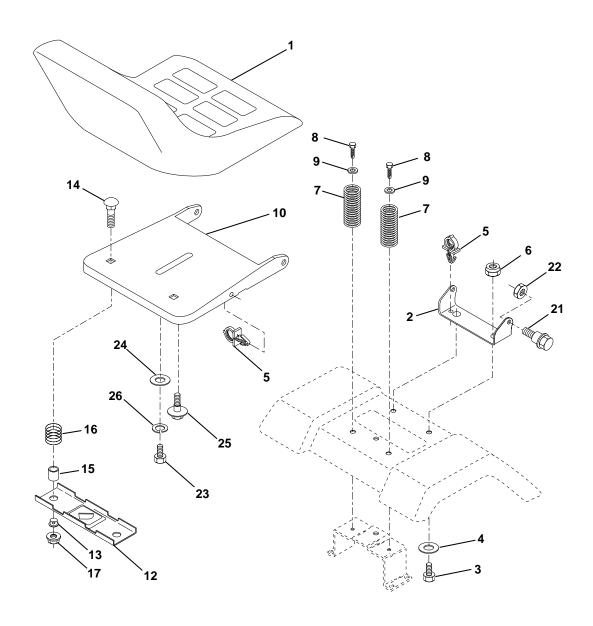
LIFT



KEY NO.	PART NO.	DESCRIPTION	KEY NO.	PART NO.	DESCRIPTION
1	159460		13	4939M	
1		Wire Asm Inner/Sprg w/plunger	_		Retainer Spring
2	159471	Shaft Asm Lift	15	173288	Link Front
3	105767X	Pin Groove	16	73350800	Nut Jam Hex 1/2-13 Unc
4	12000002	E Ring #5133-62	17	130171	Trunnion Blk Zinc
5	19211621	Washer 21/32 X 1 x 21 Ga	18	73800800	Nut Lock W/wsh 1/2-13 Unc
6	120183X	Bearing Nylon	19	139868	Arm Suspension Rear
7	109413X	Grip Handle Bicycle Matte Blk	20	163552	Retainer Spring
8	124526X	Button Plunger	31	169865	Bearing Pvt. Lift
11	139865	Link Lift LH	32	73540600	Nut Crownlock 3/8-24
12	139866	Link Lift RH	NOT	E: All compor 1 inch = 25	nent dimensions given in U.S. inches 5.4 mm

TRACTOR - - MODEL NUMBER WZLT1236A

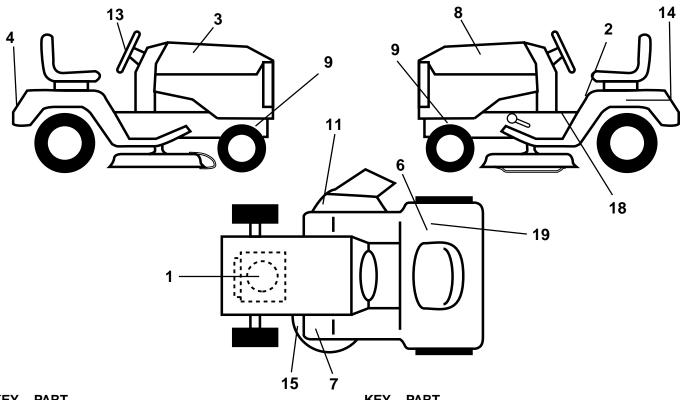
SEAT ASSEMBLY



KEY NO.	PART NO.	DESCRIPTION	KEY NO.	PART NO.	DESCRIPTION
1	127426X	Seat	14	72050412	Bolt Rdhd Sht Nk 1/4-20 x 1-1/2
2	140551	Bracket Pivot Seat	15	134300	Spacer Split
3	71110616	Bolt Hex 3/8 - 16 x 1 Blk	16	121250X	Spring Cprsn
4	19131610	Washer 13/32 x 1"	17	123976X	Nut Lock 1/4 Lge Flg Gr 5 Zinc
5	145006	Clip Push-In	21	171852	Bolt Shoulder 5/16-18 UNC-2A BD
6	73800600	Locknut, Hex W/Ins 3/8 - 16 Unc	22	73800500	Locknut, Crown 5/16-18 UNC
7	124181X	Spring Seat Cprsn 2 250 Blk Zi	23	71110814	Bolt Hex Black
8	17000616	Screw Thdrol 3/8-16 x .5	24	19171912	Washer 17/32 x 1-3/16 x 12 Ga
9	19131614	Washer 13/32 x 1 x 14 Ga	25	127018X	Bolt Shoulder 5/16-18 x 62
10	174894	Pan Seat	26	10040800	Washer Lock Hvy Hlcl Spr 1/2
12 13	121246X 121248X	Bracket Mounting Switch Bushing Snap Blk Nyl 50 Id	NOTE	: All compone 1 inch = 25.	ent dimensions given in U.S. inches 4 mm

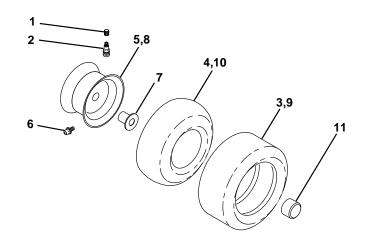
TRACTOR - - MODEL NUMBER WZLT1236A

DECALS



KEY	PART		KEY	PART	
NO.	NO.	DESCRIPTION	NO.	NO.	DESCRIPTION
1	170832	Decal Engine	14	145005	Decal Battery Dan/Poi/P/L
2	145498	Decal Read Owners Manual Syms			Symbols
3	176004	Decal Hood RH	15	136832	Decal V-Belt Sch
4	172175	Decal Hood/Fender	18	140837	Decal Saddle Brake Parking
6	145437	Decal Europe Stand CE	19	126187X	Decal 100 DBA
7	159737	Decal Brake/Clutch Symbol LT		133671	Pad Footrest
8	176005	Decal Hood LH		138311	Decal Handle LFT Height Adj
9	159736	Decal Chassis Hot Muffler		162598	Decal Drawbar Load Limit
11	145494	Decal Mower Cutfinger Symbol		176164	Manual Operator's (European)
13	167108	Decal Wheel Steering		176165	Manual Parts

WHEELS & TIRES



KEY NO.	PART No.	DESCRIPTION
1	59192	Cap Valve Tire
2	65139	Stem Valve
3	106222X	Tire F Ts 15 X 6 0 - 6 Service
4	59904	Tube Front (Service Item Only)
5	106732X427	Rim Asm 6" (front White Service)
6	278H	Fitting Grease (Front Wheel Only)
7	9040H	Bearing Flange (Front Wheel Only)
8	106108X427	Rim Asm 8" (rear White Service)
9	124635X	Tire R Ts 18 x 8.5-8 C Service
10	7152J	Tube Rear (Service Item Only)
11	104757X428	Cap Axle Blk 1 50 X 1 00
	144334	Sealant, Tire (10 oz. Tube)

NOTE: All component dimensions given in U.S. inches 1 inch = 25.4 mm.



SERVICE POLICY



TECUMSEH

Issued January 1980 Revised January 1991

WARRANTY

TECUMSEH

LIMITED WARRANTIES FOR NEW PEERLESS GEAR POWER TRAIN COMPONENTS

A. Products Warranted

Peerless Gear and Machine Division of Tecumseh Products Company ("Tecumseh"), subject to the limitations contained below, will, at its option, repair or replace, without charge for parts or labor only, any part of a new Power Train Component (which as used herein means and includes the transaxle, gear box, transmission, differential and right angle drives, and any part of the Power Train Component), EXCEPT any new Power Train Component incorporated in equipment used for commercial or rental purposes, which is found upon examination by any Tecumseh Authorized Service Outlet or by Tecumseh's factory in Grafton, Wisconsin, to be DEFECTIVE IN MATERIAL AND/OR WORKMANSHIP if received by Tecumseh or a Tecumseh Authorized Service Outlet for such examination within TWO YEARS from the date of sale to the original consumer purchaser of Peerless Series 820, 900, 910, 915, 920, 930 transaxles and Series 1100 angle drive and ONE YEAR for all other Peerless products. New Power Train Components incorporated in equipment used for commercial purposes are warranted in the same manner and to the same extent EXCEPT such Power Train Components are warranted for NINETY (90) DAYS ONLY, and must be received by Tecumseh or by a Tecumseh Authorized Service Outlet for such examination within 90 days from the date of sale to the original purchaser. New Power Train Components Incorporated in equipment used for rental purposes are warranted in the same manner and to the same extent EXCEPT such Power Train Components are warranted for THIRTY (30) DAYS ONLY, and must be received by Tecumseh or a Tecumseh Authorized Service Outlet within 30 days from the date of sale to the original purchaser.

B. Products And Items Not Warranted

- 1. Alterations or Modifications of Power Train Components.
- 2. Accidents, Normal Maintenance, Failure to follow the Original Equipment Manufacturer's Manual.

This warranty covers only parts of new Power Train Components which are found upon examination to be defective in material or workmanship as delivered to the original purchaser. This warranty does not cover defects caused by depreciation or damage caused by normal wear, accidents, improper maintenance, improper use or abuse of the product, failure to follow the instructions contained in an Instruction Manual for the operation of the Power Train Component and parts. The cost of normal maintenance and replacement of service items which are not defective shall be paid for by the original purchaser.

C. Securing Warranty Service

Warranty service can be arranged for by contacting either a Tecumseh Authorized Service Outlet (any Tecumseh Registered Service Dealer, Tecumseh Authorized Service Distributor, or Tecumseh Central Warehouse Distributor) or by contacting Tecumseh, c/o Service Manager, Engine and Transmission Group Service Division, 900 North Street, Grafton, Wisconsin 53024. Warranty service can only be performed by a Tecumseh Authorized Service Outlet or by Tecumseh at its factory in Grafton, Wisconsin. At the time of requesting warranty service, evidence must be presented of the date of sale to the original purchaser. The purchaser shall pay any charges for making service calls and/or for transporting the product to and from the place where the inspection and/or warranty work is performed. The purchaser shall be responsible for any damage or loss incurred in connection with the transportation of Power Train Components and/or part(s) of the Power Train Components submitted for inspection and/or warranty work.

D. Limitation of Damages and Implied Warranties

The foregoing EXPRESSED WARRANTY IS IN LIEU OF ALL OTHER EXPRESS WARRANTIES. Neither Tecumseh nor any of its affiliates makes any warranties, representations or promises, written or oral, as to the quality of the Power Train Component or any of its parts, other than as set forth herein.

ANY IMPLIED WARRANTY OF MERCHANTABILITY OR FITNESS FOR A PARTICULAR PURPOSE, TO THE EXTENT THAT EITHER MAY APPLY TO ANY PART(S) OF POWER TRAIN COMPONENTS, SHALL BE LIMITED IN DURATION TO THE PERIODS OF THE EXPRESSED WARRANTIES DEFINED IN PARAGRAPH A HEREOF. IN NO EVENT WILL TECUMSEH BE LIABLE FOR ANY INCIDENTAL, CONSEQUENTIAL OR SPECIAL DAMAGES AND/OR EXPENSES. Some states do not allow limitations on how long an implied warranty lasts or the exclusion or limitation of incidental or consequential damages, so the above limitation(s) or exclusion(s) may not apply to you. This warranty gives you specific legal rights and you may also have other legal rights which vary from state to state.

E. No Dealer Warranty

Tecumseh neither assumes nor authorizes any other person, natural or corporate, to assume for Tecumseh any other obligations or liabilities in connection with or with respect to any part(s) of a Power Train Component. The seller or dealer of part(s) of a Power Train Component has no authority, whatsoever, to make any representations or promises on behalf of Tecumseh or to modify the terms or limitations of Tecumseh's warranty in any way.

LIMITED WARRANTY

The Manufacturer warrants to the original consumer purchaser that this product as manufactured is free from defects in materials and workmanship. For a period of one (1) year from date of purchase by the original consumer purchaser, we will repair or replace, at our option, without charge for parts or labor incurred in replacing parts, any part which we find to be defective due to materials or workmanship. This Warranty is subject to the following limitations and exclusions.

- 1. This warranty does not apply to the engine. Please contact your nearest dealer where they will send the machine to the engine manufacturer.
- Transportation charges for the movement of any power equipment unit or attachment are the responsibility of the purchaser. Transportation charges for any parts submitted for replacement under this warranty must be paid by the purchaser unless such return is requested by your dealer.
- 3. Battery Warranty: On products equipped with a Battery, we will replace, without charge to you, any battery which we find to be defective in manufacture, during the first ninety (90) days of ownership. After ninety (90) days, we will exchange the Battery, charging you 1/12 of the price of a new Battery for each full month from the date of the original sale. Battery must be maintained in accordance with the instructions furnished.
- 4. The Warranty period for any products used for rental or commercial purposes is limited to 90 days from the date of original purchase.
- 5. This Warranty applies only to products which have been properly assembled, adjusted, operated, and maintained in accordance with the instructions furnished. This Warranty does not apply to any product which has been subjected to alteration, misuse, abuse, improper assembly or installation, delivery damage, or to normal wear of the product.
- Exclusions: Excluded from this Warranty are belts, blades, blade adapters, normal wear, normal adjustments, standard hardware and normal maintenance.
- 7. In case of any problem within the boundaries of this warranty, contact the nearest department store, indicate the model number, serial number and the date of purchase of your machine. This warranty does not apply to accidental damages. All implicit warranties are limited to the same time frames. Or contact:

E.M. Services 54 Rue Lambrechts 92400 Courbevoie France Telephone: (1) 46678078 Fax: (1) 46678095

THIS WARRANTY DOES NOT APPLY TO INCIDENTAL OR CONSEQUENTIAL DAMAGES. ANY IMPLIED WARRANTIES ARE LIMITED TO THE SAME TIME PERIODS STATED HEREIN.

