

REPAIR PARTS MANUAL MODEL NO. Y12542G Lawn Tractor



167976 Rev. 1 1.28.99 JH PRINTED IN U.S.A.

HOW TO USE THIS MANUAL

This manual is designed to provide the customer with a means to identify the parts on his/her tractor when ordering repair parts. The illustrations may or may not represent the actual assemblies; therefore, it is not recommended to use this manual as a guide to assemble or disassemble the tractor. Some hardware and parts are drawn larger in order to more readily identify them.

Each tractor has its own model number.

The model number for your tractor can be found on the fender under the seat.

When ordering parts, always give the following information:

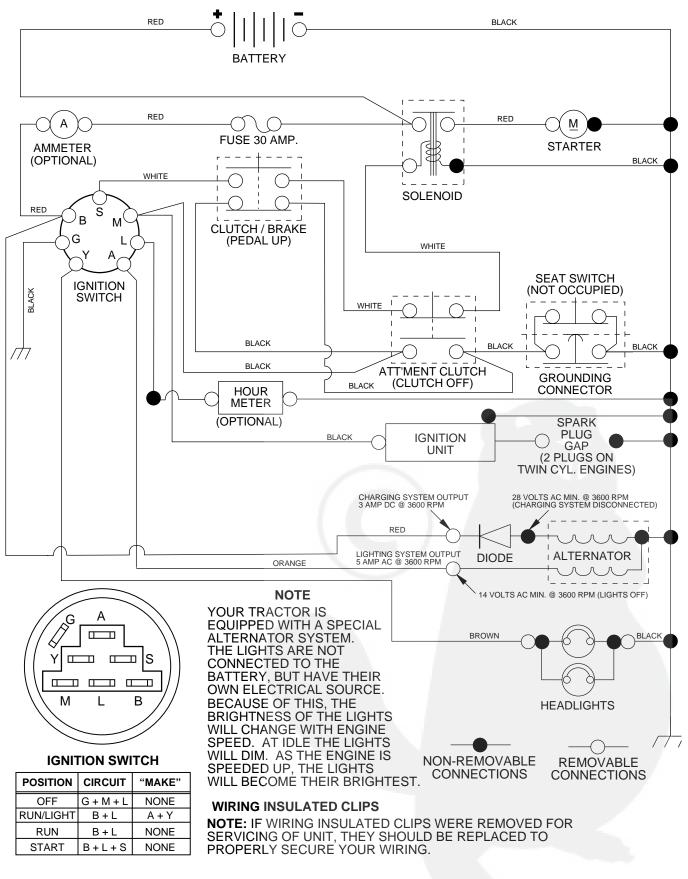
- Product "Lawn Tractor"
- Model Number "Y12542G"
- Part Number
- Part Description

TABLE OF CONTENTS

SCHEMATIC	
ELECTRICAL	4-5
CHASSIS	6-7
DRIVE	
STEERING WHEEL	
ENGINE	
SEAT / DECALS	
MOWER LIFT ASSEMBLY	
MOWER DECK	

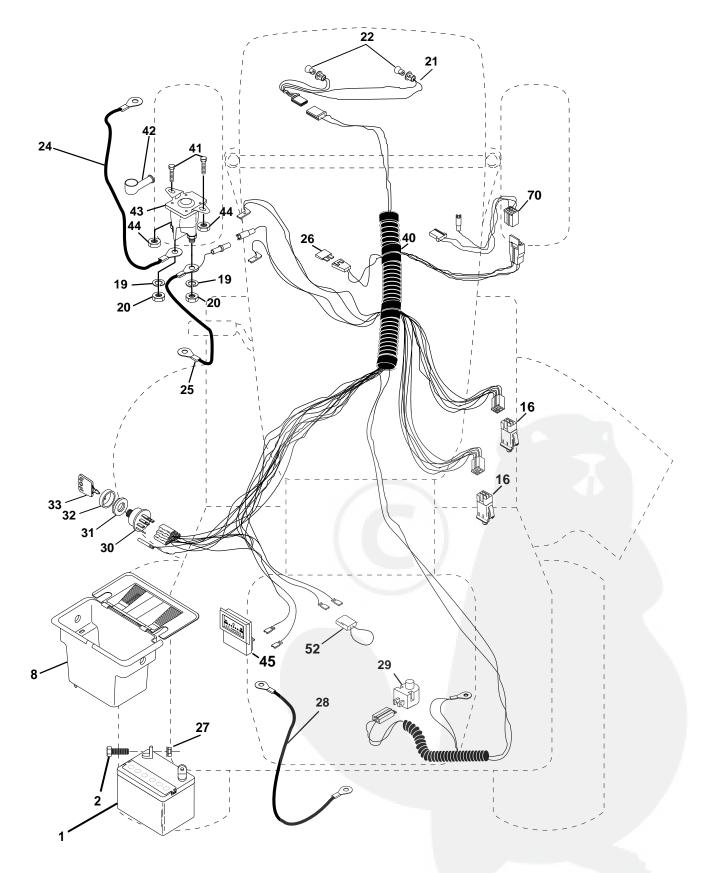
TRACTOR - - MODEL NUMBER Y12542G

SCHEMATIC



TRACTOR - - MODEL NUMBER Y12542G

ELECTRICAL



4

TRACTOR - - MODEL NUMBER Y12542G

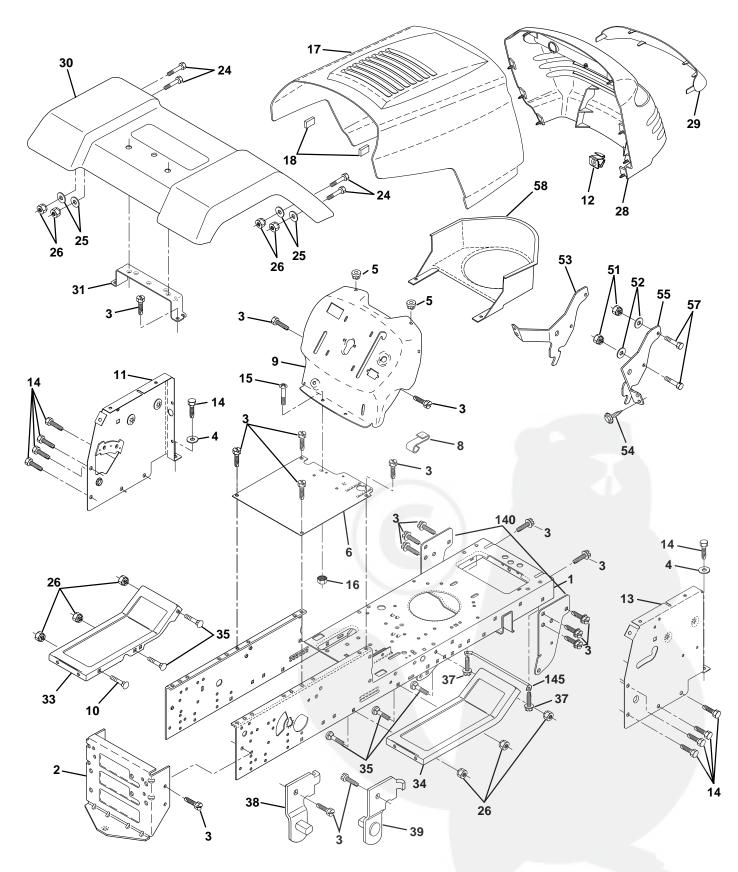
ELECTRICAL

KEY NO.	PART NO.	DESCRIPTION
NO. 1 2 8 16 19 20 21 22 24 25 26 27 28 29 30 31 32 33		Battery 12 Volt 25 Amp Bolt Hex Hd 1/4-20unc X 3/4 Case Battery Switch Interlock Push-In
41	71110408 131563	Bolt Blk Fin Hex 1/4-20 x 1/2 Cover Terminal Red
44	145673 73640400	Solenoid Nut Keps Hex 1/4-20 Unc
45 52 70	121433X 141940 166658	Ammeter Rectangular 6 Amp Protection Wire Loop Harness Eng Briggs/Tec Dual

NOTE: All component dimensions give in U.S. inches 1 inch = 25.4 mm.

TRACTOR - - MODEL NUMBER Y12542G

CHASSIS AND ENCLOSURES



TRACTOR - - MODEL NUMBER Y12542G

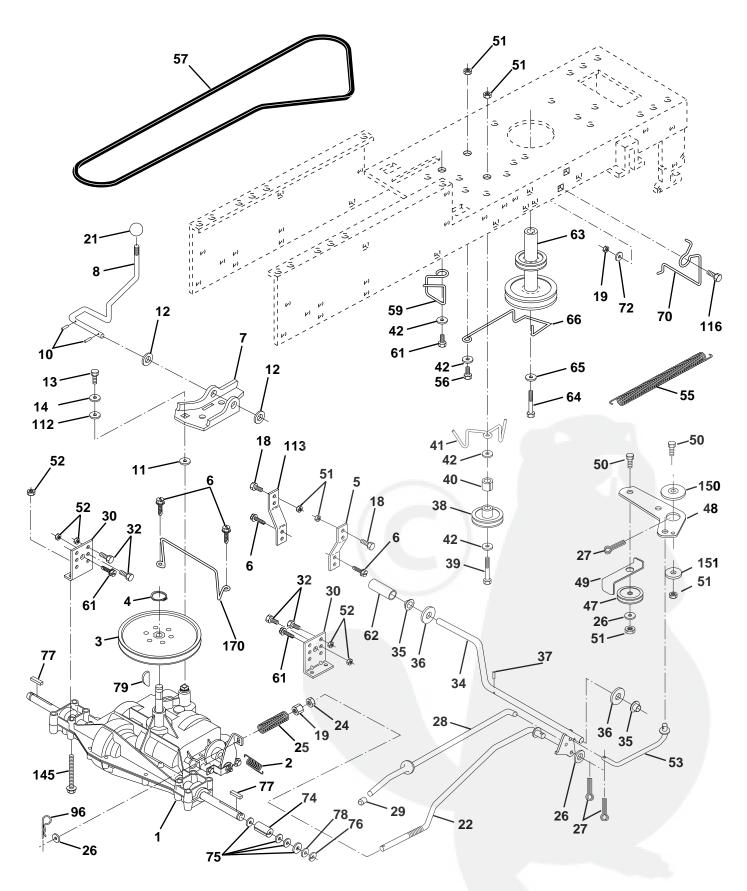
CHASSIS AND ENCLOSURES

PART NO.	DESCRIPTION
165480 140356 17490612 19131216 155272 155924X012 155138 161938X012 72140608 155927 145660 155934X010 17490608 74180512 73510500 159639X505 126938X 74780616 19131312 73800600 157373 140273X599 157584X505 136619 145244X505 145243X505 72110606 17490508 139886 139887 73800400 19091416	Chassis Stamping Drawbar, Stretch Screw Thdrol 3/8-16x3/4 Ty-tt Washer 13/32 x 3/4 x 16 Ga. Bumper Hood/Dash Saddle Clip Retainer Slide-On Dash Private Label Metal Bolt Carriage 3/8-16 x 1 Panel Pnt Dash Lh Clip Tinnerman Grille P/L Panel Dash Rh Silkscreen Screw Thdrol 3/8-16x1/2 Ty-tt Screw Mach Trhd 5/16-18 x 3/4 Nut Keps 5/16-18 Unc Hood Paint Steel Private Label Bumper Hood Bolt Fin Hex 3/8-16unc X 1 Gr. 5 Washer 13/32 X 13/16 X 12 Ga Nut Lock Hex W/Ins 3/8-16 Unc Grille Private Label Lens Grille Private Label Fender Pnt Bracket Fender Footrest Pnt Lh Footrest Pnt Rh Bolt Rdhd Sht Sqnk 3/8-16 X3/4 Screw Thdrol 5/16-18 x 1/2 Bracket, Asm. Pivot, R.H., Mower Rear Bracket, Asm. Pivot, R.H., Mower Rear Nut Lock Hex W/Ins 1/4-20 Washer 9/32 x 7/8 x 16 Ga. Bracket, Grille, LH
161464 144696 74780412 150127	Screw Hex Wshd 8-18 x 7/8 Bracket, Grille, RH Bolt Hex 1/4-20 x 3/4 Air Duct P/L Bracket Suspension Front Rod Pivot Chassis/Hood Plug Button Blk
	NO. 165480 140356 17490612 19131216 155272 155924X012 155138 161938X012 72140608 155927 145660 155934X010 17490608 74180512 73510500 159639X505 126938X 74780616 19131312 73800600 157373 140273X599 157584X505 136619 145244X505 145243X505 72110606 17490508 139886 139887 73800400 19091416 144697 161464 144696 74780412 150127 158418 156524

NOTE: All component dimensions given in U.S. inches 1 inch = 25.4 mm

TRACTOR - - MODEL NUMBER Y12542G

DRIVE



TRACTOR - - MODEL NUMBER Y12542G

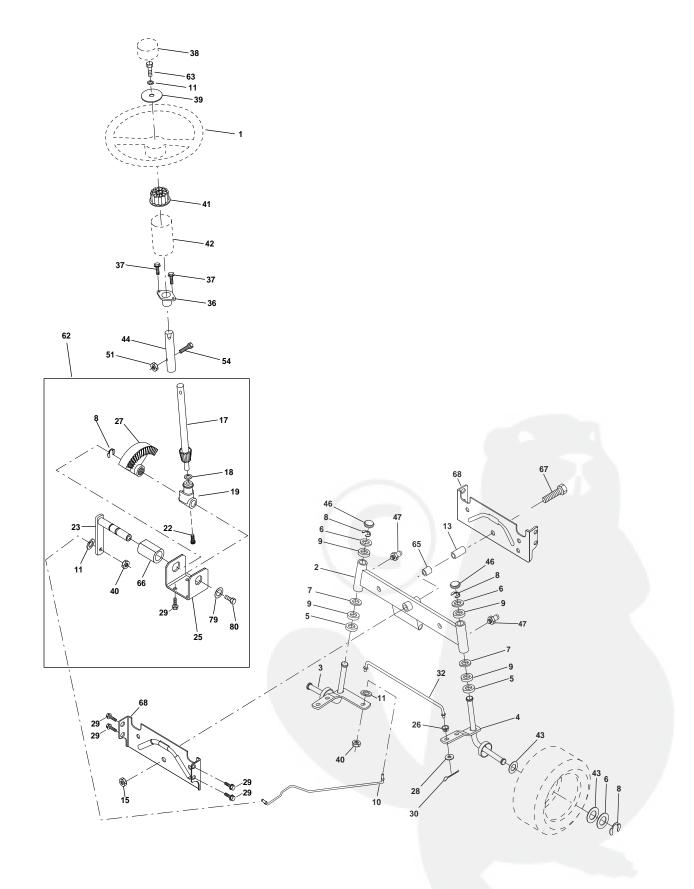
DRIVE

KEY NO.	PART NO.	DESCRIPTION	KEY NO.	PART NO.	DESCRIPTION
1		Transaxle, Peerless 206-545C Order Parts From Transaxle Manufacturer	42 47 48	19131312 127783 154407	Washer 13/32 X 13/16 X 12 Ga Pulley Idler V Groove Plastic Bellcrank Clutch
2	146682	Spring Return Brake T/a Zinc	49	123205X	Retainer Belt Style Spring
3	123666X	Pulley Transaxle 18" tires	50	74760624	Bolt Hex Hd 3/8-16unc X 1-1/2
4	12000028	Ring Retainer # 5100-62	51	73680600	Nut Crownlock 3/8-16 Unc
5	121520X	Strap Torque 30 Degrees	52	73680500	Nut Crownlock 5/16-18 Unc
6	17490512	Screw Thdrol 5/16-18 X 3/4 TYT	53	105710X	Link Clutch
7	162240	Plate Pnt Rod Shift T/a (blk)	55	105709X	Spring Return Clutch 6 75
8	131679	Rod Shifter	56	74760620	Bolt Fin Hx 3/8-16 X 1/4
10	76020416	Pin Cotter 1/8 X 1 Cad	57	130801	V-Belt Ground Drive 95 25
11	105701X	Washer Plate Shf 388 Sq Hole	59	140312	Keeper Belt Span Ctr
12	19151216	Washer 15/32 x 3/4 x 16 Ga.	61	17490612	Screw Thdrol 3/8-16x3/4 Ty-tt
13	74550412	Bolt 1/4-28 Unf Gr 8 W/Patch	62	8883R	Cover Pedal Blk Round
14	10040400	Washer Lock Hvy Helical 1/4	63	140186	Engine Pulley LT/YT
18	74780616	Bolt, Fin Hex 3/8-16 UNC x 1 Gr. 5	64	71170764	Bolt Hex
19	73800600	Nut Lock 3/8-16 Unc	65 66	10040700	Washer Lock Hvy HIcl Spr 7/16
21	106933X	Knob	66 70	154778	Keeper Belt Engine Foolproof
22	130804	Rod Brake Blk Zinc 26 840	70 72	134683 19132012	Guide Belt Mower Drive RH Washer 13/32 X 1-1/4 X 12 Ga
24	73350600	Nut Hex Jam 3/8-16 Unc	74	137057	Spacer Axle
25	106888X	Spring Rod Brake 2 00 Zinc	74	121749X	Washer 25/32 X 1 1/4 X 16 Ga
26	19131316	Washer 13/32 X 13/16 X 16 Ga	76	12000001	E-ring #5133-75
27	76020412	Pin Cotter 1/8 X 3/4 Cad	77	123583X	Key Square 2 0 X 1845/ 1865
28	145204	Rod Brake Parking LT/YT	78	121748X	Washer 25/32 X 1-5/8 X 16 Ga
29 30	71673 130807	Cap Brake Parking Black	79	2228M	Key Woodruff #9 3/16 x 3/4
32	74760512	Bracket Mtg Transaxle Bolt Hex Hd 5/16-18unc X 3/4	96	4497H	Retainer Spring
34	155071	Shaft Asm Pedal Foot		19091210	Washer 9/32 x 3/4 x 10 Ga
35	120183X	Bearing Nylon Blk 629 Id	113	127285X	Strap Torque LT
36	19211616	Washer 21/32 X 1 X 16 Ga		72110610	Bolt Rdhd Sq Neck 3/8-16 x 1.25
37	1572H	Pin Roll 3/16 X 1"		74490540	Bolt Hex Flghd 5/16-18 Gds
38	131494	Pulley Idler Flat	150	165850	Bushing Bellcrank Gd Drive
	74760644	Bolt Fin Hex 3/8-16unc X 2-3/4	151	19133210	Washer 13/32 x 2 x 10 Ga.
40	4470J	Spacer Split 395 X 59 Bzp	170	165849	Keeper Belt Transaxle Gd
41	165838	Keeper Belt Flat Idler	NOT	E: All compone	ent dimensions given in U.S. inches

NOTE: All component dimensions given in U.S. inches 1 inch = 25.4 mm

TRACTOR - - MODEL NUMBER Y12542G

STEERING WHEEL



TRACTOR - - MODEL NUMBER Y12542G

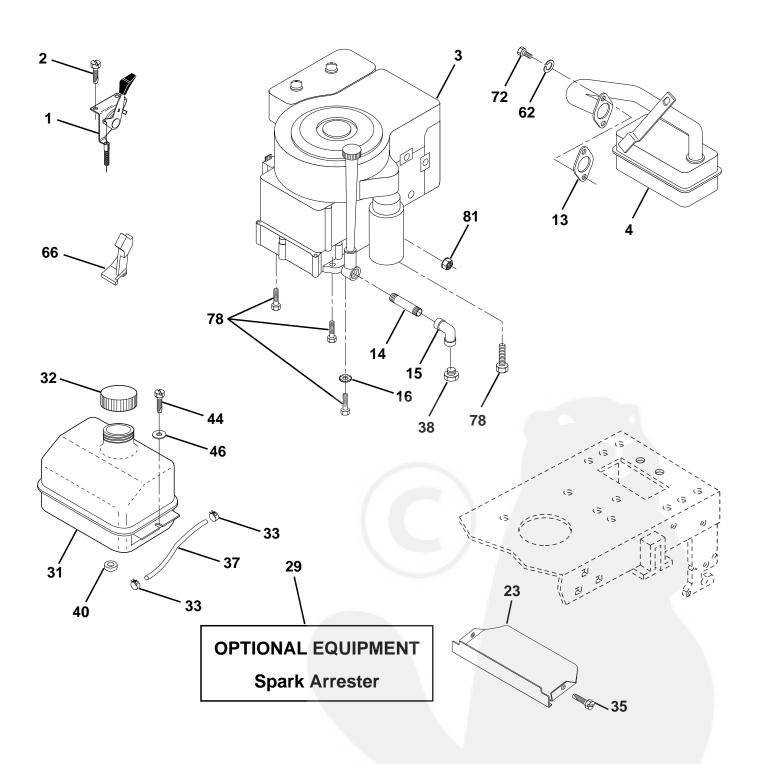
STEERING WHEEL

KEY NO.	PART NO.	DESCRIPTION
1	140044	Wheel Steering Blk
2 3	154427 156483	Axle Asm Fr LT W/gzks 38/42 Spindle Asm LH
4	157473	Spindle Asm RH
5	6266H	Bearing Race Thrust Harden
6	121748X	Washer 25/32 X 1-5/8 X 16 Ga
7	19272016	Washer 27/32 X 1-1/4 X 16 Ga
8 9	12000029 3366R	Ring Klip #t5304-75
10	156438	Bearing Col Strg Blk Link Drag Extended Stamped
11	10040600	Washer Lock Hvy Hicl Spr 3/8
13	154779	Bearing Axle
15	73901000	Nut Lock Flange 5/8-11 Unc
17 18	156546	Shaft Asm Strg Private Label
10	57079 160395	Washer Thrust 515x 750x 033 Support Shaft
22	165857	Screw Hex Wsh Hd Torx
23	165851	Shaft Asm Pittman
25	154406	Bracket Steering
26	126847X	Bushing Link Drag Blk LR
27 28	136874 19131416	Gear Sector Washer 13/32 X 7/8 X 16 Ga
29	17490612	Screw Thdrol 3/8-16x3/4 Ty-tt
30	76020412	Pin Cotter 1/8 X 3/4 Cad
32	130465	Rod Tie Wire Form 19 75 Mech
36	155099	Bushing Strg
37	152927	ScrewTT #10-32 X 5 X 3/8 Flange
38 39	140045 19133808	Cap Strg Wh AYP P/L Washer 13/32 X 2-3/8 X 8 Ga
40	7810H	Nut Lock Center 3/8-24unf
41	100711L	Adaptor Wheel Strg 758/753 ID
42	145054	Boot Steering
43	121749X	Washer 25/32 X 1 1/4 X 16 Ga
44 46	153720 121232X	Shaft Extention Steering Cap Spindle Fr Top Blk
47	6855M	Fitting Grease
51	73800500	Nut Lock Hex w/Ins 5/16-18
54	74780520	Bolt Fin Hex 5/16-18 Unc x 1-1/4
62	167902	Kit, Steering Assembly, Service
63 65	74780616 154780	Bolt Fin Hex 3/8-16 x 1 Gr. 5 Spacer Axle
66 66	154404	Bearing Arm Pittman
	74781044	Bolt Fin Hex 5/8-11 UNC x 2-3/4
68	154429	Brace Axle
79	19132012	Washer 13/32 x 1-1/4 x 12
80	74950612	Bolt Hex Nylon 3/8-16 x 3/4

NOTE: All component dimensions given in U.S. inches 1 inch = 25.4 mm

TRACTOR - - MODEL NUMBER Y12542G

ENGINE



TRACTOR - - MODEL NUMBER Y12542G

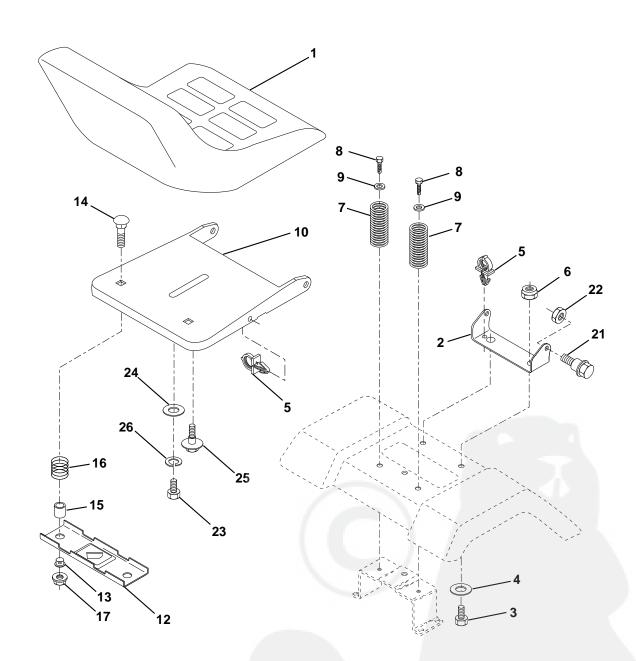
ENGINE

KEY NO.	PART NO.	DESCRIPTION
	141359	Control Th/ch 20.22 Flag
2 3	17720410	Screw Hex Thd Cut 1/4-20x5/8 T Engine, Briggs Model 289707
Ū		Order Parts From Engine Manufacturer
4	137348	Muffler Exhaust B&S
13	165291 13280324	Gasket Eng Nipple Pipe 3/8 Npt X 3"
15		Elbow Std 90 Degree 3/8-18 Npt
16		Washer Lock Ext Tooth 3/8
	159880	Shield Browning
29 31		Kit Spark Arrestor (Flat Scrn) Tank Fuel Front 1.25
32		Cap Asm Fuel
33	123487X	Clamp Hose Blk
	17490512	Screw Thdrol 5/16-18 x 3/4 TYT
37	137040	Line Fuel
38		Plug Oil Drain (Order From Engine Manufacturer)
40	124028X	Bushing Snap Nyl Blk Fuel Line
44		Screw Hexwsh Thdrol 1/4-20x3/4
46		Washer 9/32 X 7/8 X 16 Ga
62 66	10040500 127951	Washer 5/16 Stop Throttle 3000 RPM
	71070512	Screw 5/16-18 x 3/4
78	17490620	Screw Thdrol 3/8-16x1-1/4 TYTT
81	128861	Nut Flange 1/4-20 Starter Nut

NOTE: All component dimensions given in U.S. inches. 1 inch = 25.4 mm.

TRACTOR - - MODEL NUMBER Y12542G

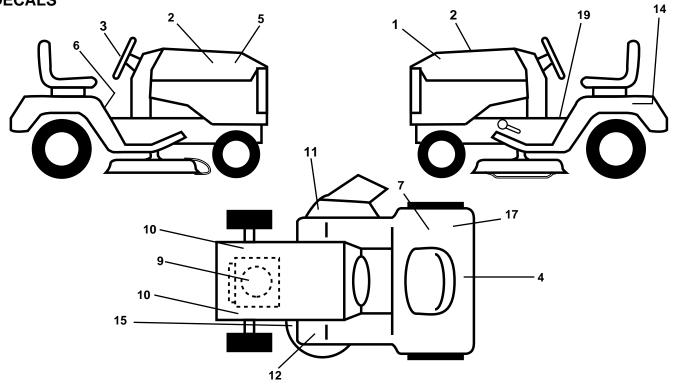
SEAT



KEY NO.	PART NO.	DESCRIPTION	KEY NO.	PART NO.	DESCRIPTION
1	127427	Seat	14	72050412	Nut, Crownlock 1/4-20 x 1-1/2
2	140551	Bracket, Pivot, Seat	15	134300	Spacer, Split
3	74760616	Bolt	16	121250X	Spring
4	19131610	Washer 13/32 x 1 x 10 Ga.	17	123976X	Nut, Lock, Flange 1/4 Gr. 5
5	145006	Clip, Push-in	21	153236	Bolt, Shoulder 5/16-18 UNC
6	73800600	Nut	22	73800500	Nut
7	124181X	Spring, Seat	23	74780814	Bolt Fin Hex 1/2 - 13 x 7/8 Gr. 5
8	17490616	Screw, Thdrol 3/8-16 x 1	24	19171912	Washer 17/32 x 1-3/16 x 12 Ga.
9	19131614	Washer 13/32 x 1 x 14 Ga.	25	127018X	Bolt Shoulder 5/16-18 x .62
10	155925	Pan, Seat	26	10040800	Washer Lock Hvy Hclc Spr 1/2
12	121246X	Bracket, Mounting, Switch, Sea		100-0000	washer Lock my ficie opi 1/2
13	121248X	Bushing, Nylon	NOT	E: All compo 1 inch = 25	nent dimensions given in U.S. inches .4 mm

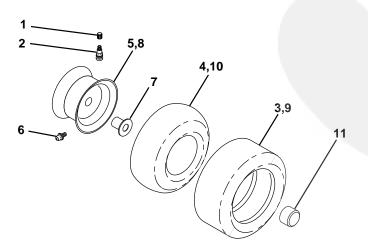
TRACTOR - - MODEL NUMBER Y12542G

DECALS



KEY NO.	PART NO.	DESCRIPTION	KEY NO.	PART NO.	DESCRIPTION
1	143336	Decal, Hood LH	14	145005	Decal, Battery Dan/Poi P/L Symbols
2	138448	Decal, Panel Sd	15	160396	Decal, V-Belt
3	142859	Decal Ins. Strg Whl	17	126187X	Decal, 100 DBA
4	123689X	Decal Fender Yard Pro	19	140837	Decal, Parking Brake
5	143335	Decal, Hood RH		133671	Pad Footrest Ribbed
6	145498	Decal, Read Owner's Manual Syms		138311	Decal, Handle, Lift, Height Adjust (Lift
7	145437	Decal, Europe Stand CE			Handle)
9	165313	Decal, HP Engine		162598	Decal, Draw Bar Load Limit
10	159736	Decal, Chassis Hot Muffler		167975	Manual, Operator's (European)
11	145494	Decal, Mower Cutfinger Symbol		167976	Manual, Repair Parts
12	159737	Decal, Brake/Clutch Symbol Lt			

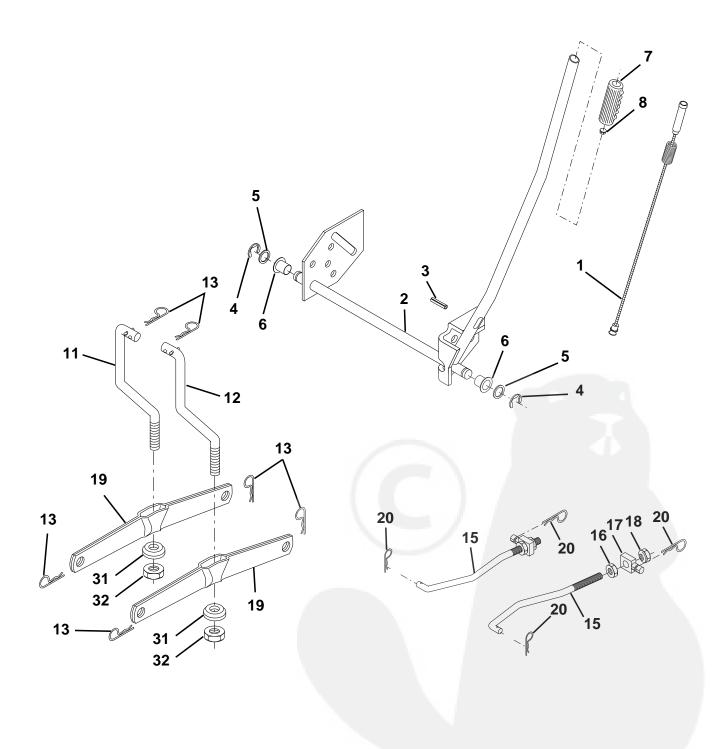
TIRES AND WHEELS



KEY NO.	PART NO.	DESCRIPTION
1 3 4 5 6 7 8 9 10 11	59192 65139 106222X 59904 106732X417 278H 9040H 106108X417 124635X 7152J 104757X 144334	Cap, Valve Stem, Valve Tire Front Tube, Front (not furnished) Rim, Asm. Front Grease Fitting (rear tire only) Bearing, Flange (front tire only) Rim, Asm. Rear Tire, Rear Tube, Rear (not furnished) Cap, Axle Sealant, Tire (10 oz. Tube)

NOTE: All component dimensions given in U.S. inches 1 inch = 25.4 mm

MOWER LIFT



TRACTOR - - MODEL NUMBER Y12542G

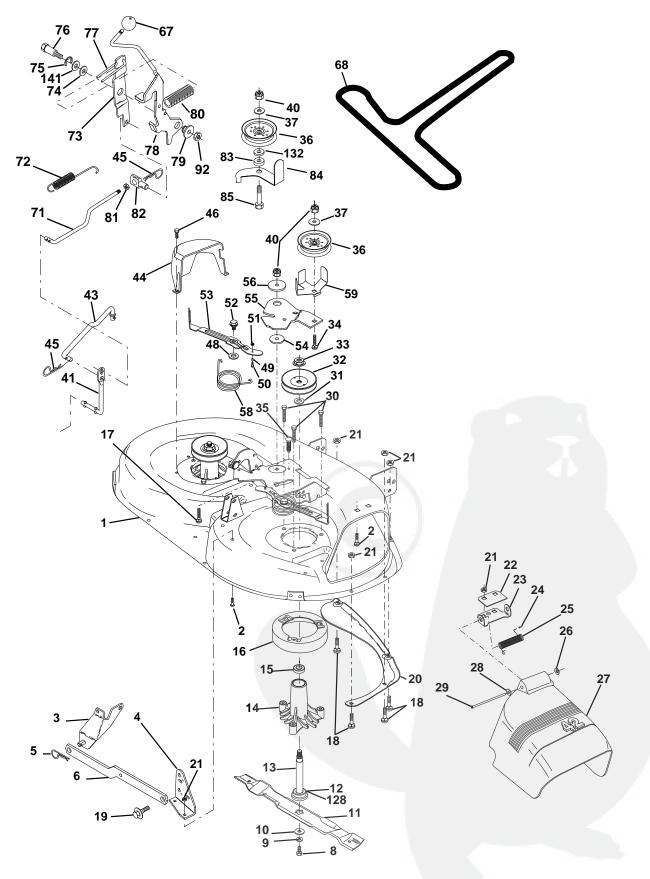
MOWER LIFT

KEY NO.	PART NO.	DESCRIPTION
1	159460	Asm. Inner Wire w/Plunger
2	159471	Asm., Shaft, Lift
-	105767X 12000002	Pin, Groove Ring, E #5133-62
5	19211621	Washer 21/32 x 1 x 21 Ga.
6	120183X	Bearing, Nylon
7	109413X	Grip Handle Bicycle Matte Blk
	124526X 139865	Button, Plunger Link, Lift, Lh
12	139866	Link, Lift, Rh
13	4939M	Spring, Retainer
15	127218	Link, Front
16	73350800	Nut, Jam, Hex 1/2-13 Unc
17	130171	Trunnion
-	73800800	Nut, Lock w/washer 1/2-13 Unc
19	139868	Arm, Suspension, Rear
20	163552	Spring, Retainer
31	140302	Bearing, Pvt Lft
32	73540600	Nut Crownlock 3/8-24

NOTE: All component dimensions given in U.S. inches 1 inch = 25.4 mm

TRACTOR - - MODEL NUMBER Y12542G

MOWER DECK



TRACTOR - - MODEL NUMBER Y12542G

MOWER DECK

KEY NO.	PART NO.	DESCRIPTION	KEY NO.	PART NO.	DESCRIPTION
1	164961	Mower Deck Assembly, 42"	45	4497H 137729	Retainer
2 3	72140506 138017	Bolt Bracket Asm Fr. Sway Bar 3/42	46 48	137729	Screw, Thdrol 1/4-20 x 5/8 T Washer, Hardened
4	138440	Bracket Asm Deck 42" Sway Bar	40	155066	Roller Assembly, Cam Follower
5	4939M	Retainer Spring	50	131340	Bolt, Shoulder #10-24 Grade 5
6	130832	Arm, Suspension, Rear	51	69180	Locknut
8	850857	Bolt 3/8-24 x 25 Grade 8 patched	52	139888	Bolt, Shoulder 5/16-18 UNC
9	10030600	Washer, Lock	53	131845	Arm Assembly, Pad, Brake
10	140296	Washer, Hardened	54	133943	Washer, Hardened
11	138498	Blade, 42" Mower Deck	55	155046	Arm, Idler
12	129895	Bearing, Ball #6204	56	122052X	Spacer, Retainer
13	137645	Shaft Assembly, Mandrel, Vented	58	140086	Spring Torsion Brakes
14	128774	Housing, Mandrel, Vented	59	141043	Guard TUV Idler
15	110485X	Bearing, Ball, Mandrel	67	162132	Knob Rd
16	140329	Stripper, Vented Mower Deck	68	144200	V-Belt, 42" Mower
17	72110610	Bolt, Rdhd Sqnk 3/8-16 x 1-1/4	71	142427	Rod, Clutch, Primary
18	72140505	Bolt, Carriage 5/16-18 x 5/8	72	131870	Spring, Retainer
19	132827	Bolt, Shoulder	73	127847	Arm, Clutch, Secondary
20	159770	Baffle, Vortex 42	74	121748X	Washer 25/32 x 1-5/8 x 16 Gauge
21	73680500	Nut Stifferer Dreeket	75	12000029	Ring, Klip
22 23	134753	Stiffener Bracket	76	128903	Bolt, Shoulder 3/8-16 UNC x 1.44
23 24	131267 105304X	Bracket, Deflector Mower 42" Cap, Sleeve 80 x 112 Blk Mower	77 78	127845 160570	Keeper, Spring Arm, Clutch, Primary
24	123713X	Spring, Torsion, Deflector 2 52	79	127498	Bushing, Large, Brass
26	110452X	Nut, Push Phos & Oil	80	153701	Spring, Mower Clutch
27	130968	Shield, Deflector 42" Blk	81	142028	Trunnion Adj
28	19111016	Washer 11/32 x 5/8 x 16 Gauge	82	73350600	Nut Hex Jam 3/8-16 UNC
29	131491	Rod, Hinge 42" 6 75 W/G	83	120958X	Washer, Sintered
30	157722	Screw Thd Rolling Washer Head	84	156084	Keeper, Belt, Idler
31	129963	Washer, Spacer Mower Vented	85	72140620	Bolt, Carriage 3/8-16 x 2-1/2 Gr. 5
32	153535	Pulley, Mandrel	92	73800600	Nut, Lock, Hex W/Ins 3/8-16 UNC
33	137266	Nut, Toplock 9/16	128	153390	Washer, Felt
34	72110614	Bolt	132	19132203	Spacer Washer 13/32 ID x 1-3/8 OD x
35	133835	Fastener, Christmas Tree			1/4
36	131494	Pulley, Idler, Flat	141	6266H	Washer Thrust .75 x 1.230
37	19131316	Washer 13/32 x 13/16 x 16 Gauge		130794	Mandrel Assembly (Includes Key
40	73680600	Nut			Numbers 8-10,12-15, 31 and 33)
41	133551	Rod, Pivot, with Nibs		164962	Mower Deck
43	140083	Rod, Clutch, Secondary, with Nibs			
44	140088	Guard, Mandrel, LH	NOT	E: All compon 1 inch = 25.4	ent dimensions given in U.S. inches mm

SERVICE NOTES



SERVICE NOTES





Issued January 1980 Revised January 1991

LIMITED WARRANTIES FOR NEW PEERLESS GEAR POWER TRAIN COMPONENTS

WARRANTY

TECUMSEH

SERVICE

A. Products Warranted

Peerless Gear and Machine Division of Tecumseh Products Company ("Tecumseh"), subject to the limitations contained below, will, at its option, repair or replace, without charge for parts or labor only, any part of a new Power Train Component (which as used herein means and includes the transaxle, gear box, transmission, differential and right angle drives, and any part of the Power Train Component), EXCEPT any new Power Train Component incorporated in equipment used for commercial or rental purposes, which is found upon examination by any Tecumseh Authorized Service Outlet or by Tecumseh's factory in Grafton, Wisconsin, to be DEFECTIVE IN MATERIAL AND/OR WORKMANSHIP if received by Tecumseh or a Tecumseh Authorized Service Outlet for such examination within TWO YEARS from the date of sale to the original consumer purchaser of Peerless Series 820, 900, 910, 915, 920, 930 transaxles and Series 1100 angle drive and ONE YEAR for all other Peerless products. New Power Train Components incorporated in equipment used for NINETY (90) DAYS ONLY, and must be received by Tecumseh or by a Tecumseh Authorized Service Outlet for such examination within 90 days from the date of sale to the original purchaser. New Power Train Components are warranted for THIRTY (30) DAYS ONLY, and must be received by Tecumseh Authorized Service Outlet within 30 days from the date of sale to the original purchaser. New Power Train Components are warranted for THIRTY (30) DAYS ONLY, and must be received by Tecumseh Authorized Service Outlet within 30 days from the date of sale to the original purchaser.

B. Products And Items Not Warranted

- 1. Alterations or Modifications of Power Train Components.
- 2. Accidents, Normal Maintenance, Failure to follow the Original Equipment Manufacturer's Manual.

This warranty covers only parts of new Power Train Components which are found upon examination to be defective in material or workmanship as delivered to the original purchaser. This warranty does not cover defects caused by depreciation or damage caused by normal wear, accidents, improper maintenance, improper use or abuse of the product, failure to follow the instructions contained in an Instruction Manual for the operation of the Power Train Component and parts. The cost of normal maintenance and replacement of service items which are not defective shall be paid for by the original purchaser.

C. Securing Warranty Service

Warranty service can be arranged for by contacting either a Tecumseh Authorized Service Outlet (any Tecumseh Registered Service Dealer, Tecumseh Authorized Service Distributor, or Tecumseh Central Warehouse Distributor) or by contacting Tecumseh, c/o Service Manager, Engine and Transmission Group Service Division, 900 North Street, Grafton, Wisconsin 53024. Warranty service can only be performed by a Tecumseh Authorized Service Outlet or by Tecumseh at its factory in Grafton, Wisconsin. At the time of requesting warranty service, evidence must be presented of the date of sale to the original purchaser. The purchaser shall pay any charges for making service calls and/or for transporting the product to and from the place where the inspection and/or warranty work is performed. The purchaser shall be responsible for any damage or loss incurred in connection with the transportation of Power Train Components and/or part(s) of the Power Train Components submitted for inspection and/or warranty work.

D. Limitation of Damages and Implied Warranties

The foregoing EXPRESSED WARRANTY IS IN LIEU OF ALL OTHER EXPRESS WARRANTIES. Neither Tecumseh nor any of its affiliates makes any warranties, representations or promises, written or oral, as to the quality of the Power Train Component or any of its parts, other than as set forth herein.

ANY IMPLIED WARRANTY OF MERCHANTABILITY OR FITNESS FOR A PARTICULAR PURPOSE, TO THE EXTENT THAT EITHER MAY APPLY TO ANY PART(S) OF POWER TRAIN COMPONENTS, SHALL BE LIMITED IN DURATION TO THE PERIODS OF THE EXPRESSED WARRANTIES DEFINED IN PARAGRAPH A HEREOF. IN NO EVENT WILL TECUMSEH BE LIABLE FOR ANY INCIDENTAL, CONSEQUENTIAL OR SPECIAL DAMAGES AND/OR EXPENSES. Some states do not allow limitations on how long an implied warranty lasts or the exclusion or limitation of incidental or consequential damages, so the above limitation(s) or exclusion(s) may not apply to you. This warranty gives you specific legal rights and you may also have other legal rights which vary from state to state.

E. No Dealer Warranty

Tecumseh neither assumes nor authorizes any other person, natural or corporate, to assume for Tecumseh any other obligations or liabilities in connection with or with respect to any part(s) of a Power Train Component. The seller or dealer of part(s) of a Power Train Component has no authority, whatsoever, to make any representations or promises on behalf of Tecumseh or to modify the terms or limitations of Tecumseh's warranty in any way.

LIMITED WARRANTY

The Manufacturer warrants to the original consumer purchaser that this product as manufactured is free from defects in materials and workmanship. For a period of one (1) year from date of purchase by the original consumer purchaser, we will repair or replace, at our option, without charge for parts or labor incurred in replacing parts, any part which we find to be defective due to materials or workmanship. This Warranty is subject to the following limitations and exclusions.

- 1. This warranty does not apply to the engine. Please contact your nearest dealer where they will send the machine to the engine manufacturer.
- 2. Transportation charges for the movement of any power equipment unit or attachment are the responsibility of the purchaser. Transportation charges for any parts submitted for replacement under this warranty must be paid by the purchaser unless such return is requested by your dealer.
- 3. Battery Warranty: On products equipped with a Battery, we will replace, without charge to you, any battery which we find to be defective in manufacture, during the first ninety (90) days of ownership. After ninety (90) days, we will exchange the Battery, charging you 1/12 of the price of a new Battery for each full month from the date of the original sale. Battery must be maintained in accordance with the instructions furnished.
- 4. The Warranty period for any products used for rental or commercial purposes is limited to 90 days from the date of original purchase.
- 5. This Warranty applies only to products which have been properly assembled, adjusted, operated, and maintained in accordance with the instructions furnished. This Warranty does not apply to any product which has been subjected to alteration, misuse, abuse, improper assembly or installation, delivery damage, or to normal wear of the product.
- 6. Exclusions: Excluded from this Warranty are belts, blades, blade adapters, normal wear, normal adjustments, standard hardware and normal maintenance.
- 7. In case of any problem within the boundaries of this warranty, contact the nearest department store, indicate the model number, serial number and the date of purchase of your machine. This warranty does not apply to accidental damages. All implicit warranties are limited to the same time frames. Or contact:

E.M. Services 54 Rue Lambrechts 92400 Courbevoie France Telephone: (1) 46678078 Fax: (1) 46678095

THIS WARRANTY DOES NOT APPLY TO INCIDENTAL OR CONSEQUENTIAL DAMAGES. ANY IMPLIED WARRANTIES ARE LIMITED TO THE SAME TIME PERIODS STATED HEREIN.

