

REPAIR PARTS MANUAL MODEL NO. Y1242C Lawn Tractor

Yard Pro

167984 Rev. 1 1.28.99 JH PRINTED IN U.S.A.

HOW TO USE THIS MANUAL

This manual is designed to provide the customer with a means to identify the parts on his/her tractor when ordering repair parts. The illustrations may or may not represent the actual assemblies; therefore, it is not recommended to use this manual as a guide to assemble or disassemble the tractor. Some hardware and parts are drawn larger in order to more readily identify them.

Each tractor has its own model number.

The model number for your tractor can be found on the fender under the seat.

When ordering parts, always give the following information:

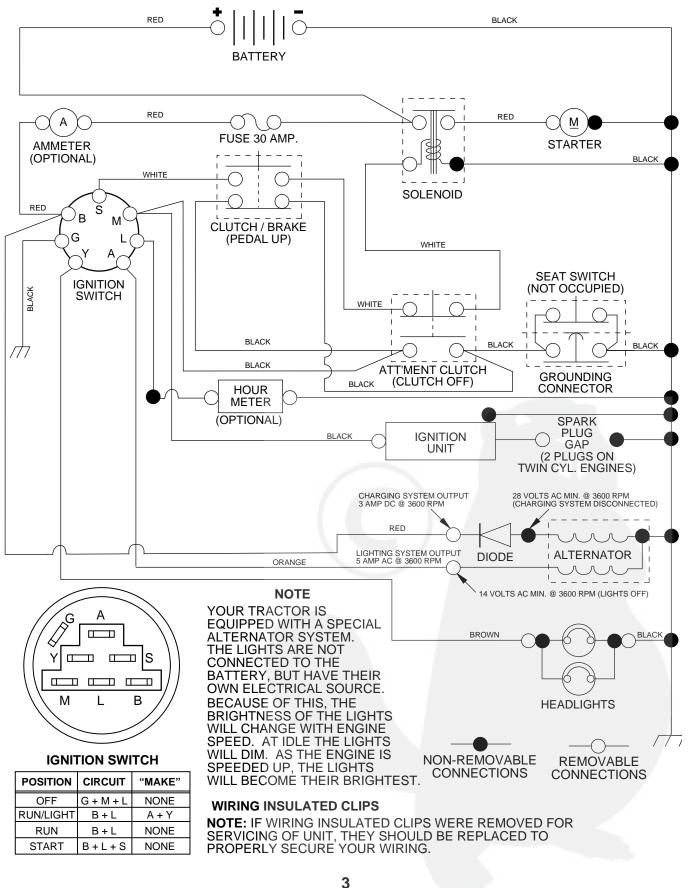
- Product "Lawn Tractor"
- Model Number "Y1242C"
- Part Number
- Part Description

TABLE OF CONTENTS

SCHEMATIC	
ELECTRICAL	4-5
CHASSIS	6-7
DRIVE	
STEERING WHEEL	
ENGINE	
SEAT / DECALS	
MOWER LIFT ASSEMBLY	
MOWER DECK	

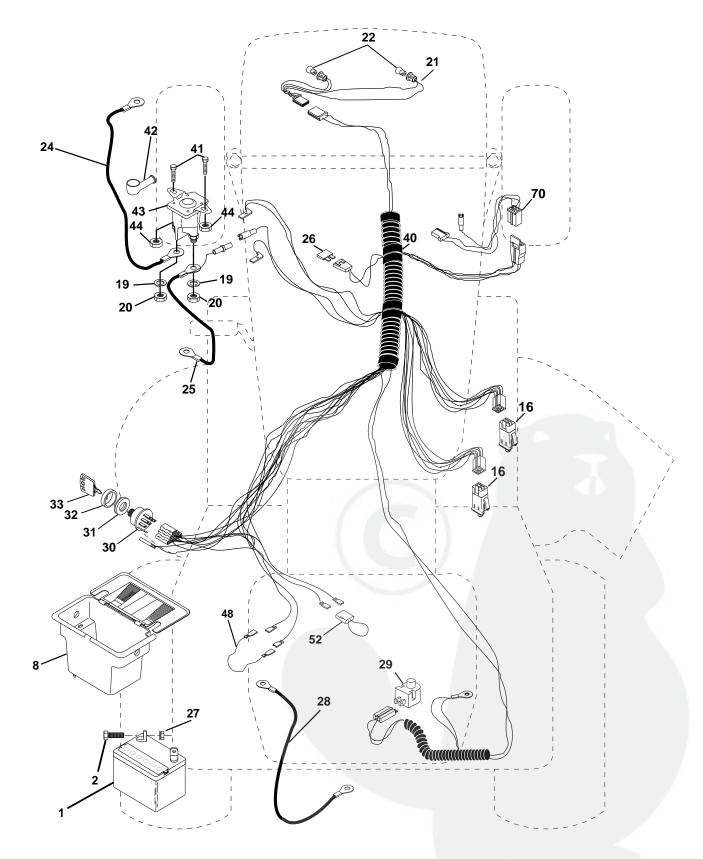
TRACTOR - - MODEL NUMBER Y1242C

SCHEMATIC



TRACTOR - - MODEL NUMBER Y1242C

ELECTRICAL



TRACTOR - - MODEL NUMBER Y1242C

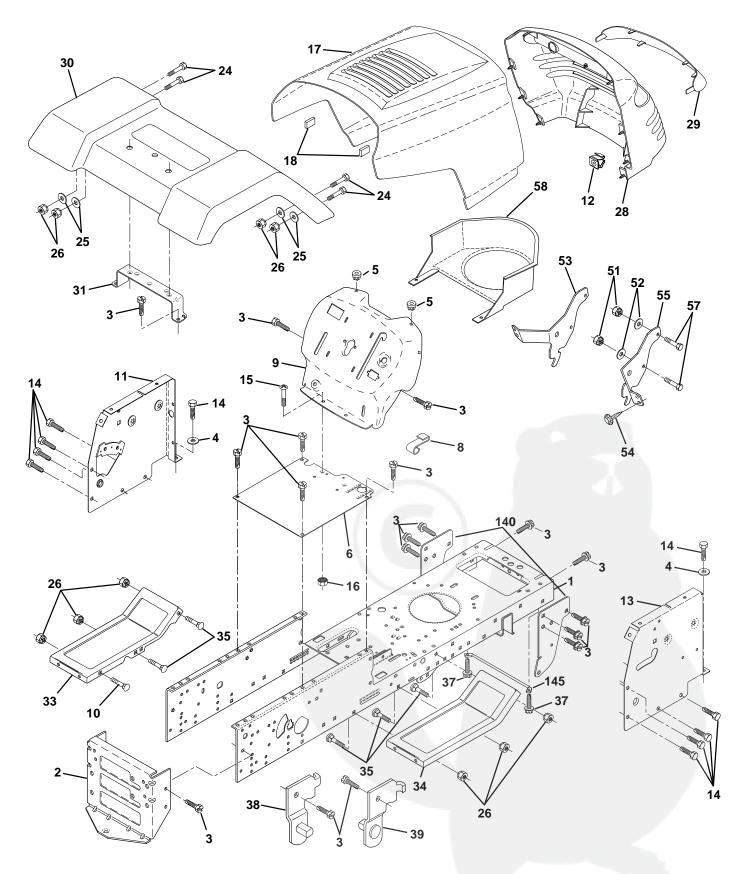
ELECTRICAL

KEY NO.		DESCRIPTION
1 2	144925 74760412 156417	Battery 12 Volt 25 Amp Bolt Hex Hd 1/4-20unc X 3/4
		Case Battery
	153664	Switch Interlock Push-In
	10090400	Washer Lock 1/4 Nut Jam Hex 1/4-20 Unc
20 21	73350400 166181	Harness Asm Light W/4152J
	4152J	Bulb Light #1156
24	4799J	Cable Battery 6 Ga 11"red
25	146147	Cable Battery 6 Ga red W/ 16" Wire
26	166180	Fuse 15 AMP
	73510400	Nut Keps Hex 1/4-20 Unc
	4207J	Cable Ground 6 Ga 12" black
29	121305X	Switch Plunger Nc Gray
	140301 124211X	Switch, Ignition
32	141226	Nut Ignition Cover Sw Ignition
33	122147X	Key Ign
	166145	Harness Ign
	71110408	Bolt Blk Fin Hex 1/4-20 x 1/2
	131563	Cover Terminal Red
	145673	Solenoid
	73640400	Nut Keps Hex 1/4-20 Unc
	140844	Adapter Ammeter Rectangular
	141940	Protection Wire Loop
70	166658	Harness Eng

NOTE: All component dimensions give in U.S. inches 1 inch = 25.4 mm.

TRACTOR - - MODEL NUMBER Y1242C

CHASSIS AND ENCLOSURES



TRACTOR - - MODEL NUMBER Y1242C

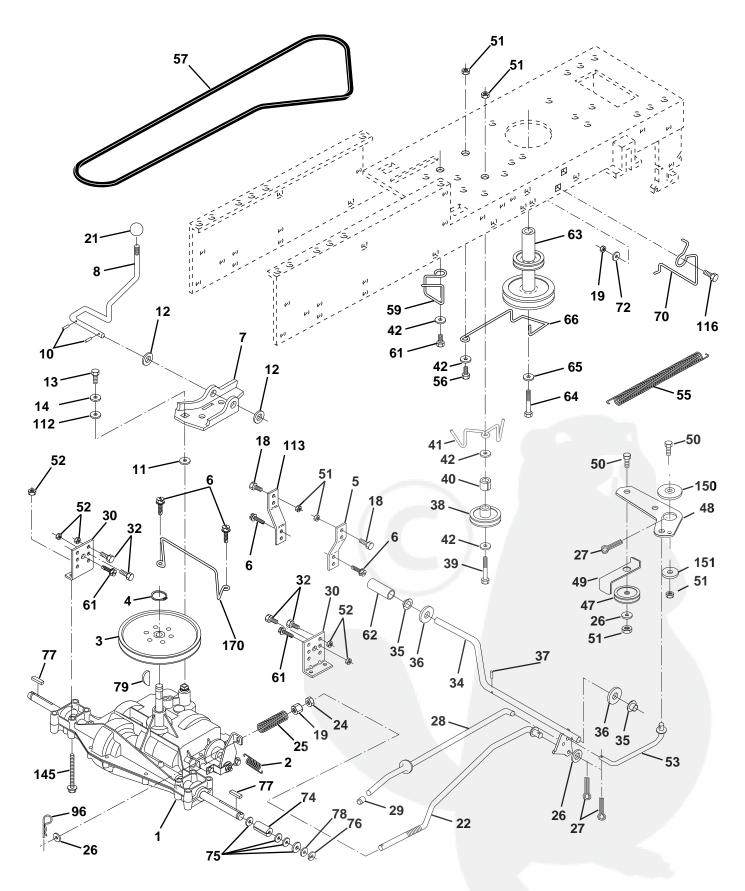
CHASSIS AND ENCLOSURES

KEY NO.	PART NO.	DESCRIPTION	
$1 \\ 2 \\ 3 \\ 4 \\ 5 \\ 6 \\ 8 \\ 9 \\ 0 \\ 1 \\ 1 \\ 2 \\ 3 \\ 4 \\ 5 \\ 6 \\ 8 \\ 9 \\ 0 \\ 1 \\ 1 \\ 2 \\ 3 \\ 4 \\ 5 \\ 6 \\ 8 \\ 9 \\ 0 \\ 1 \\ 1 \\ 2 \\ 3 \\ 3 \\ 3 \\ 3 \\ 3 \\ 3 \\ 3 \\ 3 \\ 3$	165480 140356 17490612 19131216 155272 155924X011 155138 161937X011 72140608 155927 145660 155934X010 17490608 74180512 73510500 159639X505 126938X 74780616 19131312 73800600 157373 140273X599 157584X505	Chassis Drawbar, Stretch Screw Thdrol 3/8-16x3/4 Ty-tt Washer 13/32 x 3/4 x 16 Ga. Bumper Hood/Dash Saddle LT Fender Shift Clip Retainer Slide-On Dash Private Label Bolt Carriage 3/8-16 x 1 Panel Pnt Dash Lh Clip Tinnerman Grille P/L Panel Dash Rh Screw Thdrol 3/8-16x1/2 Ty-tt Screw, Mach Trhd 5/16-18 UNC x 3/4 Nut Keps 5/16-18 UNC Hood Paint Steel Private Label Bumper Hood Bolt Fin Hex 3/8-16unc X 1 Gr. 5 Washer 13/32 X 13/16 X 12 Ga Nut Lock Hex W/Ins 3/8-16 Unc Grille Private Label Lens Grille Private Label Fender Pnt	
31 33 34 35 37 38 39 51 52 53 54 55 57 58	136619 145244X505 145243X505 72110606 17490508 139886 139887 73800400 19091416 144697 161464 144696 74780412 150127 158418 156524 5479J	Bracket Fender Footrest Pnt Lh Footrest Pnt Rh Bolt Rdhd Sht Sqnk 3/8-16 X3/4 Screw Thdrol 5/16-18 x 1/2 TYT Bracket, Asm. Pivot, L.H., Mower Rear Bracket, Asm. Pivot, R.H., Mower Rear Nut Lock Hex W/Ins 1/4-20 Washer 9/32 x 7/8 x 16 Ga. Bracket, Grille, LH Screw Hex Wshd 8-18 x 7/8 Bracket, Grille, RH Bolt Hex 1/4-20 x 3/4 Air Duct P/L Bracket Suspension Front Rod Pivot Chassis/Hood Plug Button	

NOTE:	All component dimensions given in U.S. inches	
	1 inch = 25.4 mm	

TRACTOR - - MODEL NUMBER Y1242C

DRIVE



TRACTOR - - MODEL NUMBER Y1242C

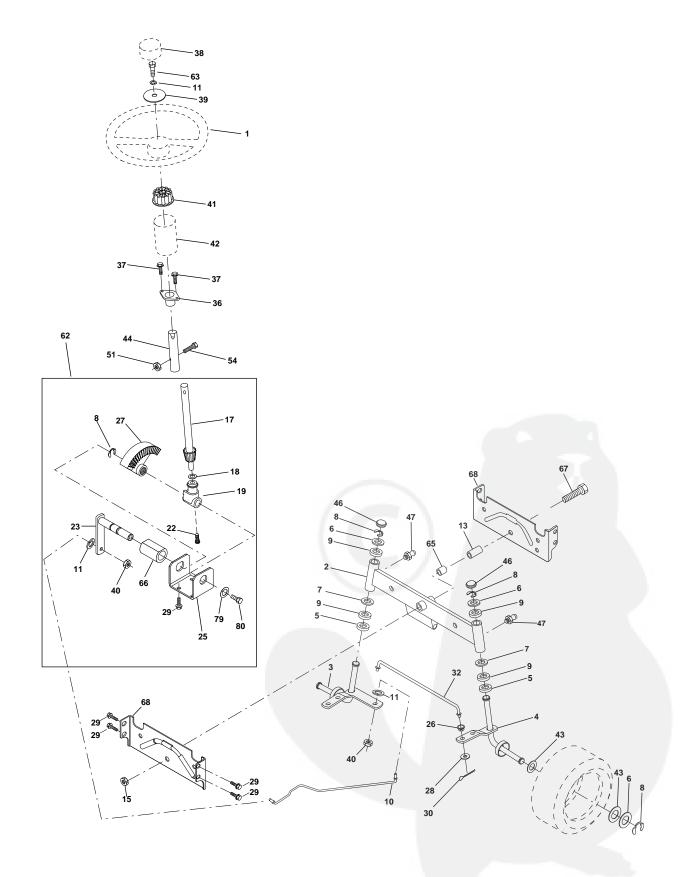
DRIVE

KEY PART KEY PART NO. NO. DESCRIPTION NO. NO. DESCRIPTION Washer 13/32 X 13/16 X 12 Ga 42 19131312 Transaxle (See Breakdown) Peerless 205-544C 1 - - - - - - - - - -47 127783 Pulley Idler V Groove Plastic 48 154407 Bellcrank Clutch Grnd Drv STL 2 Spring Return Brake T/a Zinc 146682 Retainer Belt Style Spring 49 123205X Pulley Transaxle 18" tires 3 123666X Ring Retainer # 5100-62 Strap Torque 30 Degrees 50 74760624 Bolt Hex Hd 3/8-16unc X 1-1/2 12000028 4 51 Nut Crownlock 3/8-16 Unc 73680600 5 121520X Nut Crownlock 5/16-18 Unc 52 73680500 6 Screw Thdrol 5/16-18 X 3/4 TYT 17490512 53 Link Clutch 105710X 162240 Bracket T/A Saddle Shift 7 55 105709X Spring Return Clutch 6 75 131679 **Rod Shifter** 8 Bolt Fin Hx 3/8-16 X 1/4 V-Belt Ground Drive 95 25 Pin Cotter 1/8 X 1 Cad Washer Plate Shf 388 Sq Hole Washer 15/32 x 3/4 x 16 Ga. Bolt 1/4-28 Unf Gr 8 W/Patch 74760620 56 10 76020416 57 130801 105701X 11 59 140312 Keeper Belt Span Ctr 19151216 12 17490612 Screw Thdrol 3/8-16x3/4 Ty-tt 61 13 74550412 Washer Lock Hvy Helical 1/4 Bolt, Fin Hex 3/8-16 UNC x 1 Gr. 5 62 8883R Cover Pedal Blk Round 10040400 14 Engine Pulley LT/YT Bolt Hex 63 140186 18 74780616 64 71170764 73800600 Nut Lock 3/8-16 Unc 19 Washer Lock Hvy Hlcl Spr 7/16 65 10040700 21 22 106933X Knob 154778 Keeper Belt Engine Foolproof 66 130804 Rod Brake Blk Zinc 26 840 134683 Guide Belt Mower Drive RH 24 25 26 70 73350600 Nut Hex Jam 3/8-16 Unc 72 19132012 Washer 13/32 X 1-1/4 X 12 Ga 106888X Spring Rod Brake 2 00 Zinc Washer 13/32 X 13/16 X 16 Ga Pin Cotter 1/8 X 3/4 Cad 74 137057 Spacer Axle 19131316 75 Washer 25/32 X 1 1/4 X 16 Ga 121749X 27 76020412 E-ring #5133-75 Key Square 2 0 X 1845/ 1865 28 29 30 Rod Brake Parking LT/YT Cap Brake Parking Black 76 12000001 145204 77 123583X 71673 Washer 25/32 X 1-5/8 X 16 Ga Key Woodruff #9 3/16 x 3/4 78 121748X 130807 Bracket Mtg Transaxle 79 2228M 32 74760512 Bolt Hex Hd 5/16-18unc X 3/4 Retainer Spring Washer 9/32 x 3/4 x 10 Ga. Strap Torque LT 4497H 34 Shaft Asm Pedal Foot 96 155071 Bearing Nylon Blk 629 Id Washer 21/32 X 1 X 16 Ga Pin Roll 3/16 X 1" 19091210 112 35 120183X 127285X 113 36 37 19211616 1572H Bolt Rdhd Sq Neck 3/8-16 x 1.25 116 72110610 Pulley Idler Flat Bolt Hex Flghd 5/16-18 x Gr. 5 145 74490540 131494 38 Bolt Fin Hex 3/8-16unc X 2-3/4 Spacer Split 395 X 59 Bzp 150 **165850** Bushing Bellcrank GRD Drive 39 74760644 151 19133210 Washer 13/32 x 2 x 10 Ga. 40 4470J Keeper Belt Transaxle Gear 170 **165849** Keeper Belt Retainer Idler 41 165838 Foolproof

NOTE: All component dimensions given in U.S. inches 1 inch = 25.4 mm

TRACTOR - - MODEL NUMBER Y1242C

STEERING WHEEL



TRACTOR - - MODEL NUMBER Y1242C

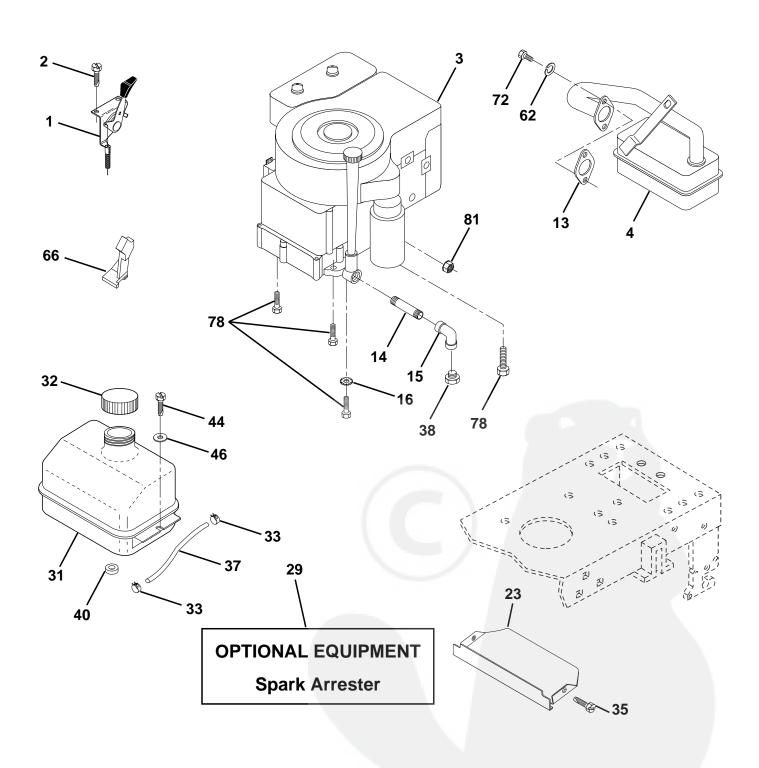
STEERING WHEEL

KEY NO.	PART NO.	DESCRIPTION
NO. 1 2 3 4 5 6 7 8 9 10 11 13 15 17 18 9 22 3 25 26	NO. 133741 154427 156483 157473 6266H 121748X 19272016 1200029 3366R 156438 10040600 154779 73901000 156546 57079 16395 165857 165851 154406 126847X	Wheel Steering Blk Axle Asm Fr LT W/gzks 38/42 Spindle Asm LH Spindle Asm RH Bearing Race Thrust Harden Washer 25/32 X 1-5/8 X 16 Ga Washer 27/32 X 1-1/4 X 16 Ga Ring Klip #t5304-75 Bearing Col Strg Blk Link Drag Extended Stamped Washer Lock Hvy HIcl Spr 3/8 Bearing Axle Nut Lock Flange 5/8-11 Unc Shaft Asm Strg Private Label Washer Thrust 515x 750x 033 Support Shaft Screw Hex Wsh Hd Torx Shaft Asm Pittman Bracket Steering Bushing Link Drag Blk LR
$\begin{array}{c} 27\\ 28\\ 29\\ 30\\ 326\\ 37\\ 38\\ 40\\ 41\\ 42\\ 43\\ 446\\ 47\\ 51\\ 42\\ 635\\ 667\\ 80\\ 80\\ \end{array}$	136874 19131416 17490612 76020412 130465 155099 152927 133742 19133808 7810H 100711L 145054 121749X 153720 121232X 6855M 73800500 74780520 167902 74780616 154780 154404 74781044 154429 19132012 74950612	Gear Sector Washer 13/32 X 7/8 X 16 Ga Screw Thdrol 3/8-16x3/4 Ty-tt Pin Cotter 1/8 X 3/4 Cad Rod Tie Wire Form 19 75 Mech Bushing Strg ScrewTT #10-32 X 5 X 3/8 Flange Cap Strg Wh AYP P/L Washer 13/32 X 2-3/8 X 8 Ga Nut Lock Center 3/8-24unf Adaptor Wheel Strg 758/753 ID Boot Steering Washer 25/32 X 1 1/4 X 16 Ga Shaft Extention Steering Cap Spindle Fr Top Blk Fitting Grease Nut Lock Hex w/Ins 5/16-18 Bolt Fin Hex 5/16-18 Unc x 1-1/4 Kit, Steering Assembly, Service Bolt Fin Hex 3/8-16 x 1 Gr. 5 Spacer Axle Bearing Arm Pittman Bolt Fin Hex 5/8-11 UNC x 2-3/4 Brace Axle Washer 13/32 x 1-1/4 x 12 Ga. Bolt Hex Nylon 3/8-16 x 3/4

NOTE: All component dimensions given in U.S. inches 1 inch = 25.4 mm

TRACTOR - - MODEL NUMBER Y1242C

ENGINE



TRACTOR - - MODEL NUMBER Y1242C

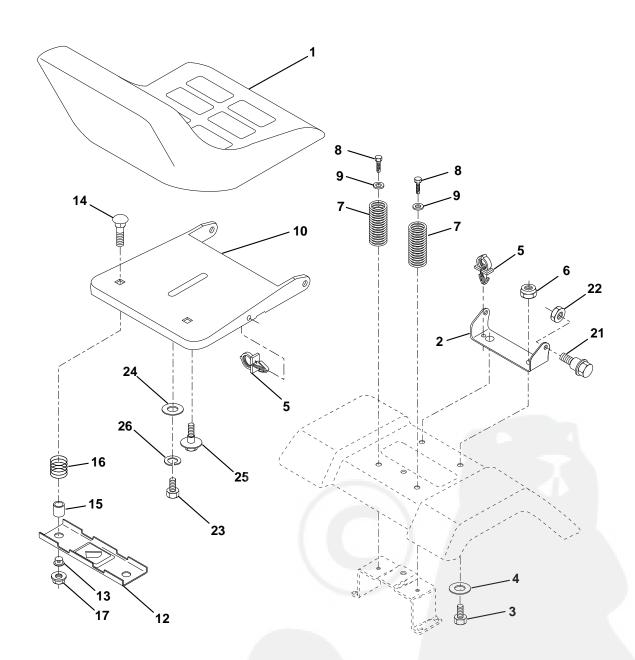
ENGINE

KEY NO.	PART NO.	DESCRIPTION
1	141359	Control Th/ch 20.22 Flag
2 3	17720410	Screw Hex Thd Cut 1/4-20x5/8 T Engine, Briggs Model 289707
	107010	Order Parts From Engine Manufacturer
4	137348	Muffler Exhaust B&S
13	165291	Gasket Eng
	13280324	Nipple Pipe 3/8 Npt X 3"
	13200300	Elbow Std 90 Degree 3/8-18 Npt
	11050600	Washer Lock Ext Tooth 3/8
	159880	Shield Browning Kit Spark Arrostor (Elat Sorp)
29 31	137180 109202X	Kit Spark Arrestor (Flat Scrn) Tank Fuel Front 1.25
	140527	Cap Asm Fuel
	123487X	Clamp Hose Blk
	17490512	Screw Thdrol 5/16-18 x 3/4 TYT
	137040	Line Fuel
38		Plug Oil Drain (Order From Engine Manufacturer)
	124028X	Bushing Snap Nyl Blk Fuel Line
44	17490412	Screw Hexwsh Thdrol 1/4-20x3/4
46	19091416	Washer 9/32 X 7/8 X 16 Ga
62	10040500	Washer 5/16
	127951	Stop Throttle 3000 RPM
	71070512	Screw 5/16-18 x 3/4
	17490620	Screw Thdrol 3/8-16x1-1/4 TYTT
81	128861	Nut Flange 1/4-20 Starter Nut

NOTE: All component dimensions given in U.S. inches. 1 inch = 25.4 mm.

TRACTOR - - MODEL NUMBER Y1242C

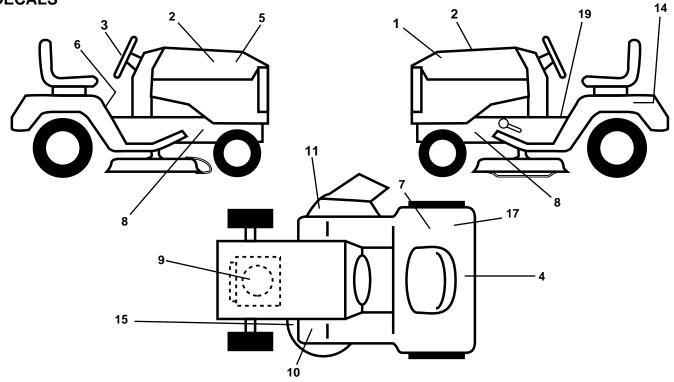
SEAT



KEY NO.	PART NO.	DESCRIPTION	KEY NO.	PART NO.	DESCRIPTION
1	127426X	Seat	14	72050412	Nut, Crownlock 1/4-20 x 1-1/2
2	140551	Bracket, Pivot, Seat	15	134300	Spacer, Split
3	74760616	Bolt	16	121250X	Spring
4	19131610	Washer 13/32 x 1 x 10 Ga.	17	123976X	Nut, Lock, Flange 1/4 Gr. 5
5	145006	Clip, Push-in	21	153236	Bolt, Shoulder 5/16-18 UNC
6	73800600	Nut	22	73800500	Nut
7	124181X	Spring, Seat	23	74780814	Bolt Fin Hex 1/2 - 13 x 7/8 Gr. 5
8	17490616	Screw, Thdrol 3/8-16 x 1	24	19171912	Washer 17/32 x 1-3/16 x 12 Ga.
9	19131614	Washer 13/32 x 1 x 14 Ga.	25	127018X	Bolt Shoulder 5/16-18 x .62
10	155925	Pan, Seat	26	10040800	Washer Lock Hvy Hclc Spr 1/2
12	121246X	Bracket, Mounting, Switch, Sea	at		
13	121248X	Bushing, Nylon	NOT	E: All comp 1 inch = 2	oonent dimensions given in U.S. inches 25.4 mm

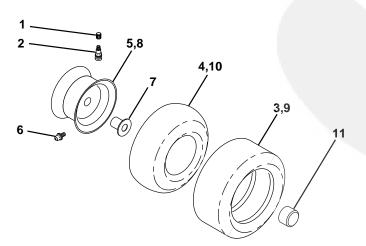
TRACTOR - - MODEL NUMBER Y1242C

DECALS



KEY NO.	PART NO.	DESCRIPTION	KEY NO.	PART NO.	DESCRIPTION
1	143336	Decal, Hood LH	14	145005	Decal, Battery Dan/Poi P/L Symbols
2	159523	Decal, Panel Sd 12/42 Yard Pro	15	160396	Decal, V-Belt SCH
3	146987	Decal Ins. Strg Whl	17	126187X	Decal, Certification
4	123689X	Decal Fender Yard Pro	19	140837	Decal, Parking Brake
5	143335	Decal, Hood RH		162598	Decal, Drawbar Load Limit
6	145498	Decal, Read Owner's Manual Syms		133671	Pad Footrest Ribbed
7	145437	Decal, Europe Stand CE		138311	Decal, Handle, Lift, Height Adjust (Lift
8	159736	Decal, Chassis Hot Muffler			Handle)
9	165297	Decal, HP Engine		167983	Manual, Operator's (European)
10	159737	Decal, Brake/Člutch Symbol		167984	Manual, Repair Parts
11	145494	Decal, Mower Cutfinger Symbol			

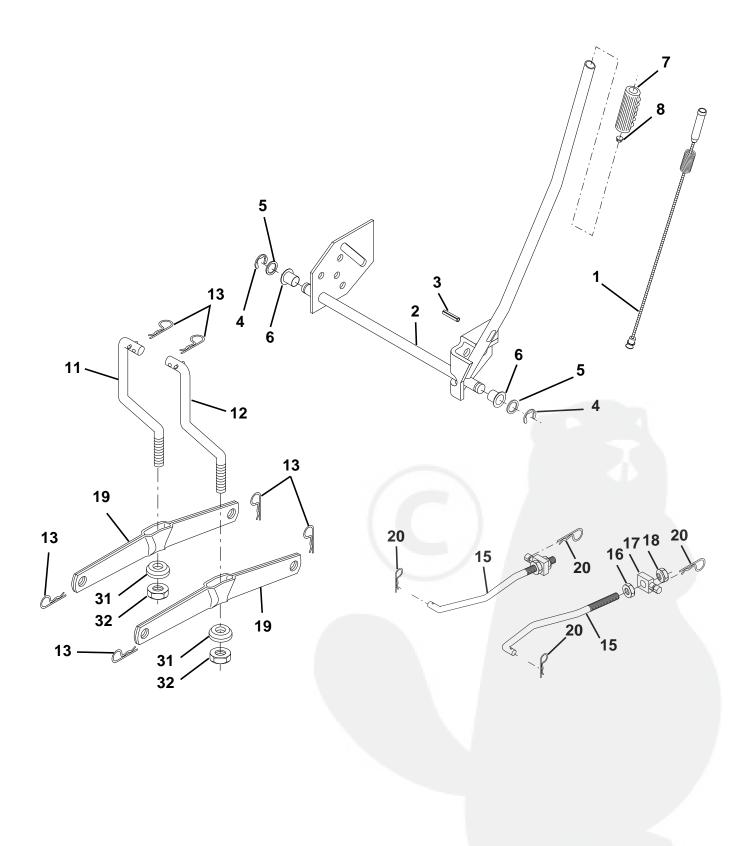
TIRES AND WHEELS



KEY NO.	PART NO.	DESCRIPTION
	59192 65139 106222X 59904 106732X417 278H 9040H 106108X417 124635X 7152J 104757X 144334	Cap, Valve Stem, Valve Tire Front Tube, Front (not furnished) Rim, Asm. Front Grease Fitting (rear tire only) Bearing, Flange (front tire only) Rim, Asm. Rear Tire, Rear Tube, Rear (not furnished) Cap, Axle Sealant, Tire (10 oz. Tube)

NOTE: All component dimensions given in U.S. inches 1 inch = 25.4 mm

MOWER LIFT



TRACTOR - - MODEL NUMBER Y1242C

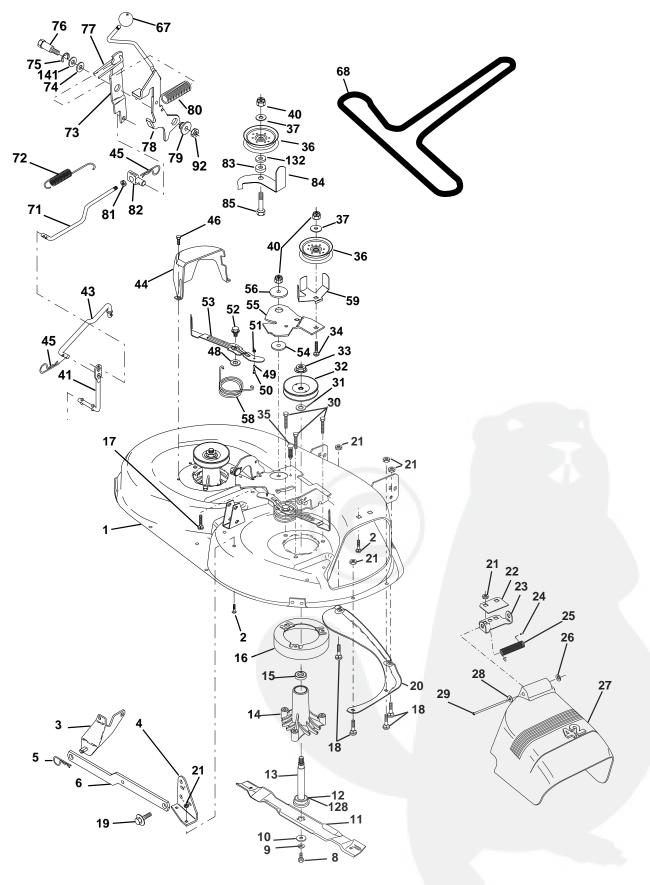
MOWER LIFT

KEY NO.	PART NO.	DESCRIPTION
1 2	159460 159471	Asm. Inner Wire w/Plunger Asm., Shaft, Lift
4	105767X 12000002	Pin, Groove Ring, E #5133-62
5 6	19211621 120183X	Washer 21/32 x 1 x 21 Ga. Bearing, Nylon
7	109413X 124526X	Grip Handle Bicycle Matte Blk
11	139865	Button, Plunger Link, Lift, Lh
12 13	139866 4939M	Link, Lift, Rh Spring, Retainer
	127218 73350800	Link, Front Nut, Jam, Hex 1/2-13 Unc
17	130171	Trunnion
18 19	73800800 139868	Nut, Lock w/washer 1/2-13 Unc Arm, Suspension, Rear
20	163552 140302	Spring, Retainer Bearing, Pvt Lft
32		Nut Crownlock 3/8-24

NOTE: All component dimensions given in U.S. inches 1 inch = 25.4 mm

TRACTOR - - MODEL NUMBER Y1242C

MOWER DECK



TRACTOR - - MODEL NUMBER Y1242C

MOWER DECK

KEY NO.	PART NO.	DESCRIPTION	KEY NO.	PART NO.	DESCRIPTION
1	164961	Mower Deck Assembly, 42"	45	4497H	Retainer
2	72140506	Bolt	46	137729	Screw, Thdrol 1/4-20 x 5/8 T
3	138017	Bracket Asm Fr. Sway Bar 3/42	48	133944	Washer, Hardened
4	138440	Bracket Asm Deck 42" Sway Bar	49	155066	Roller Assembly, Cam Follower
5	4939M	Retainer Spring	50	131340	Bolt, Shoulder #10-24 Grade 5
6	130832	Arm, Suspension, Rear	51	69180	Locknut
8	850857	Bolt 3/8-24 x 25 Grade 8 patched	52	139888	Bolt, Shoulder 5/16-18 UNC
9	10030600	Washer, Lock	53	131845	Arm Assembly, Pad, Brake
10	140296	Washer, Hardened	54	133943	Washer, Hardened
11	138498	Blade, 42" Mower Deck	55	155046	Arm, Idler
12	129895	Bearing, Ball #6204	56	122052X	Spacer, Retainer
13	137645	Shaft Assembly, Mandrel, Vented	58	140086	Spring Torsion Brakes
14	128774	Housing, Mandrel, Vented	59	141043	Guard TUV Idler
15	110485X	Bearing, Ball, Mandrel	67	162132	Knob Rd
16	140329	Stripper, Vented Mower Deck	68	144200	V-Belt, 42" Mower
17	72110610	Bolt, Rdhd Sqnk 3/8-16 x 1-1/4	71	142427	Rod, Clutch, Primary
18	72140505	Bolt, Carriage 5/16-18 x 5/8	72	131870	Spring, Retainer
19	132827	Bolt, Shoulder	73	127847	Arm, Clutch, Secondary
20	159770	Baffle, Vortex	74	121748X	Washer 25/32 x 1-5/8 x 16 Gauge
21 22	73580500 134753	Nut Stiffener Bracket	75 76	12000029 128903	Ring, Klip Rolt, Shouldor, 2/8,16,LINC x 1,44
22	131267	Bracket, Deflector Mower 42"	76	127845	Bolt, Shoulder 3/8-16 UNC x 1.44
23 24	105304X	Cap, Sleeve 80 x 112 Blk Mower	78	160570	Keeper, Spring Arm, Clutch, Primary
24	123713X	Spring, Torsion, Deflector 2 52	79	127498	Bushing, Large, Brass
26	110452X	Nut, Push Phos & Oil	80	153701	Spring, Mower Clutch
27	130968	Shield, Deflector 42" Blk	81	142028	Trunnion Adj
28	19111016	Washer 11/32 x 5/8 x 16 Gauge	82	73350600	Nut Hex Jam 3/8-16 UNC
29	131491	Rod, Hinge 42" 6 75 W/G	83	120958X	Washer, Sintered
30	157722	Screw Thdrol Washer Head	84	156084	Keeper, Belt, Idler
31	129963	Washer, Spacer Mower Vented	85	72140620	Bolt, Carriage 3/8-16 x 2-1/2 Gr. 5
32	153535	Pulley, Mandrel	92	73800600	Nut, Lock, Hex W/Ins 3/8-16 UNC
33	137266	Nut, Toplock 9/16	128	153390	Washer, Felt
34	72110614	Bolt		19132203	Spacer Washer 13/32 ID x 1-3/8 OD x
35	133835	Fastener, Christmas Tree	152	19132203	1/4
36	131494	Pulley, Idler, Flat	141	6266H	Washer Thrust .75 x 1.230
37	19131316	Washer 13/32 x 13/16 x 16 Gauge		130794	Mandrel Assembly (Includes Key
40	73680600	Nut		10070-	Numbers 8-10,12-15, 31 and 33)
41	133551	Rod, Pivot, with Nibs		164962	Mower Deck
43	140083	Rod, Clutch, Secondary, with Nibs		10-1002	
44	140088	Guard, Mandrel, LH	NOT	E. All compon	ent dimensions given in U.S. inches
				1 inch = 25.4	

SERVICE NOTES



SERVICE NOTES





Issued January 1980 Revised January 1991

LIMITED WARRANTIES FOR NEW PEERLESS GEAR POWER TRAIN COMPONENTS

WARRANTY

TECUMSEH

SERVICE

A. Products Warranted

Peerless Gear and Machine Division of Tecumseh Products Company ("Tecumseh"), subject to the limitations contained below, will, at its option, repair or replace, without charge for parts or labor only, any part of a new Power Train Component (which as used herein means and includes the transaxle, gear box, transmission, differential and right angle drives, and any part of the Power Train Component), EXCEPT any new Power Train Component incorporated in equipment used for commercial or rental purposes, which is found upon examination by any Tecumseh Authorized Service Outlet or by Tecumseh's factory in Grafton, Wisconsin, to be DEFECTIVE IN MATERIAL AND/OR WORKMANSHIP if received by Tecumseh or a Tecumseh Authorized Service Outlet for such examination within TWO YEARS from the date of sale to the original consumer purchaser of Peerless Series 820, 900, 910, 915, 920, 930 transaxles and Series 1100 angle drive and ONE YEAR for all other Peerless products. New Power Train Components incorporated in equipment used for NINETY (90) DAYS ONLY, and must be received by Tecumseh or by a Tecumseh Authorized Service Outlet for such examination within 90 days from the date of sale to the original purchaser. New Power Train Components are warranted for THIRTY (30) DAYS ONLY, and must be received by Tecumseh or by a Tecumseh Authorized Service Outlet for such examination within 90 days from the date of sale to the original purchaser. New Power Train Components are warranted for THIRTY (30) DAYS ONLY, and must be received by Tecumseh Authorized Service Outlet within 30 days from the date of sale to the original purchaser. New Power Train Components are warranted for THIRTY (30) DAYS ONLY, and must be received by Tecumseh Authorized Service Outlet within 30 days from the date of sale to the original purchaser.

B. Products And Items Not Warranted

- 1. Alterations or Modifications of Power Train Components.
- 2. Accidents, Normal Maintenance, Failure to follow the Original Equipment Manufacturer's Manual.

This warranty covers only parts of new Power Train Components which are found upon examination to be defective in material or workmanship as delivered to the original purchaser. This warranty does not cover defects caused by depreciation or damage caused by normal wear, accidents, improper maintenance, improper use or abuse of the product, failure to follow the instructions contained in an Instruction Manual for the operation of the Power Train Component and parts. The cost of normal maintenance and replacement of service items which are not defective shall be paid for by the original purchaser.

C. Securing Warranty Service

Warranty service can be arranged for by contacting either a Tecumseh Authorized Service Outlet (any Tecumseh Registered Service Dealer, Tecumseh Authorized Service Distributor, or Tecumseh Central Warehouse Distributor) or by contacting Tecumseh, c/o Service Manager, Engine and Transmission Group Service Division, 900 North Street, Grafton, Wisconsin 53024. Warranty service can only be performed by a Tecumseh Authorized Service Outlet or by Tecumseh at its factory in Grafton, Wisconsin. At the time of requesting warranty service, evidence must be presented of the date of sale to the original purchaser. The purchaser shall pay any charges for making service calls and/or for transporting the product to and from the place where the inspection and/or warranty work is performed. The purchaser shall be responsible for any damage or loss incurred in connection with the transportation of Power Train Components and/or part(s) of the Power Train Components submitted for inspection and/or warranty work.

D. Limitation of Damages and Implied Warranties

The foregoing EXPRESSED WARRANTY IS IN LIEU OF ALL OTHER EXPRESS WARRANTIES. Neither Tecumseh nor any of its affiliates makes any warranties, representations or promises, written or oral, as to the quality of the Power Train Component or any of its parts, other than as set forth herein.

ANY IMPLIED WARRANTY OF MERCHANTABILITY OR FITNESS FOR A PARTICULAR PURPOSE, TO THE EXTENT THAT EITHER MAY APPLY TO ANY PART(S) OF POWER TRAIN COMPONENTS, SHALL BE LIMITED IN DURATION TO THE PERIODS OF THE EXPRESSED WARRANTIES DEFINED IN PARAGRAPH A HEREOF. IN NO EVENT WILL TECUMSEH BE LIABLE FOR ANY INCIDENTAL, CONSEQUENTIAL OR SPECIAL DAMAGES AND/OR EXPENSES. Some states do not allow limitations on how long an implied warranty lasts or the exclusion or limitation of incidental or consequential damages, so the above limitation(s) or exclusion(s) may not apply to you. This warranty gives you specific legal rights and you may also have other legal rights which vary from state to state.

E. No Dealer Warranty

Tecumseh neither assumes nor authorizes any other person, natural or corporate, to assume for Tecumseh any other obligations or liabilities in connection with or with respect to any part(s) of a Power Train Component. The seller or dealer of part(s) of a Power Train Component has no authority, whatsoever, to make any representations or promises on behalf of Tecumseh or to modify the terms or limitations of Tecumseh's warranty in any way.

LIMITED WARRANTY

The Manufacturer warrants to the original consumer purchaser that this product as manufactured is free from defects in materials and workmanship. For a period of one (1) year from date of purchase by the original consumer purchaser, we will repair or replace, at our option, without charge for parts or labor incurred in replacing parts, any part which we find to be defective due to materials or workmanship. This Warranty is subject to the following limitations and exclusions.

- 1. This warranty does not apply to the engine. Please contact your nearest dealer where they will send the machine to the engine manufacturer.
- 2. Transportation charges for the movement of any power equipment unit or attachment are the responsibility of the purchaser. Transportation charges for any parts submitted for replacement under this warranty must be paid by the purchaser unless such return is requested by your dealer.
- 3. Battery Warranty: On products equipped with a Battery, we will replace, without charge to you, any battery which we find to be defective in manufacture, during the first ninety (90) days of ownership. After ninety (90) days, we will exchange the Battery, charging you 1/12 of the price of a new Battery for each full month from the date of the original sale. Battery must be maintained in accordance with the instructions furnished.
- 4. The Warranty period for any products used for rental or commercial purposes is limited to 90 days from the date of original purchase.
- 5. This Warranty applies only to products which have been properly assembled, adjusted, operated, and maintained in accordance with the instructions furnished. This Warranty does not apply to any product which has been subjected to alteration, misuse, abuse, improper assembly or installation, delivery damage, or to normal wear of the product.
- 6. Exclusions: Excluded from this Warranty are belts, blades, blade adapters, normal wear, normal adjustments, standard hardware and normal maintenance.
- 7. In case of any problem within the boundaries of this warranty, contact the nearest department store, indicate the model number, serial number and the date of purchase of your machine. This warranty does not apply to accidental damages. All implicit warranties are limited to the same time frames. Or contact:

E.M. Services 54 Rue Lambrechts 92400 Courbevoie France Telephone: (1) 46678078 Fax: (1) 46678095

THIS WARRANTY DOES NOT APPLY TO INCIDENTAL OR CONSEQUENTIAL DAMAGES. ANY IMPLIED WARRANTIES ARE LIMITED TO THE SAME TIME PERIODS STATED HEREIN.

