



REPAIR PARTS MANUAL MODEL NO. THB1250B Lawn Tractor



HOW TO USE THIS MANUAL

This manual is designed to provide the customer with a means to identify the parts on his/her tractor when ordering repair parts. The illustrations may or may not represent the actual assemblies; therefore, it is not recommended to use this manual as a guide to assemble or disassemble the tractor. Some hardware and parts are drawn larger in order to more readily identify them.

Each tractor has its own model number.

The model number for your tractor can be found on the fender under the seat.

When ordering parts, always give the following information:

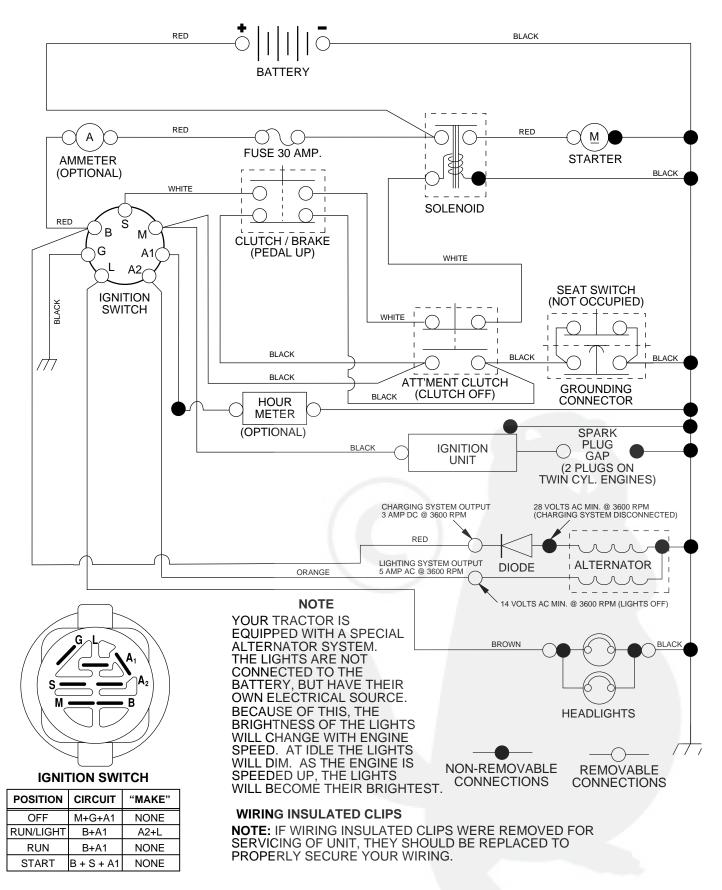
- Product "Lawn Tractor"
- Model Number "THB1250B"
- Part Number
- Part Description

TABLE OF CONTENTS

SCHEMATIC	3
ELECTRICAL	4-5
CHASSIS	6-7
DRIVE	8-9
STEERING WHEEL	10-11
ENGINE	
SEAT / DECALS	14-15
MOWER LIFT ASSEMBLY	
MOWER DECK	

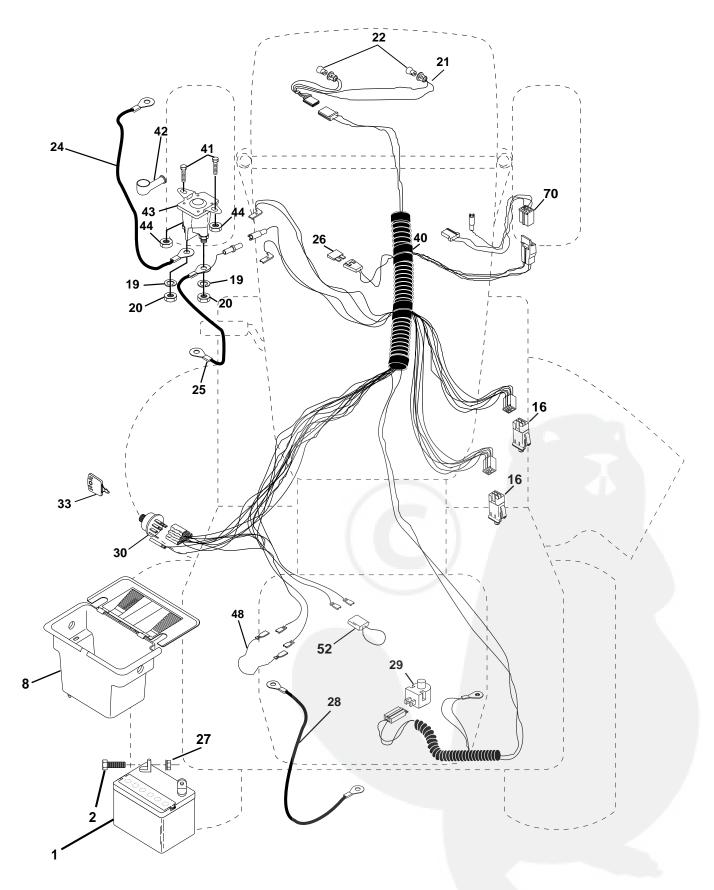
TRACTOR - - MODEL NUMBER THB1250B

SCHEMATIC



TRACTOR - - MODEL NUMBER THB1250B

ELECTRICAL



4

TRACTOR - - MODEL NUMBER THB1250B

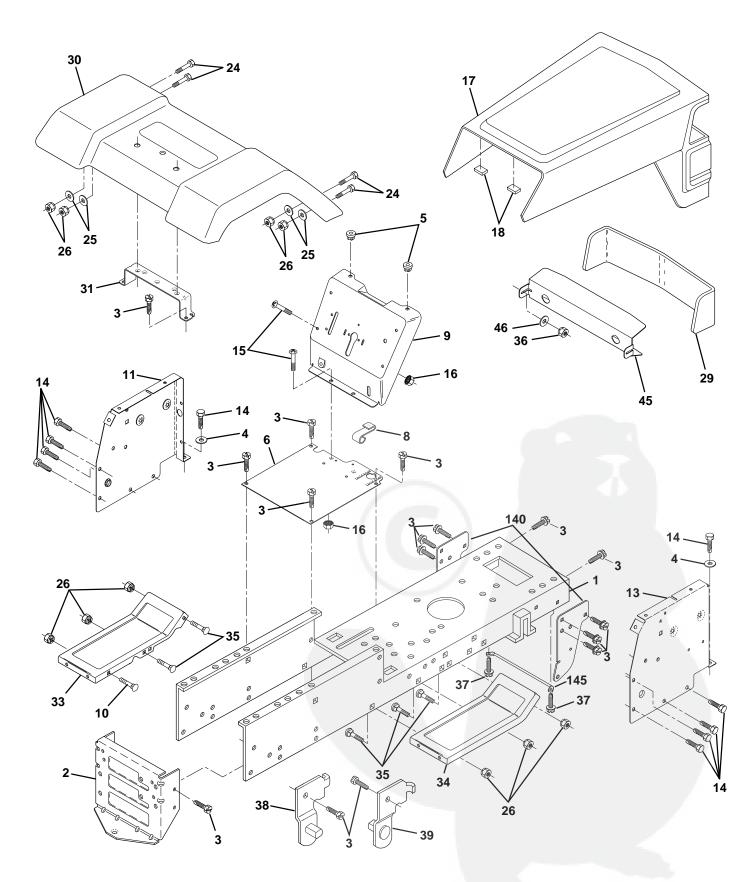
ELECTRICAL

KEY NO.		DESCRIPTION
1	144925	Battery 12 Volt 25 Amp
2	74760412 156417	Bolt Hex Hd 1/4-20unc X 3/4
	153664	Case Battery Switch Interlock Push-In
	10090400	Washer Lock 1/4
	73350400	Nut Jam Hex 1/4-20 Unc
	166181	Harness Asm Light W/4152J
	4152J	Bulb Light #1156
	4799J	Cable Battery 6 Ga 11"red
	146147	Cable Battery 6 Ga red W/ 16" Wire
	166180	Fuse 15 AMP
	73510400	Nut Keps Hex 1/4-20 Unc Cable Ground 6 Ga 12" black
	4207J 121305X	Switch Plunger Nc Gray
	163968	Switch, Ignition
	140401	Key Ign
	166151	Harness Ign
41	71110408	Bolt Blk Fin Hex 1/4-20 x 1/2
	131563	Cover Terminal Red
	145673	Solenoid
	73640400	Nut Keps Hex 1/4-20 Unc
	140844	Adapter Ammeter Rectangular
	141940	Protection Wire Loop
70	166658	Harness Eng Briggs/Tec Dual

NOTE: All component dimensions give in U.S. inches 1 inch = 25.4 mm.

TRACTOR - - MODEL NUMBER THB1250B

CHASSIS AND ENCLOSURES



TRACTOR - - MODEL NUMBER THB1250B

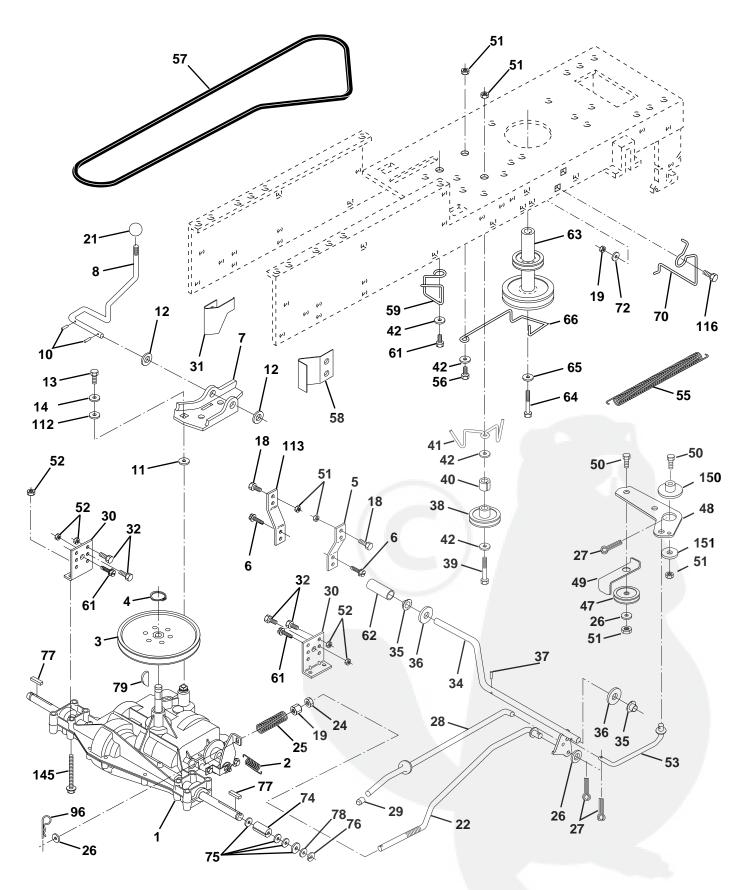
CHASSIS AND ENCLOSURES

KEY NO.	PART NO.	DESCRIPTION
1	165480	Chassis
2	140356	Drawbar
3	17490612	Screw, Thd., Roll. 3/8-16 x 3/4 Type-TT
4	19131216	Washer 13/32 x 3/4 x 16 Gauge
2 3 4 5 6	155272 155924X011	Bumper Hood/Dash Saddle
8	155138	Clip, Retainer Slide-On
9	166318X010	Dash
10	72140608	Bolt, Carriage 3/8-16 x 1
11	155927	Dashboard, panel LH
13	169117X010	Dashboard, panel RH
14	17490608	Hex head tread rolling screw 3/8-16 x 1/2 Ty-tt
15	74180512	Machine screw 5/16-18 unc x 3/4
16	73510500	Nut, Keps 5/16-18 Unc
17	133956X421	Hood/Grille Asm Welded Rally LT
18	126938X	Bumper Hood
24	74780616	Bolt, Hex Head, Fin. 3/8-16 x 1 Grade 5
25	19131312	Washer 13/32 x 13/16 x12 Gauge
26	73800600	Nut Lock Hex w/Ins. 3/8-16 Unc
29	133805	Lens Grille
30	166884X550	Fender
31	136619	Fender Bracket
33 34	145244X550 145243X550	Footrest, LH
34 35	72110606	Footrest, RH Bolt 3/8-16 X 3/4
36	108067X	Nut Pal. #W140268B02
37	17490508	Screw Thjdrol 5/16-18 x 1/2
38	139886	Mower Pivot Bracket, LH
39	139887	Mower Pivot Bracket, RH
	132257	Bezel light
	127316X	Retainer
	158418	Bracket Chassis Front
145	156524	Rod Pivot Chassis/Hood
	5479J	Button Plug

NOTE: All component dimensions given in U.S. inches 1 inch = 25.4 mm

TRACTOR - - MODEL NUMBER THB1250B

DRIVE



TRACTOR - - MODEL NUMBER THB1250B

79

96

2228M

4497H

DRIVE

KEY PART NO NO

NO.	DESCRIPTION
NO. 146682 123666X 12000028 121520X 17490512 162240 131679 76020416 105701X 19151216 74550412 10040400	Transaxle Peerless 205-544C (Order Parts From Transaxle Manufacturer) Spring Return Brake T/a Zinc Pulley Transaxle 18" tires Ring Retainer # 5100-62 Strap Torque 30 Degrees Screw Thdrol 5/16-18 X 3/4 TYT Bracket T/A Saddle Shift Rod Shifter Pin Cotter 1/8 X 1 Cad Washer Plate Shf 388 Sq Hole Washer 15/32 x 3/4 x 16 Ga. Bolt 1/4-28 Unf Gr 8 W/Patch Washer Lock Hvy Helical 1/4
74780616	Bolt, Fin Hex 3/8-16 UNC x 1 Gr. 5
73800600	Nut Lock 3/8-16 Unc
106933X	Knob
130804	Rod Brake Blk Zinc 26 840
73350600	Nut Hex Jam 3/8-16 Unc
106888X	Spring Rod Brake 2 00 Zinc
19131316	Washer 13/32 X 13/16 X 16 Ga
76020412	Pin Cotter 1/8 X 3/4 Cad
145204 71673	Rod Brake Parking LT/YT Cap Brake Parking Black Bracket Mtg Transaxle
127275X	Keeper Belt LH LT 14 Ga
74760512	Bolt Hex Hd 5/16-18unc X 3/4
155071	Shaft Asm Pedal Foot
120183X	Bearing Nylon Blk 629 ld
19211616	Washer 21/32 X 1 X 16 Ga
1572H	Pin Roll 3/16 X 1"
131494	Pulley Idler Flat
74760644	Bolt Fin Hex 3/8-16unc X 2-3/4
4470J	Spacer Split 395 X 59 Bzp
	NO. 146682 123666X 12000028 121520X 17490512 162240 131679 76020416 105701X 19151216 74550412 10040400 74780616 73800600 106933X 130804 73350600 106933X 130804 73350600 106888X 19131316 76020412 145204 71673 130807 127275X 74760512 155071 120183X 19211616 1572H 131494 74760644

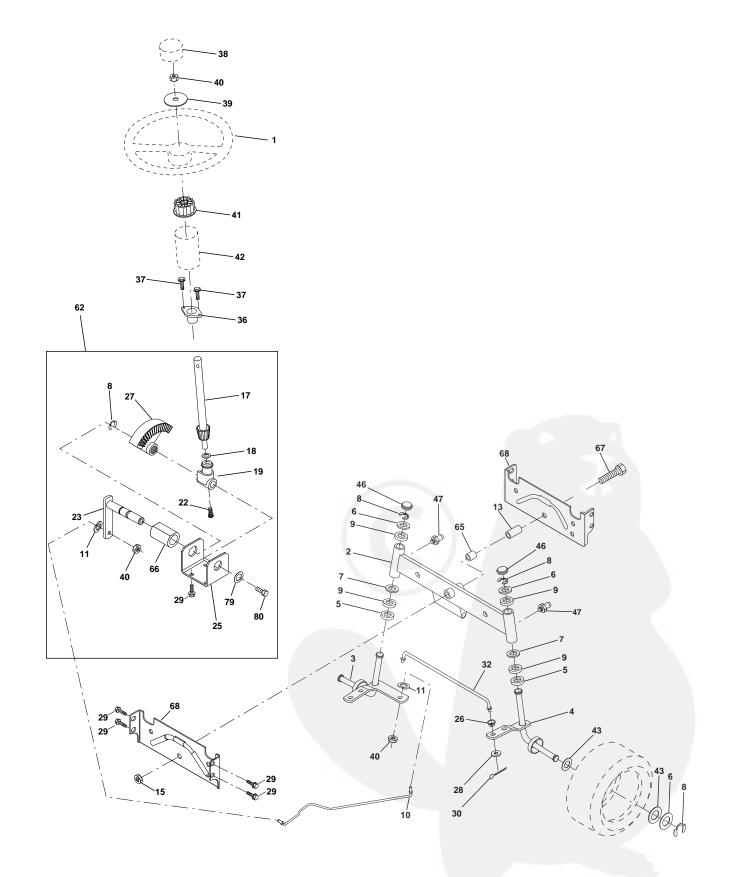
KEY PART NO. NO. DESCRIPTION 41 165838 Keeper Belt Retainer Idler 42 19131312 Washer 13/32 X 13/16 X 12 Ga Pulley Idler V Groove Plastic 47 127783 Bellcrank Clutch Grnd Drv Stl 48 154407 49 123205X Retainer Belt Style Spring 50 74760624 Bolt Hex Hd 3/8-16unc X 1-1/2 Nut Crownlock 3/8-16 Unc 51 73680600 Nut Crownlock 5/16-18 Unc 52 73680500 53 105710X Link Clutch 105709X 55 56 74760620 130801 57 58 127274X 59 140312 61 17490612 62 8883R 63 140186 Bolt Hex 64 71170764 65 10040700 66 154778 70 134683 72 19132012 74 137057 75 121749X 12000001 76 77 123583X 78 121748X

Spring Return Clutch 6 75 Bolt Fin Hx 3/8-16 X 1/4 V-Belt Ground Drive 95 25 Keeper Belt RH LT Pnt/zinc 16g Keeper Belt Span Ctr Screw Thdrol 3/8-16x3/4 Ty-tt Cover Pedal Blk Round Engine Pulley LT/YT Washer Lock Hvy Hlcl Spr 7/16 Keeper Belt Engine Foolproof Guide Belt Mower Drive RH Washer 13/32 X 1-1/4 X 12 Ga Spacer Axle Washer 25/32 X 1 1/4 X 16 Ga E-ring #5133-75 Key Square 2 0 X 1845/ 1865 Washer 25/32 X 1-5/8 X 16 Ga Key Woodruff #9 3/16 x 3/4 **Retainer Spring** Washer 9/32 x 3/4 x 10 Ga. 112 19091210 Strap Torque LT Bolt Rdhd Sq Neck 3/8-16 x 1.25 113 127285X

- 116 72110610 145 74490540 Bolt Hex Flghd 5/16-18 x Gr. 5 Bushing Bellcrank Grd Drive Washer 13/32 x 2 x 10 Ga. 150 **165850** 151 19133210
- NOTE: All component dimensions given in U.S. inches 1 inch = 25.4 mm

TRACTOR - - MODEL NUMBER THB1250B

STEERING WHEEL



TRACTOR - - MODEL NUMBER THB1250B

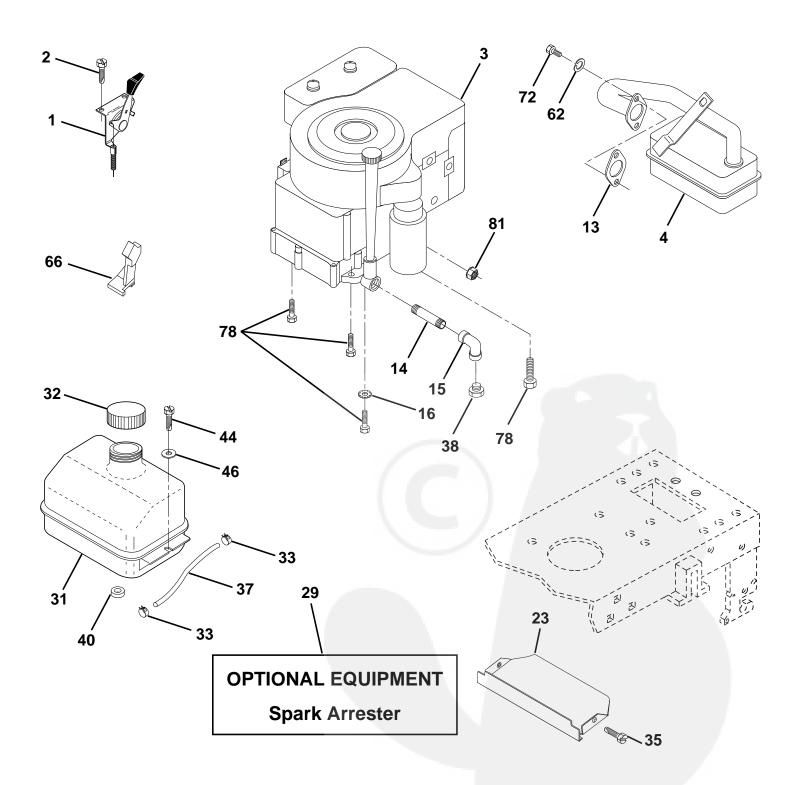
STEERING WHEEL

KEY PART NO. NO.	DESCRIPTION
NO. NO. 1 133741 2 154427 3 156483 4 157473 5 6266H 6 121748X 7 19272016 8 12000029 9 3366R 10 156438 11 10040600 13 154779 15 73901000 17 156545 18 57079 19 160395 22 165857 23 165851 25 154406 26 126847X	DESCRIPTION Wheel, Steering Asm. Axle, Rear Asm., Spindle, Lh Asm., Spindle, Rh Bearing, Thrust, Hardened Washer 25/32 x 1-5/8 x 16 Ga. Washer 27/32 x 1-1/4 x 16 Ga. Ring, Clip Bearing Link, Drag Washer, Lock Bearing, Axle Nut, Jam Hex w/Washer Insert 5/8-11 UNC Asm. Shaft, Steering Washer, Thrust .515 x .750 x .033 Support, Shaft Screw Hex Wsh Hd Torx Shaft Asm., Pitman Bracket, Steering Bushing, Link, Drag
27 136874	Gear, Sector
28 19131416	Washer 13/32 x 7/8 x 16 Ga.
29 17490612	Screw, Thdrol 3/8-16 x 3/4 Type TT
30 76020412	Pin, Cotter
32 130465	Rod, Tie
36 155099	Bushing, Steering
37 152927	Screw
38 133742	Insert, Steering
39 19133808	Washer 13/32 x 2-3/8 x 8 Ga.
40 7810H	Nut
41 104820X	Adapter, Steering
42 124418X	Boot, Shaft Steering Blk
43 121749X	Washer 25/32 x 1-1/4 x 16 Ga.
46 121232X	Cap, Spindle
47 6855M	Fitting, Grease
62 167903	Kit, Steering Asm, Service
65 154780	Spacer Axle
66 154404	Bearing Arm Pittman
67 74781044	Bolt, FinHex 5/8-11 UNC x 2-3/4
68 154429	Axle, Brace
79 19132012	Washer 13/32 x 1-1/4 x 12 Ga.
80 74950612	Bolt Hex Nylon 3/8-16 x 3/4

NOTE: All component dimensions given in U.S. inches 1 inch = 25.4 mm

TRACTOR - - MODEL NUMBER THB1250B

ENGINE



TRACTOR - - MODEL NUMBER THB1250B

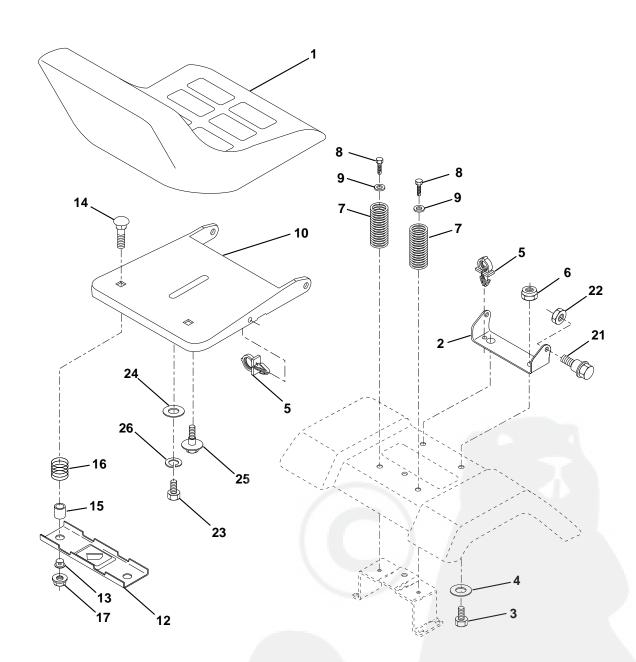
ENGINE

KEY NO.	PART NO.	DESCRIPTION		
1	132623 17720410	Control Th/ch 15.10 Teec Screw Hex Thd Cut 1/4-20x5/8 T		
2 3		Engine Briggs 289707 (Order Parts From Engine Manufacturer)		
4	137348	Muffler Exhaust B&S		
13	165291	Gasket		
14	13280324	Nipple Pipe 3/8 Npt X 3"		
	13200300	Elbow Std 90 Degree 3/8-18 Npt		
	11050600	Washer Lock Ext Tooth 3/8		
	159880	Shield Browning / Debris Guard		
	137180	Kit Spark Arrestor (Flat Scrn)		
	109202X	Tank Fuel Front 1.25		
	140527	Cap Asm Fuel		
33	123487X	Clamp Hose Blk		
	17490512	Screw Thdrol 5/16-18 x 3/4 TYT		
	137040	Line Fuel		
38		Plug Oil Drain		
		(Order From Engine Manufacturer)		
40	124028X	Bushing Snap Nyl Blk Fuel Line		
	17490412	Screw Hexwsh Thdrol 1/4-20x3/4		
	19091416	Washer 9/32 X 7/8 X 16 Ga		
62	10040500	Washer 5/16		
66	127951	Stop Throttle 3000 RPM		
	71070512	Screw 5/16-18 x 3/4		
78	17490620	Screw Thdrol 3/8-16x1-1/4 TYTT		
81	128861	Nut Flange 1/4-20 Starter Nut		
NOTE: All component dimensions given in U.S. inches				

NOTE: All component dimensions given in U.S. inches. 1 inch = 25.4 mm.

TRACTOR - - MODEL NUMBER THB1250B

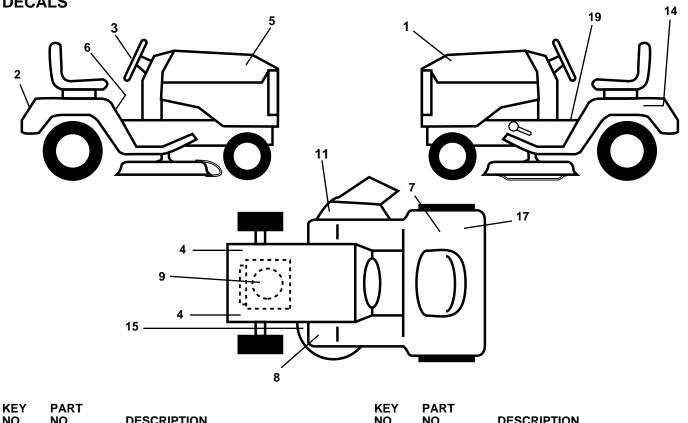
SEAT



KEY NO.	PART NO.	DESCRIPTION	KEY NO.	PART NO.	DESCRIPTION
1	127427	Seat	14	72050412	Nut, Crownlock 1/4-20 x 1-1/2
2	140551	Bracket, Pivot, Seat	15	134300	Spacer, Split
3	74760616	Bolt	16	121250X	Spring
4	19131610	Washer 13/32 x 1 x 10 Ga.	17	123976X	Nut, Lock, Flange 1/4 Gr. 5
5	145006	Clip, Push-in	21	153236	Bolt, Shoulder 5/16-18 UNC
6	73800600	Nut	22	73800500	Nut
7	124181X	Spring, Seat	23	74780814	Bolt Fin Hex 1/2 - 13 x 7/8 Gr. 5
8	17490616	Screw, Thdrol 3/8-16 x 1	24	19171912	Washer 17/32 x 1-3/16 x 12 Ga.
9	19131614	Washer 13/32 x 1 x 14 Ga.	25	127018X	Bolt Shoulder 5/16-18 x .62
10	155925	Pan, Seat	26	10040800	Washer Lock Hvy Hclc Spr 1/2
12	121246X	Bracket, Mounting, Switch, Sea	at		
13	121248X	Bushing, Nylon	NOT	E: All com 1 inch = 2	ponent dimensions given in U.S. inches 25.4 mm

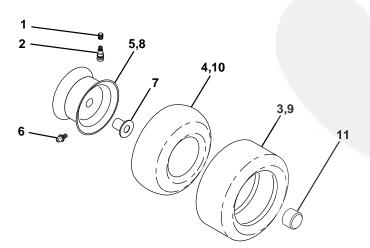
TRACTOR - - MODEL NUMBER THB1250B

DECALS



NO.	NO.	DESCRIPTION	NO.	NO.	DESCRIPTION
1	164798	Decal, Hood LH	14	145005	Decal, Battery Dan/Poi P/L Symbols
2	164801	Decal Fender Logo	15	160396	Decal, V-Belt
3	164799	Decal Ins. Strg Whl	17	126187X	Decal, 100 DBA
4	159736	Decal, Chassis Hot Muffler	19	140837	Decal, Parking Brake
5	164797	Decal, Hood RH		162598	Decal, Drawbar Load Limit
6	145498	Decal, Read Owner's Manual Syms		138311	Decal, Handle, Lift, Height Adjust (Lift
7	145437	Decal, Europe Stand CE			Handle
8	159737	Decal, Brake/Clutch		133671	Pad Footrest
9	165297	Decal, HP Engine		169016	Manual, Operator's (European)
11	145494	Decal, Mower Cutfinger Symbol		169017	Manual, Repair Parts

TIRES AND WHEELS

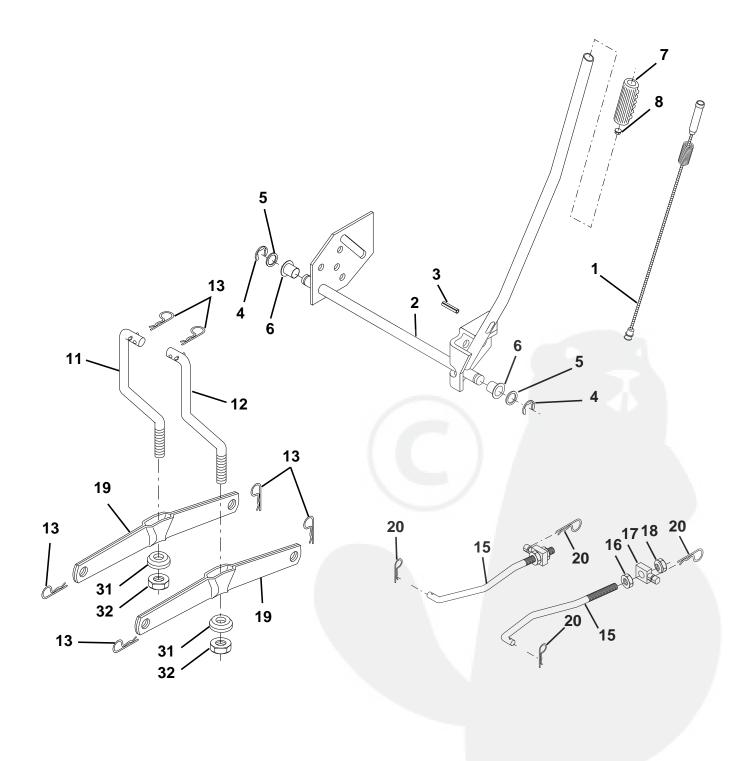


KEY NO.	PART NO.	DESCRIPTION
1 2 3 4 5 6 7 8 9 10 11	59192 65139 106222X 59904 106732X421 278H 9040H 106108X421 124635X 7152J 104757X 144334	Cap, Valve Stem, Valve Tire Front Tube, Front (not furnished) Rim, Asm. Front Grease Fitting (rear tire only) Bearing, Flange (front tire only) Rim, Asm. Rear Tire, Rear Tube, Rear (not furnished) Cap, Axle Sealant, Tire (10 oz. Tube)

NOTE: All component dimensions given in U.S. inches 1 inch = 25.4 mm

TRACTOR - - MODEL NUMBER THB1250B

MOWER LIFT



TRACTOR - - MODEL NUMBER THB1250B

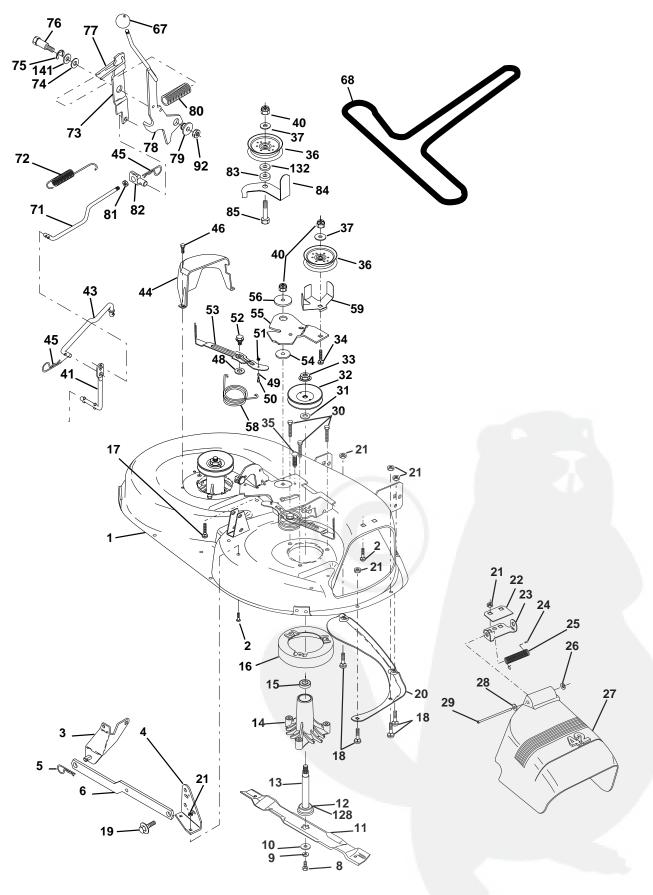
MOWER LIFT

KEY NO.	PART NO.	DESCRIPTION
8 11 12 13 15 16 17 18 19 20	139865 139866 4939M 127218 73350800 130171 73680800 139868	Asm. Inner Wire w/Plunger Asm., Shaft, Lift Pin, Groove Ring, E #5133-62 Washer 21/32 x 1 x 21 Ga. Bearing, Nylon Grip Handle Bicycle Matte Blk Button, Plunger Link, Lift, Lh Link, Lift, Rh Spring, Retainer Link, Front Nut, Jam, Hex 1/2-13 Unc Trunnion Nut Crownlock 1/2-13 Unc Arm, Suspension, Rear Spring, Retainer Bearing, Pvt Lft
32		Nut Crownlock 3/8-24

NOTE: All component dimensions given in U.S. inches 1 inch = 25.4 mm

TRACTOR - - MODEL NUMBER THB1250B

MOWER DECK



TRACTOR - - MODEL NUMBER THB1250B

MOWER DECK

KEY NO.	PART NO.	DESCRIPTION	KEY NO.	PART NO.	DESCRIPTION
1	164961	Mower Deck Assembly, 42"	45	4497H	Retainer
2	72140506	Bolt	46	137729	Screw, Thdrol 1/4-20 x 5/8 T
3	138017	Bracket Asm Fr. Sway Bar 3/42	48 49	133944 155066	Washer, Hardened
4 5	138440 4939M	Bracket Asm Deck 42" Sway Bar Retainer Spring	49 50	131340	Roller Assembly, Cam Follower Bolt, Shoulder #10-24 Grade 5
6	130832	Arm, Suspension, Rear	51	69180	Locknut
8	850857	Bolt 3/8-24 x 25 Grade 8 patched	52	139888	Bolt, Shoulder 5/16-18 UNC
9	10030600	Washer, Lock	53	131845	Arm Assembly, Pad, Brake
10	140296	Washer, Hardened	54	133943	Washer, Hardened
11	138498	Blade, 42" Mower Deck	55	155046	Arm, Idler
12	129895	Bearing, Ball #6204	56	122052X	Spacer, Retainer
13	137645	Shaft Assembly, Mandrel, Vented	58	140086	Spring Torsion Brakes
14	128774	Housing, Mandrel, Vented	59	141043	Guard TUV Idler
15	110485X	Bearing, Ball, Mandrel	67	162132	Knob Rd
16	140329	Stripper, Vented Mower Deck	68	144200	V-Belt, 42" Mower
17 18	72110610	Bolt, Rdhd Sqnk 3/8-16 x 1-1/4	71 72	142427 131870	Rod, Clutch, Primary
10	72140505 132827	Bolt, Carriage 5/16-18 x 5/8 Bolt, Shoulder	72	127847	Spring, Retainer Arm, Clutch, Secondary
20	159770	Baffle, Vortex	74	121748X	Washer $25/32 \times 1-5/8 \times 16$ Gauge
21	73580500	Nut	75	12000029	Ring, Klip
22	134753	Stiffener Bracket	76	128903	Bolt, Shoulder 3/8-16 UNC x 1.44
23	131267	Bracket, Deflector Mower 42"	77	127845	Keeper, Spring
24	105304X	Cap, Sleeve 80 x 112 Blk Mower	78	160571	Arm, Clutch, Primary
25	123713X	Spring, Torsion, Deflector 2 52	79	127498	Bushing, Large, Brass
26	110452X	Nut, Push Phos & Oil	80	153701	Spring, Mower Clutch
27	130968	Shield, Deflector 42" Blk	81	73350600	Nut Hex Jam 3/8-16 UNC
28	19111016	Washer 11/32 x 5/8 x 16 Gauge	82	142028	Trunnion Adj
29	131491	Rod, Hinge 42" 6 75 W/G	83	120958X	Washer, Sintered
30	157722	Screw Thdrol Rolling Washer Head	84	156084	Keeper, Belt, Idler
31	129963	Washer, Spacer Mower Vented	85	72140620	Bolt, Carriage 3/8-16 x 2-1/2 Gr. 5
32	153535	Pulley, Mandrel	92 128	73800600 153390	Nut, Lock, Hex W/Ins 3/8-16 UNC
33 34	137266 72110614	Nut, Toplock 9/16 Bolt	132	19132203	Washer, Felt Spacer Washer 12/22 ID x 1 3/8 OD x
34 35	133835	Fastener. Christmas Tree	132	19132203	Spacer Washer 13/32 ID x 1-3/8 OD x 1/4
36	131494	Pulley, Idler, Flat	141	6266H	Washer Thrust .75 x 1.230
37	19131316	Washer 13/32 x 13/16 x 16 Gauge		130794	Mandrel Assembly (Includes Key
40	73680600	Nut		100701	Numbers 8-10,12-15, 31 and 33)
41	133551	Rod, Pivot, with Nibs		164962	Mower Deck
43	140083	Rod, Clutch, Secondary, with Nibs	NOT		
44	140088	Guard, Mandrel, LH	NOT	E: All component 1 inch = 25.4	ent dimensions given in U.S. inches mm

SERVICE NOTES



SERVICE NOTES





Issued January 1980 Revised January 1991

LIMITED WARRANTIES FOR NEW PEERLESS GEAR POWER TRAIN COMPONENTS

WARRANTY

TECUMSEH

SERVICE

A. Products Warranted

Peerless Gear and Machine Division of Tecumseh Products Company ("Tecumseh"), subject to the limitations contained below, will, at its option, repair or replace, without charge for parts or labor only, any part of a new Power Train Component (which as used herein means and includes the transaxle, gear box, transmission, differential and right angle drives, and any part of the Power Train Component), EXCEPT any new Power Train Component incorporated in equipment used for commercial or rental purposes, which is found upon examination by any Tecumseh Authorized Service Outlet or by Tecumseh's factory in Grafton, Wisconsin, to be DEFECTIVE IN MATERIAL AND/OR WORKMANSHIP if received by Tecumseh or a Tecumseh Authorized Service Outlet for such examination within TWO YEARS from the date of sale to the original consumer purchaser of Peerless Series 820, 900, 910, 915, 920, 930 transaxles and Series 1100 angle drive and ONE YEAR for all other Peerless products. New Power Train Components incorporated in equipment used for NINETY (90) DAYS ONLY, and must be received by Tecumseh or by a Tecumseh Authorized Service Outlet for such examination within 90 days from the date of sale to the original purchaser. New Power Train Components are warranted for THIRTY (30) DAYS ONLY, and must be received by Tecumseh Authorized Service Outlet within 30 days from the date of sale to the original purchaser. New Power Train Components are warranted for THIRTY (30) DAYS ONLY, and must be received by Tecumseh Authorized Service Outlet within 30 days from the date of sale to the original purchaser.

B. Products And Items Not Warranted

- 1. Alterations or Modifications of Power Train Components.
- 2. Accidents, Normal Maintenance, Failure to follow the Original Equipment Manufacturer's Manual.

This warranty covers only parts of new Power Train Components which are found upon examination to be defective in material or workmanship as delivered to the original purchaser. This warranty does not cover defects caused by depreciation or damage caused by normal wear, accidents, improper maintenance, improper use or abuse of the product, failure to follow the instructions contained in an Instruction Manual for the operation of the Power Train Component and parts. The cost of normal maintenance and replacement of service items which are not defective shall be paid for by the original purchaser.

C. Securing Warranty Service

Warranty service can be arranged for by contacting either a Tecumseh Authorized Service Outlet (any Tecumseh Registered Service Dealer, Tecumseh Authorized Service Distributor, or Tecumseh Central Warehouse Distributor) or by contacting Tecumseh, c/o Service Manager, Engine and Transmission Group Service Division, 900 North Street, Grafton, Wisconsin 53024. Warranty service can only be performed by a Tecumseh Authorized Service Outlet or by Tecumseh at its factory in Grafton, Wisconsin. At the time of requesting warranty service, evidence must be presented of the date of sale to the original purchaser. The purchaser shall pay any charges for making service calls and/or for transporting the product to and from the place where the inspection and/or warranty work is performed. The purchaser shall be responsible for any damage or loss incurred in connection with the transportation of Power Train Components and/or part(s) of the Power Train Components submitted for inspection and/or warranty work.

D. Limitation of Damages and Implied Warranties

The foregoing EXPRESSED WARRANTY IS IN LIEU OF ALL OTHER EXPRESS WARRANTIES. Neither Tecumseh nor any of its affiliates makes any warranties, representations or promises, written or oral, as to the quality of the Power Train Component or any of its parts, other than as set forth herein.

ANY IMPLIED WARRANTY OF MERCHANTABILITY OR FITNESS FOR A PARTICULAR PURPOSE, TO THE EXTENT THAT EITHER MAY APPLY TO ANY PART(S) OF POWER TRAIN COMPONENTS, SHALL BE LIMITED IN DURATION TO THE PERIODS OF THE EXPRESSED WARRANTIES DEFINED IN PARAGRAPH A HEREOF. IN NO EVENT WILL TECUMSEH BE LIABLE FOR ANY INCIDENTAL, CONSEQUENTIAL OR SPECIAL DAMAGES AND/OR EXPENSES. Some states do not allow limitations on how long an implied warranty lasts or the exclusion or limitation of incidental or consequential damages, so the above limitation(s) or exclusion(s) may not apply to you. This warranty gives you specific legal rights and you may also have other legal rights which vary from state to state.

E. No Dealer Warranty

Tecumseh neither assumes nor authorizes any other person, natural or corporate, to assume for Tecumseh any other obligations or liabilities in connection with or with respect to any part(s) of a Power Train Component. The seller or dealer of part(s) of a Power Train Component has no authority, whatsoever, to make any representations or promises on behalf of Tecumseh or to modify the terms or limitations of Tecumseh's warranty in any way.

LIMITED WARRANTY

The Manufacturer warrants to the original consumer purchaser that this product as manufactured is free from defects in materials and workmanship. For a period of one (1) year from date of purchase by the original consumer purchaser, we will repair or replace, at our option, without charge for parts or labor incurred in replacing parts, any part which we find to be defective due to materials or workmanship. This Warranty is subject to the following limitations and exclusions.

- 1. This warranty does not apply to the engine. Please contact your nearest dealer where they will send the machine to the engine manufacturer.
- 2. Transportation charges for the movement of any power equipment unit or attachment are the responsibility of the purchaser. Transportation charges for any parts submitted for replacement under this warranty must be paid by the purchaser unless such return is requested by your dealer.
- 3. Battery Warranty: On products equipped with a Battery, we will replace, without charge to you, any battery which we find to be defective in manufacture, during the first ninety (90) days of ownership. After ninety (90) days, we will exchange the Battery, charging you 1/12 of the price of a new Battery for each full month from the date of the original sale. Battery must be maintained in accordance with the instructions furnished.
- 4. The Warranty period for any products used for rental or commercial purposes is limited to 90 days from the date of original purchase.
- 5. This Warranty applies only to products which have been properly assembled, adjusted, operated, and maintained in accordance with the instructions furnished. This Warranty does not apply to any product which has been subjected to alteration, misuse, abuse, improper assembly or installation, delivery damage, or to normal wear of the product.
- 6. Exclusions: Excluded from this Warranty are belts, blades, blade adapters, normal wear, normal adjustments, standard hardware and normal maintenance.
- 7. In case of any problem within the boundaries of this warranty, contact the nearest department store, indicate the model number, serial number and the date of purchase of your machine. This warranty does not apply to accidental damages. All implicit warranties are limited to the same time frames. Or contact:

E.M. Services 54 Rue Lambrechts 92400 Courbevoie France Telephone: (1) 46678078 Fax: (1) 46678095

THIS WARRANTY DOES NOT APPLY TO INCIDENTAL OR CONSEQUENTIAL DAMAGES. ANY IMPLIED WARRANTIES ARE LIMITED TO THE SAME TIME PERIODS STATED HEREIN.