

REPAIR PARTS MANUAL MODEL NO. RE14542D

Lawn Tractor



HOW TO USE THIS MANUAL

This manual is designed to provide the customer with a means to identify the parts on his/her tractor when ordering repair parts. The illustrations may or may not represent the actual assemblies; therefore, it is not recommended to use this manual as a guide to assemble or disassemble the tractor. Some hardware and parts are drawn larger in order to more readily identify them.

Each tractor has its own model number.

The model number for your tractor can be found on the fender under the seat.

When ordering parts, always give the following information:

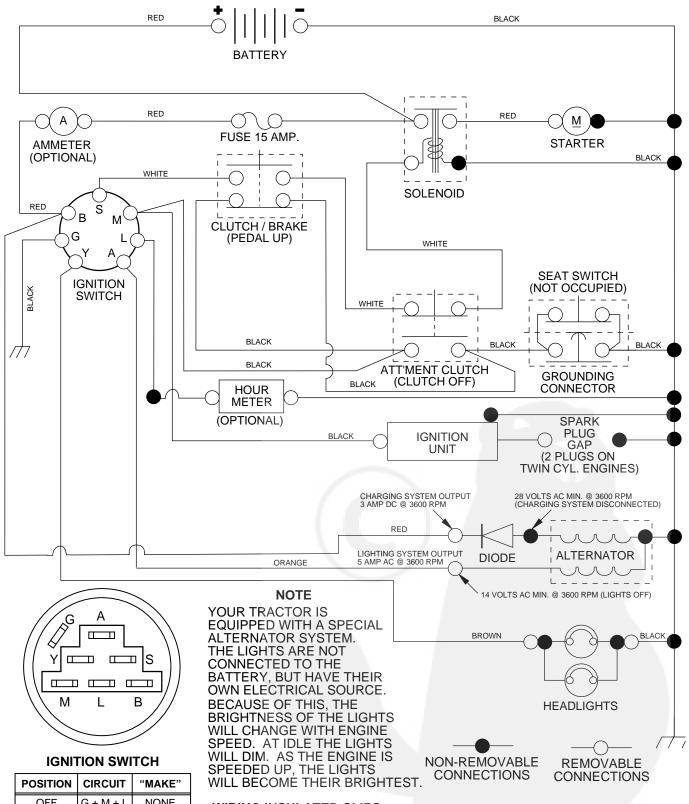
- Product "Tractor"
- Model Number "RE14542D"
- Part Number
- Part Description

TABLE OF CONTENTS

SCHEMATIC	3
ELECTRICAL	4-5
CHASSIS AND ENCLOSURES	6-7
DRIVE	8-9
SEAT	10
DECALS	11
STEERING WHEEL	12-13
ENGINE	
MOWER LIFT	16-17
MOWER DECK	18-19
WARRANTY	23

TRACTOR - - MODEL NUMBER RE14542D

SCHEMATIC



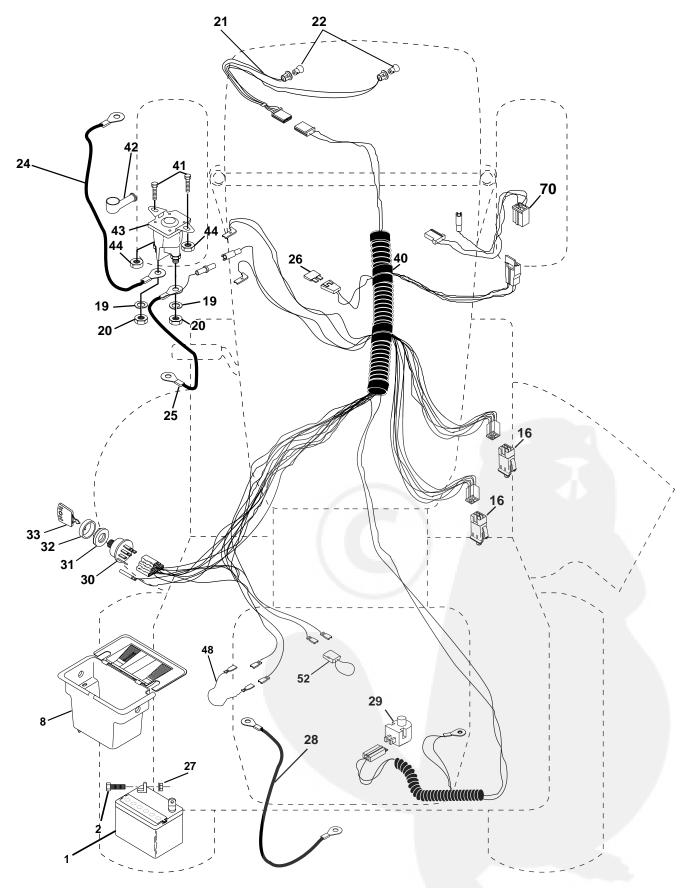
POSITION	CIRCUIT	"MAKE"
OFF	G + M + L	NONE
RUN/LIGHT	B+L	A + Y
RUN	B + L	NONE
START	B+L+S	NONE

WIRING INSULATED CLIPS

NOTE: IF WIRING INSULATED CLIPS WERE REMOVED FOR SERVICING OF UNIT, THEY SHOULD BE REPLACED TO PROPERLY SECURE YOUR WIRING.

TRACTOR - - MODEL NUMBER RE14542D

ELECTRICAL



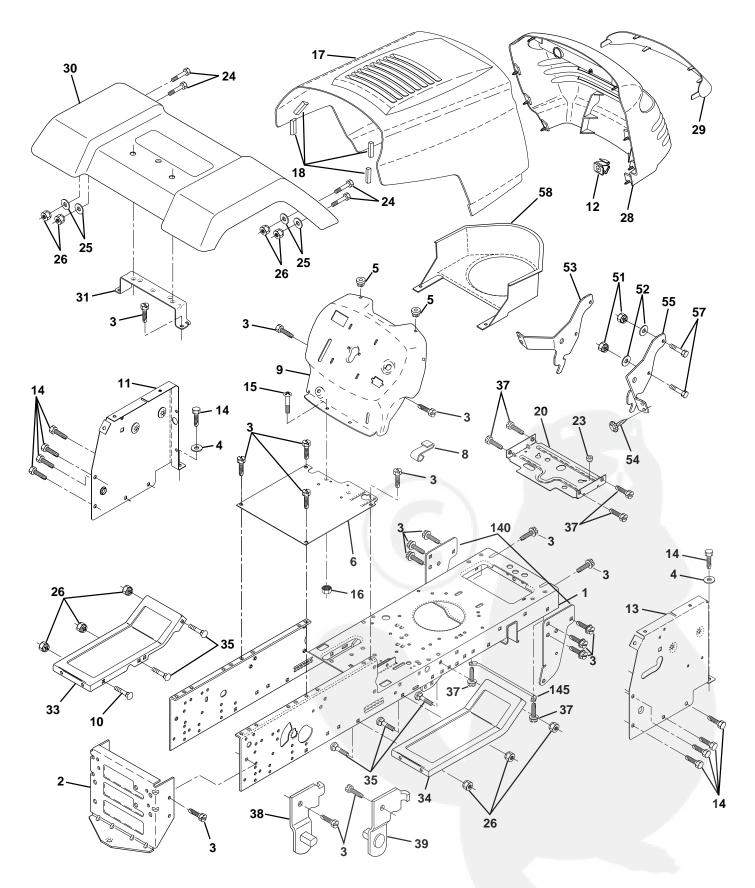
TRACTOR - - MODEL NUMBER RE14542D

ELECTRICAL

KEY NO.	PART NO.	DESCRIPTION
19 20 21 22 24 25 26 27 28 29 30 31 32 33 40 41 42 43 44 48	153664 10090400 73350400 166181 4152J 4799J 146147 166180 73510400 4207J 121305X 140301 124211X 141226 122147X 166145 71110408 131563	Battery 12 Volt 25 AMP Bolt Hex Hd 1/4-20unc X 3/4 Case Battery Switch Interlock Push-In Washer Lock 1/4 Nut Jam Hex 1/4-20 Unc Harness Asm Light W/4152j Bulb Light #1156 Cable Battery 6 Ga 11" red Cable Battery 6 Ga 44" red Fuse 15 AMP Nut Keps Hex 1/4-20 Unc Cable Ground 6 Ga 12" black Switch Plunger Nc Gray Switch Ign 4 pos w/lights Nut Ignition Cover Sw Ignition Key Ign Modleded Generic Harness Ignition LT Bolt Blk Fin Hex 1/4 - 20 x 1/2 Cover Terminal Red Solenoid Nut Keps Hex 1/4-20 Unc Adapter Ammeter Protection Wire Loop Harness, Eng.

TRACTOR - - MODEL NUMBER RE14542D

CHASSIS AND ENCLOSURES



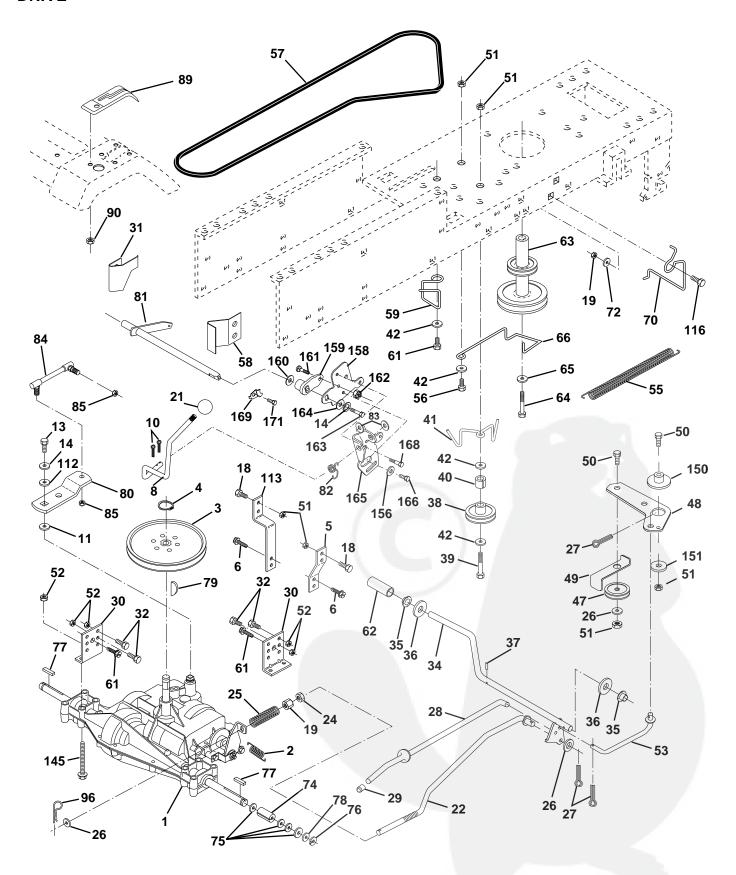
TRACTOR - - MODEL NUMBER RE14542D

CHASSIS AND ENCLOSURES

KEY NO.	PART NO.	DESCRIPTION
1 2 3 4 5 6 8 9 10 11 12 13 14 15 16 17 18 20 23 24 25 26 28 29 20	165480 140356 17060612 19131216 155272 155923 155138 161937X011 72140608 155927 145660 169117X010 17490608 74180512 73510500 159639X505 126938X 156437 124028X 74780616 19131312 73800600 157373 140273X599	Chassis LT Stamping 98 Drawbar, Stretch 94 Screw 3/8-16 x 3/4 Washer 13/32 x 3/4 x 16 Gauge Bumper Hood/Dash Saddle LT Fender Shift Clip Retainer Slide-On Dash P/L Bolt, Rdhd Sqnk 3/8-16 x 1 Panel Asm.Dash LH Clip Tinnerman Grille P/L Dash, Panel RH Screw Thdrol 3/8-16 x 1/2 Ty-tt Screw Mach.Trhd 5/16-18 UNC x 3/4 Nut Keps 5/16-18 UNC Hood Pnt Stl PL Bumper Hood Plate Mtg. Battery Fuel Tank Bushing Snap Nyl Blk Fuel Line Bolt, Hex, Fin. 3/8-16 UNC x 1 Gr. 5 Washer 13/32 x 13/16 x12 Gauge Nut Lock Hex w/Ins. 3/8-16 Unc Grille Lens Grille
30 31 33 34 35 37 38 39 51 52 53 54 55 57 58 140 145	166886X505 136619 105476X505 105475X505 72110606 17490508 139886 139887 73800400 19091416 144697 161464 144696 74780412 140547 158418 156524 5479J	Fender Pnt Bracket Fender Footrest Pnt., LH Footrest Pnt., RH Bolt Rdhd Sht. Sqnk 3/8-16 X 3/4 Screw Thdrol 5/16-18 x 1/2 Tyt Bracket Asm. Pvt. LH Mower Rear Bracket Asm. Pvt. RH Mower Rear Nut Lock Hex W/Ins 1/4-20 Washer 9/32 x 7/8 x 16 Ga. Bracket, Grille LH Screw Hex WSHD 8-18 x 7/8 Bracket Grille RH Bolt Fin Hex 1/4-20 x 3/4 Air Duct P/L Bracket Suspension Front Rod Pivot Chassis/Hood Plug Btn Blk .359 Dia Ch/Inf

TRACTOR - - MODEL NUMBER RE14542D

DRIVE



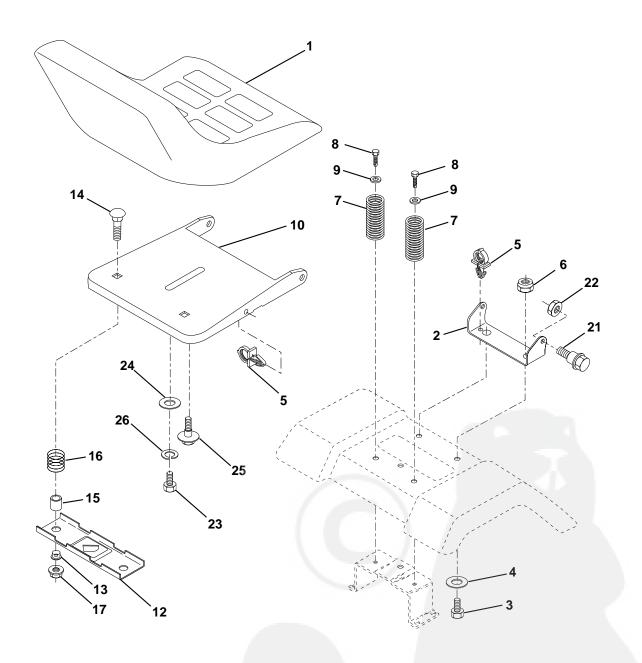
TRACTOR - - MODEL NUMBER RE14542D

DRIVE

KEY NO.	PART NO.	DESCRIPTION	KEY NO.	PART NO.	DESCRIPTION
1		Transaxle, Peerless Model 206-	59	140312	Retainer, Belt
		545C (Order Parts From Transaxle	61	17060612	Screw 3/8-16 x 3/4
_		Manufactuer)		8883R	Cover, Foot Pedal
2	146682	Spring, Brake Return		140186	Pulley, Engine
3	123666X	Pulley, Transaxle		164975	Bolt, Hex 7/16-20 x 4 Gr. 5
4 5	12000028 121520X	Ring, Retainer Strap, Torque	65 66	10040700 154778	Washer, Lock Hvy Hlcl Spr 7/16 Keeper, Belt Engine F-Proof
6	17060512	Screw 5/16-18 x 3/4	70	134683	Guide Belt Mower Drive RH
8	165619	Rod, Shifter	72	19132012	Washer 13/32 x 1-1/4 x 12 Ga.
10	76020416	Pin, Cotter 1/8 x 1		137057	Spacer, Split
11	105701X	Washer, Shift Plate	75	121749X	Washer 25/32 x 1-1/4 x 16 Ga.
13	74550412	Bolt 1/4-28 UNF Gr. 8 w/Patch		12000001	E-Ring
14	10040400	WasherLock		123583X	Key Square
	74780616	Bolt, Fin Hex 3/8-16 Unc x 1 Gr. 5		121748X	Washer 25/32 x 1-5/8 x 16 Ga.
	73800600	Locknut 3/8-16		2228M	Key Woodruff #9 3/16 x 3/4
21 22	106933X 130804	Knob		131486 165594	Shift Arm
22 24	73350600	Rod, Brake Nut, Hex Jam 3/8-16		123782X	Shaft, Assembly, Cross Spring, Torsion
25	106888X	Spring, Rod, Brake		19171216	Washer 17/32 x 3/4 x 16 Gauge
26	19131316	Washer 13/32 x 13/16 x 16 Gauge		166228	Link, Transaxle
27	76020412	Pin, Cotter 1/8 x 3/4		150360	Nut 1/4-28
28	145204	Rod, Brake, Park		139964X428	Console, 6 Speed
	71673	Cap, Plunger		124346X	Nut, Washer Head, Self-Thread 1/4
30	130807	Bracket, Transaxle, L.H.		4497H	Retainer Spring 1" Ziinc/Cad
31	127275X	Keeper, Belt, Transaxle, L.H.	112	19091210	Washer 9/32 x 3/4 x 10 Ga.
32 34	74760512	Bolt Hex Hd 5/16-18 UNC x 3/4		127285X 72110610	Strap Torque L.H. Lt
35	155071 120183X	Shaft, Foot Pedal Bearing Nylon		74490540	Bolt, RdHd Sq Neck 3/8-16 x 1.25 Bolt, Hex Flghd 5/16-18 Gr. 5
36	19211616	Washer 21/32 x 1 x 16 Gauge		165850	Bushing Bellcrank Grd Drive
37	1572H	Pin,Roll 3/16 x 1		19133210	Washer 13/32 x 2 x 10 Ga.
38	131494	Idler, Flat	156	166002	Washer Srrted 5/16ID x 1.125
39	74760644	Bolt, Hex 3/8-16 x 2-3/4	158	165589	Bracket Shift Mount
40	4470J	Spacer		165494	Hub Tapered Flange Shift Lt
41	165838	Keeper, Belt		19292016	Washer 29/32 x 1-1/4 x 16 Ga
42	19131312	Washer 13/32 x 13/16 x 12 Gauge		72140406	Bolt Rdhd Sqnk 1/4-20 x 3/4 Gr 5
47	127783	Pulley, Idler		73680400	Nut Crownlock 1/4-20 Unc
48 49	154407 123205X	Bellcrank Asm Clutch	163	74780416 19091010	Bolt Hex Fin 1/4-20unc x 1 Gr 5 Washer 5/8 x .281 x 10 Ga
50	74760624	Retainer, Belt Bolt, Hex 3/8-16 x 1-1/2		165623	Bracket Pivot Lever
51	73680600	Nut, Crownlock 3/8-16	166	166880	Screw 5/16-18 x 5/8
52	73680500	Nut, Crownlock 5/16-18	168	165492	Bolt Shoulder 5/16-18 x .561
53	105710X	Link, Clutch	169	165581	Plate Fastening Lt
55	105709X	Spring, Return, Clutch	171	17490608	Screw Thdrol 3/8-16 x 1/2 Ty-Tt
56	74760620	Bolt, Fin, Hex 3/8-16unc x 1-1/2	NOT	C. All	
57	130801	V-Belt, Drive	NOT	E: All compor 1 inch = 25	nent dimensions give in U.S. inches.
58	127274X	Keeper, Belt, Transaxle, R.H.		1 111011 = 25	.4 11111.

TRACTOR - - MODEL NUMBER RE14542D

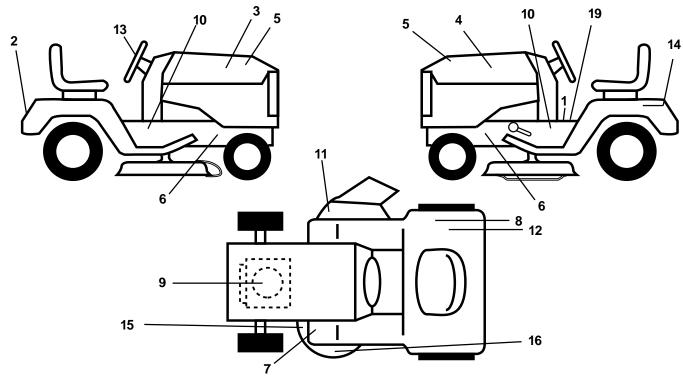
SEAT



KEY NO.	PART NO.	DESCRIPTION	KEY NO.	PART NO.	DESCRIPTION
1	127427	Seat	14	72050412	Nut, Crownlock 1/4-20 x 1-3/8
2	140551	Bracket, Pivot, Seat	15	134300	Spacer, Split
3	74760616	Bolt	16	121250X	Spring
4	19131610	Washer 13/32 x 1 x 10 Ga.	17	123976X	Nut, Lock, Flange 1/4 Gr. 5
5	145006	Clip, Push-in	21	153236	Bolt, Shoulder 5/16-18 UNC
6	73800600	Nut	22	73800500	Nut
7	124181X	Spring, Seat	23	74780814	Bolt Fin Hex 1/2 - 13 x 7/8 Gr. 5
8	17060616	Screw 3/8-16 x 1-1/2	24	19171912	Washer 17/32 x 1-3/16 x 12 Ga.
9	19131614	Washer 13/32 x 1 x 14 Ga.	25	127018X	Bolt Shoulder 5/16-18 x .62
10	155925	Pan, Seat	26	10040800	Washer Lock Hvy Hclc Spr 1/2
12	121246X	Bracket, Mounting, Switch, Sea	t		
13	121248X	Bushing, Nylon	NOT	L: All comp	onent dimensions given in U.S. inch

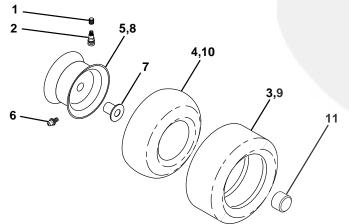
TRACTOR - - MODEL NUMBER RE14542D

DECALS



KEY NO.	PART NO.	DESCRIPTION	KEY NO.	PART NO.	DESCRIPTION
1	145498	Decal, Instruction, Operation	12	126187X	Decal 100 DBA
2	132628	Decal, Fender Logo	13	127075	Decal, Wheel Steering
3	153266	Decal, Hood Rh	14	145005	Decal, Btry Dngr/Psn P/L Sym
4	153267	Decal, Hood Lh	15	160396	Decal, V-Belt
5	146644	Decal, HP Hood	16	135013	Decal, Enviro, Deck, Yellow
6	159736	Decal, Chassis Hot Muffler	19	140837	Decal, Parking Brake
7	159737	Decal, Brake/Clutch Symbol LT		138311	Decal, Handle, Lift, Height Adjust
8	145437	Decal, Europe Stand ČE			(Lift Handle)
9	169552	Decal, HP Engine		162598	Decal, Drawbar Load Limit
10	131425	Decal Chassis 42" Hydro		169621	Manual (Euro)
11	145494	Decal, Mower Cutfinger Symbol		169622	Manual (Scań)
				169623	Manual, Repair Parts

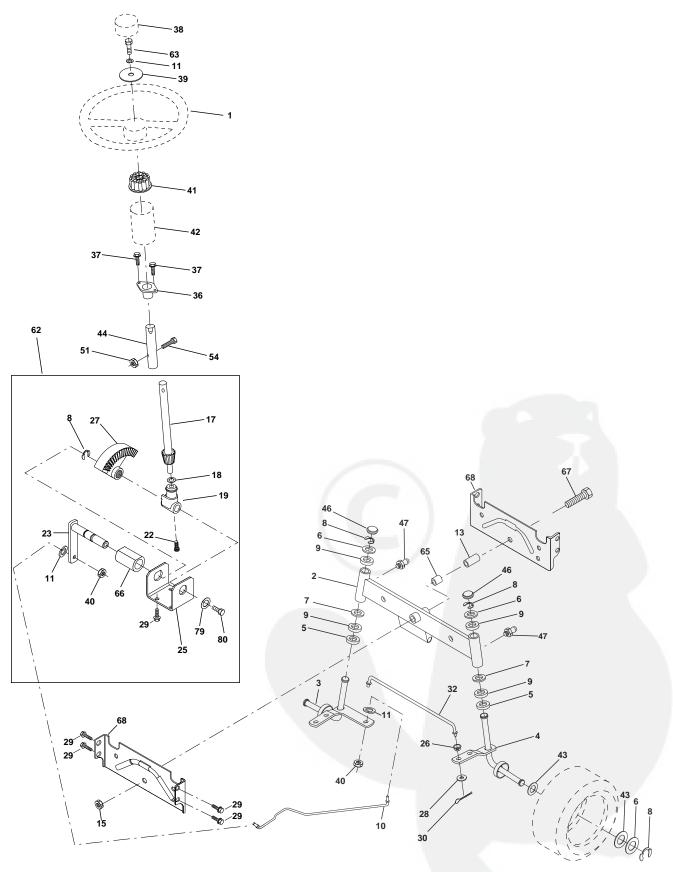
TIRES AND WHEELS



KEY NO.	PART NO.	DESCRIPTION
5 6	59192 65139 106222X 59904 106732X427 278H 9040H 106108X427 106268X	Cap, Valve Stem, Valve Tire Front Tube, Front (not furnished) Rim, Asm. Front Grease Fitting (rear tire only) Bearing, Flange (front tire only) Rim, Asm. Rear Tire, Rear TS. 18 x 9.5 - 9 C.
10 11	7152J 104757X 144334	Service Tube, Rear (not furnished) Cap, Axle Sealant, Tire (10 oz. Tube)

TRACTOR - - MODEL NUMBER RE14542D

STEERING WHEEL



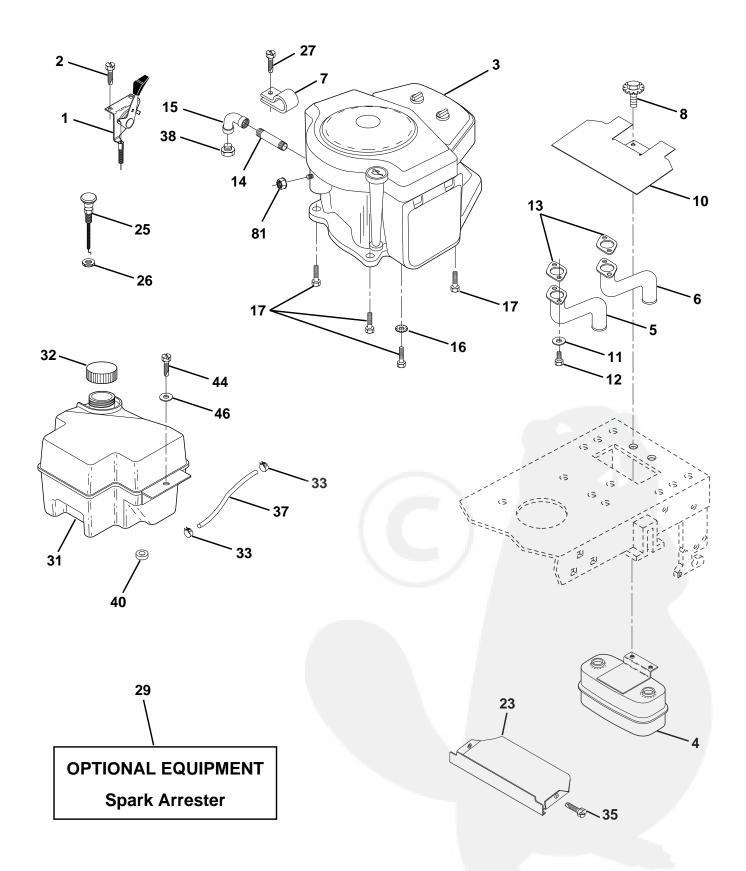
TRACTOR - - MODEL NUMBER RE14542D

STEERING WHEEL

KEY NO.	PART NO.	DESCRIPTION
1	133741	Wheel Steering
2	154427	Axle Asm Front
3 4	156483 157473	Spindle Asm LH
5	6266H	Spindle Asm RH Bearing, Race, Thrust Hardened
5 6	121748X	Washer 25/32 X 1-5/8 X 16 Ga
7	19272016	Washer 27/32 X 1-1/4 X 16 Ga
8	12000029	Ring Klip
9	3366R	Bearing
10	156438	Link Drag
11	10040600	Washer Lock Hvy Hlcl Spr 3/8
13 15	154779	Bearing Axle Stlt/Gt
17	73901000 156546	Locknut, Hex, Jam, w/Washer Insert 5/8-11 Unc Steering, Assembly Shaft
18	57079	Washer Thrust 515x 750x 033
19	160395	Support Shaft
22	165857	Screw Hex Wsh Hd Torx
23	165851	Shaft Asm Pittman
25	154406	Bracket Steering
26	126847X	Bushing Link Drag Blk Lr
27 28	136874	Gear Sector
20 29	19131416 17060612	Washer 13/32 x 7/8 x 16 Ga. Screw 3/8-16x3/4
30	76020412	Pin Cotter 1/8 x 3/4 CAD
32	130465	Rod Connecting
36	155099	Bushing Steering
37	152927	Screw TT #10-32 X 5 x 3/8 Flange
38	133742	Cap Wheel Steering
39	19133812	Washer 13/32 x 2-3/8 x 12 Ga
40	7810H	Nut Lock Center 3/8-24 Unf
41 42	100711L	Adapter Wheel Strg Boot Shaft Steering
43	145054X428 121749X	Washer 25/32 X 1 1/4 X 16 Ga
44	153720	Extension Steering
46	121232X	Cap Spindle
47	6855M	Fitting Grease
51	73800500	Nut Lock Hex W/Ins. 5/16-18 Unc P
54	74780520	Bolt Fin Hex 5/16-18 Unc 6 x 1-1/4
62 63	167902	Kit Steering Asm. Service
65	74780616 154780	Bolt Fin Hex 3/8-16unc x 1 Gr. 5 Spacer Axle
66	154404	Bearing Arm Pittman
67	74781044	Bolt Fin Hex 5/8-11 UNC x 2-3/4
68	154429	Brace Axle
79	19132012	Washer 13/32 x 1-1/4 x 12 Ga.
80	74950612	Bolt Hex Nylon 3/8-16 x 3/4

TRACTOR - - MODEL NUMBER RE14542D

ENGINE



TRACTOR - - MODEL NUMBER RE14542D

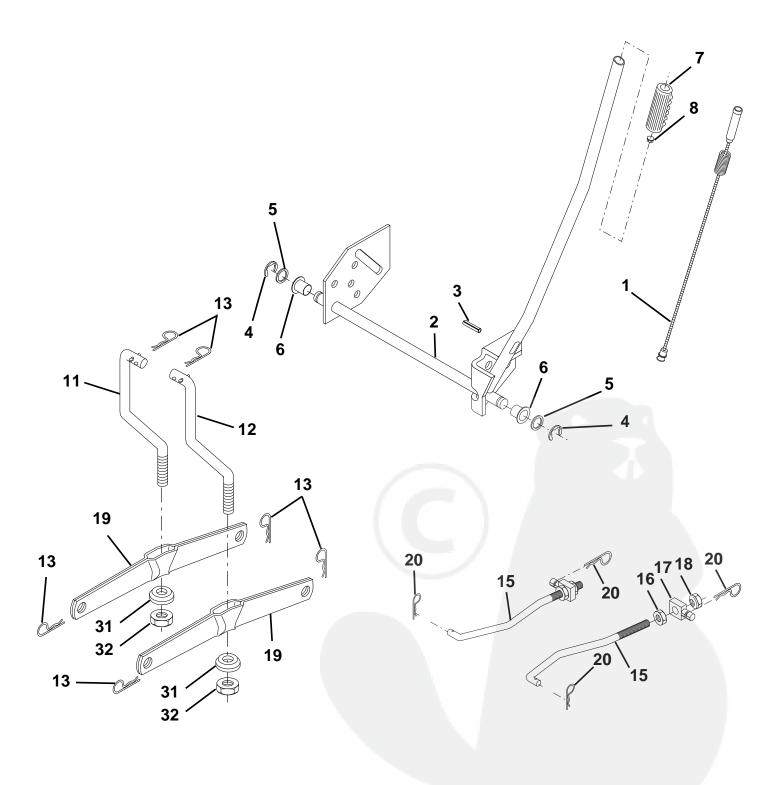
ENGINE

KEY NO.	PART NO.	DESCRIPTION
1 2	141295 17720410	Control, Throt 35.5 Lh Flag Screw, Hex Thd Cut 1/4-20 x 5/8
3		Engine, B&S, Model No. 42E707
4	149723	(Order parts from engine manufacturer) Muffler Exhaust
5	144069	Exhaust Asm. Left
6	144068	Exhaust Asm. Right
7	138129	Clamp Tube Double Engine
8	150176	Bolt 5/16-18unc x 3/4 W/Sems
10	145552	Heat Shield Lt
11 12	10040400	Washer Lock Hvy. Helical 1/4
13	74780412 165287	Bolt Fin Hex 1/4-20Unc x .75 Gasket, Muffler
14	13280336	Nipple, Pipe 4-1/2
	13200300	Elbow, Standard 90°, 3/8-18 NPT
	11050600	Washer Lock Ext Tooth 3/8
17	17490624	Screw Thdrol 3/8-16x1-1/2 Tytt
	159880	Shield, Brn/Dbr Guard
	145996	Control Choke
26		Nut Keps 3/8-24 Unf
27	152927	Screw TT #10-32 x 5 x 3/8 Flange
29 31	137180 161911	Arrestor, Spark
32	140527	Tank, Fuel Cap Fuel Guage
33	123487X	Clamp, Hose
35	17060512	Screw 5/16-18 x 3/4
37	137040	Line, Fuel
38		Plug, Oil Drain (Order From Engine Manufacturer)
40	124028X	Bushing Snap Nyl Blk Fuel Line
44	17490412	Screw Hex Wsh Thdrol 1/4-20 x 3/4
46	19091416	Washer 9/32 x 7/8 x 16 Ga.
81	128861	Nut Flange 1/4-20 Starter Nut

NOTE: All component dimensions given in U.S. inches. 1 inch = 25.4 mm.

TRACTOR - - MODEL NUMBER RE14542D

MOWER LIFT



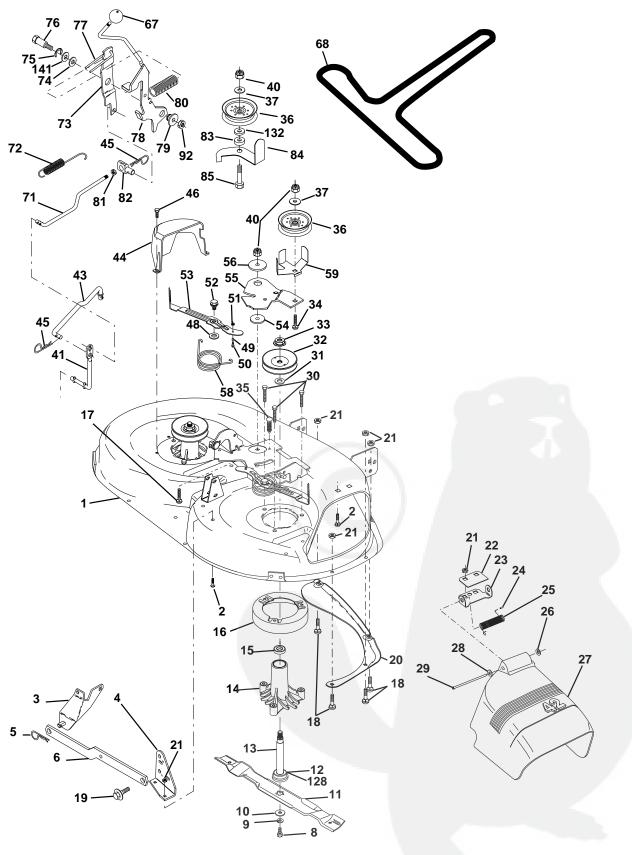
TRACTOR - - MODEL NUMBER RE14542D

MOWER LIFT

KEY NO.	PART NO.	DESCRIPTION
5 6 7 8 11 12 13 15 16 17 18 19 20	159460 159471 105767X 12000002 19211621 120183X 109413X 124526X 139865 139866 4939M 127218 73350800 130171 73680800 139868 163552 140302 73540600	Wire Asm. Inner/Sprg w/Plunger Shaft, Asm., Lift R/H Pin, Groove Ring, E #5133-62 Washer 21/32 x 1 x 21 Ga. Bearing, Nylon Grip Handle Bicycle Matte Blk Button, Plunger Link, Lift, Lh Link, Lift, Rh Spring, Retainer Link, Front Nut, Jam, Hex 1/2-13 Unc Trunnion Nut, Crownlock 1/2-13 Unc Arm, Suspension, Rear Spring, Retainer Bearing, Pvt Lft Nut Crownlock 3/8-24

TRACTOR - - MODEL NUMBER RE14542D

MOWER DECK



TRACTOR - - MODEL NUMBER RE14542D

MOWER DECK

KEY NO.	PART NO.	DESCRIPTION	KEY NO.	PART NO.	DESCRIPTION
1	164961	Housing Asm MWR	46	137729	Screw Hex Thd Cut 1/4-24 UNC
2	72140506	Bolt Rdhd Sqnk 5/16-18unc X3/4	48	133944	Washer Hardened Smaller
3	138017	Bracket Asm Fr Sway Bar 38/42	49	155066	Roller Asm Cam Follower 42"dec
4	165460	Bracket Deck 42"sway Bar	50	131340	Bolt Shldr 10-24 Zinc Gr 5 42"
5	4939M	Retainer Spring	51	69180	Nut Lock #10-24 Unc
6	130832	Arm Suspension Rear	52	139888	Bolt Shoulder 5/16-18 Unc Blkz
8	850857	Bolt 3/8-24x1 25 Gr8 Patched	53	131845	Arm Asm Pad Brake
9	10030600	Washer Lock Hvy 3/8 Unplated	54	133943	Washer Hardened
10	140296	Washer Hard Blade Mower Vented	55	155046	Arm Idler 42" mower
11	138498	Blade Mower 42" High Lift	56	165723	Spacer Retainer Mower
12	129895	Bearing Ball #6204 (Mandrel)	58	140086	Spring Torsion Brakes 42"
13	137645	Shaft Asm W/lower Bearing	59	141043	Guard TUV Idler
14	128774	Housing Mandrel Vented(machd)	67	162132	Knob Rd 7/16-14 Pastic Thds Blk
15	110485X	Bearing Ball Mandrel (68	144200	V-Belt Mower
16	140329	Stripper Mower Round	71	142427	Rod Clutch Primary 38/42
17	72110610	Bolt Rdhd Sqnk 3/8-16 X 1.25	72	131870	Spring Return **
18	72140505	Bolt Carr 5/16-18 X 5/8	73	127847	Arm Člutch Secondary
19	132827	Bolt Shoulder	74	121748X	Washer 25/32 X 1-5/8 X 16 Ga
20	159770	Baffle Vortex 42	75	12000029	Ring Klip #t5304-75
21	73680500	Nut Crown Lock 5/16-18	76	128903	Bolt Shoulder 3/8-16 Unc 1 44
22	134753	Stiffener Bracket 42"deck	77	127845	Keeper Spring 4 000
23	131267	Bracket Deflector Mower 42"	78	160570	Arm Clutch Primary
24	105304X	Cap Sleeve 80x 112 Blk Mower	79	127498	Bushing 747 Od X 794 Lg Brass
25	123713X	Spring Torsion Deflector 2 52	80	153701	Spring Clutch Mower
26	110452X	Nut Push Phos & Oil	81	73350600	Nut Hex Jam 3/8-16
27	130968	Shield Deflector Mower 42" Blk	82	142028	Trunnion Adj.
28	19111016	Washer 11/32 X 5/8 X 16 Ga	83	120958X	Washer Sintered
29	131491	Rod Hinge 42"6 75 Wlg	84	156084	Keeper Belt Idler
30	157722	Screw Thdrol Washer Hd	85	72140620	Bolt Rdhd Sq 3/8-16 UNC x2-1/4
31	129963	Washer Spacer Mower Vented	92	73800600	Nut Lock Hex w/Ins 3/8-16 UNC
32	153535	Pulley Mandrel 42/44/50"	128	153390	Washer Felt Page 1985
33	137266	Nut 9/16top Lock Flng	132	19132203	Washer 13/32 x 1-3/8 x 3 Ga.
34	72110614	Bolt Rdhd 3/8-16uncx1-3/4 Gr5	141	6266H	Wasehr Thrust .75 x 1.230
35	133835	Fastner Christmas Tree		130794	Mandrel Assembly (Includes Key
36	131494	Pulley Idler Flat 3 060			Numbers 8-10, 12-15, 31 and 33)
37	19131316	Washer 13/32 x 13/16 x 16 Ga.		164962	Deck, Std (Complete)
40	73680600	Nut Crownlock 3/8-16 Unc			
41	133551	Rod Pivot W/nibs			
43	140083	Rod Clutch Secondary W/nibs	NOT	E: All compo	onent dimensions given in U.S. inches
44	140088	Guard Mandrel LH Black		1 inch = 2	25.4 mm
45	4497H	Spring Retainer 1" Zinc/cad			

SERVICE NOTES



SERVICE NOTES





SERVICE POLICY WARRANTY



Issued January 1980 Revised January 1991

LIMITED WARRANTIES FOR NEW PEERLESS GEAR POWER TRAIN COMPONENTS

A. Products Warranted

Peerless Gear and Machine Division of Tecumseh Products Company ("Tecumseh"), subject to the limitations contained below, w

at its option, repair or replace, without charge for parts or labor only, any part of a new Power Train Component (which as used herein means and includes the transaxle, gear box, transmission, differential and right angle drives, and any part of the Power Train Component), EXCEPT any new Power Train Component incorporated in equipment used for commercial or rental purposes, which is found upon examination by any Tecumseh Authorized Service Outlet or by Tecumseh's factory in Grafton, Wisconsin, to be DEFECTIVE IN MATERIAL AND/OR WORKMANSHIP if received by Tecumseh or a Tecumseh Authorized Service Outlet for such examination within TWO YEARS from the date of sale to the original consumer purchaser of Peerless Series 820, 900, 910, 915, 920, 930 transaxles and Series 1100 angle drive and ONE YEAR for all other Peerless products. New Power Train Components incorporated in equipment used for commercial purposes are warranted in the same manner and to the same extent EXCEPT such Power Train Components are warranted for NINETY (90) DAYS ONLY, and must be received by Tecumseh or by a Tecumseh Authorized Service Outlet for such examination within 90 days from the date of sale to the original purchaser. New Power Train Components Incorporated in equipment used for rental purposes are warranted in the same manner and to the same extent EXCEPT such Power Train Components are warranted for THIRTY (30) DAYS ONLY, and must be received by Tecumseh or a Tecumseh Authorized Service Outlet within 30 days from the date of sale to the original purchaser.

B. Products And Items Not Warranted

1. Alterations or Modifications of Power Train Components.

2. Accidents, Normal Maintenance, Failure to follow the Original Equipment Manufacturer's Manual.

This warranty covers only parts of new Power Train Components which are found upon examination to be defective in material or workmanship as delivered to the original purchaser. This warranty does not cover defects caused by depreciation or damage caused by normal wear, accidents, improper maintenance, improper use or abuse of the product, failure to follow the instructions contained in an Instruction Manual for the operation of the Power Train Component and parts. The cost of normal maintenance and replacement of service items which are not defective shall be paid for by the original purchaser.

C. Securing Warranty Service

Warranty service can be arranged for by contacting either a Tecumseh Authorized Service Outlet (any Tecumseh Registered Service Dealer, Tecumseh Authorized Service Distributor, or Tecumseh Central Warehouse Distributor) or by contacting Tecumseh, c/o Service Manager, Engine and Transmission Group Service Division, 900 North Street, Grafton, Wisconsin 53024. Warranty service can only be performed by a Tecumseh Authorized Service Outlet or by Tecumseh at its factory in Grafton, Wisconsin. At the time of requesting warranty service, evidence must be presented of the date of sale to the original purchaser. The purchaser shall pay any charges for making service calls and/or for transporting the product to and from the place where the inspection and/or warranty work is performed. The purchaser shall be responsible for any damage or loss incurred in connection with the transportation of Power Train Components and/or part(s) of the Power Train Components submitted for inspection and/or warranty work.

D. Limitation of Damages and Implied Warranties

The foregoing EXPRESSED WARRANTY IS IN LIEU OF ALL OTHER EXPRESS WARRANTIES. Neither Tecumseh nor any of its affiliates makes any warranties, representations or promises, written or oral, as to the quality of the Power Train Component or any of its parts, other than as set forth herein.

ANY IMPLIED WARRANTY OF MERCHANTABILITY OR FITNESS FOR A PARTICULAR PURPOSE, TO THE EXTENT THAT EITHER MAY APPLY TO ANY PART(S) OF POWER TRAIN COMPONENTS, SHALL BE LIMITED IN DURATION TO THE PERIODS OF THE EXPRESSED WARRANTIES DEFINED IN PARAGRAPH A HEREOF. IN NO EVENT WILL TECUMSEH BE LIABLE FOR ANY INCIDENTAL, CONSEQUENTIAL OR SPECIAL DAMAGES AND/OR EXPENSES. Some states do not allow limitations on how long an implied warranty lasts or the exclusion or limitation of incidental or consequential damages, so the above limitation(s) or exclusion(s) may not apply to you. This warranty gives you specific legal rights and you may also have other legal rights which vary from state to state.

E. No Dealer Warranty

Tecumseh neither assumes nor authorizes any other person, natural or corporate, to assume for Tecumseh any other obligations or liabilities in connection with or with respect to any part(s) of a Power Train Component. The seller or dealer of part(s) of a Power Train Component has no authority, whatsoever, to make any representations or promises on behalf of Tecumseh or to modify the terms or limitations of Tecumseh's warranty in any way.

LIMITED WARRANTY

The Manufacturer warrants to the original consumer purchaser that this product as manufactured is free from defects in materials and workmanship. For a period of one (1) year from date of purchase by the original consumer purchaser, we will repair or replace, at our option, without charge for parts or labor incurred in replacing parts, any part which we find to be defective due to materials or workmanship. This Warranty is subject to the following limitations and exclusions.

- 1. This warranty does not apply to the engine. Please contact your nearest dealer where they will send the machine to the engine manufacturer.
- Transportation charges for the movement of any power equipment unit or attachment are the responsibility of the purchaser. Transportation charges for any parts submitted for replacement under this warranty must be paid by the purchaser unless such return is requested by your dealer.
- 3. Battery Warranty: On products equipped with a Battery, we will replace, without charge to you, any battery which we find to be defective in manufacture, during the first ninety (90) days of ownership. After ninety (90) days, we will exchange the Battery, charging you 1/12 of the price of a new Battery for each full month from the date of the original sale. Battery must be maintained in accordance with the instructions furnished.
- 4. The Warranty period for any products used for rental or commercial purposes is limited to 90 days from the date of original purchase.
- 5. This Warranty applies only to products which have been properly assembled, adjusted, operated, and maintained in accordance with the instructions furnished. This Warranty does not apply to any product which has been subjected to alteration, misuse, abuse, improper assembly or installation, delivery damage, or to normal wear of the product.
- 6. Exclusions: Excluded from this Warranty are belts, blades, blade adapters, normal wear, normal adjustments, standard hardware and normal maintenance.
- 7. In case of any problem within the boundaries of this warranty, contact the nearest department store, indicate the model number, serial number and the date of purchase of your machine. This warranty does not apply to accidental damages. All implicit warranties are limited to the same time frames. Or contact:

E.M. Services 54 Rue Lambrechts 92400 Courbevoie France Telephone: (1) 46678078 Fax: (1) 46678095

THIS WARRANTY DOES NOT APPLY TO INCIDENTAL OR CONSEQUENTIAL DAMAGES. ANY IMPLIED WARRANTIES ARE LIMITED TO THE SAME TIME PERIODS STATED HEREIN.

