#### LIMITED WARRANTY

The Manufacturer warrants to the original consumer purchaser that this product as manufactured is free from defects in materials and workmanship. For a period of one (1) year from date of purchase by the original consumer purchaser, we will repair or replace, at our option, without charge for parts or labor incurred in replacing parts, any part which we find to be defective due to materials or workmanship. This Warranty is subject to the following limitations and exclusions.

- This warranty does not apply to the engine, other than FHP manufactured transaxle/transmission components, battery (except as noted below) or components parts thereof. Please refer to the applicable manufacturer's warranty on these items.
- 2. Transportation charges for the movement of any power equipment unit or attachment are the responsibility of the purchaser. Transportation charges for any parts submitted for replacement under this warranty must be paid by the purchaser unless such return is requested by Frigidaire Home Products.
- 3. Battery Warranty: On products equipped with a Battery, we will replace, without charge to you, any battery which we find to be defective in manufacture, during the first ninety (90) days of ownership. After ninety (90) days, we will exchange the Battery, charging you 1/12 of the price of a new Battery for each full month from the date of the original sale. Battery must be maintained in accordance with the instructions furnished.
- 4. The Warranty period for any products used for rental or commercial purposes is limited to 90 days from the date of original purchase.
- 5. This Warranty applies only to products which have been properly assembled, adjusted, operated, and maintained in accordance with the instructions furnished. This Warranty does not apply to any product which has been subjected to alteration, misuse, abuse, improper assembly or installation, delivery damage, or to normal wear of the product.
- 6. Exclusions: Excluded from this Warranty are belts, blades, blade adapters, normal wear, normal adjustments, standard hardware and normal maintenance.
- 7. In the event you have a claim under this Warranty, you must return the product to an authorized service dealer.

Should you have any unanswered questions concerning this Warranty, please contact:

Frigidaire Home Products Service Department P.O. Box 1687 Orangeburg, SC 29116 USA In Canada contact:
Frigidaire Home Products
7075 Ordan Drive
Mississauga, Ontario
L5T 1K6

giving the model number, serial number and date of purchase of your product and the name and address of the authorized dealer from whom it was purchased.

THIS WARRANTY DOES NOT APPLY TO INCIDENTAL OR CONSEQUENTIAL DAMAGES AND ANY IMPLIED WARRANTIES ARE LIMITED TO THE SAME TIME PERIODS STATED HEREIN FOR OUR EXPRESSED WARRANTIES. Some areas do not allow the limitation of consequential damages or limitations of how long an implied Warranty may last, so the above limitations or exclusions may not apply to you. This Warranty gives you specific legal rights, and you may have other rights which vary from locale to locale.

This is a limited Warranty within the meaning of that term as defined in the Magnuson-Moss Act of 1975.





REPAIR PARTS MANUAL MODEL NO. WEX12B36B Lawn Tractor

# WEEDEATER®

# **HOW TO USE THIS MANUAL**

This manual is designed to provide the customer with a means to identify the parts on his/her tractor when ordering repair parts. The illustrations may or may not represent the actual assemblies; therefore, it is not recommended to use this manual as a guide to assemble or disassemble the tractor. Some hardware and parts are drawn larger in order to more readily identify them.

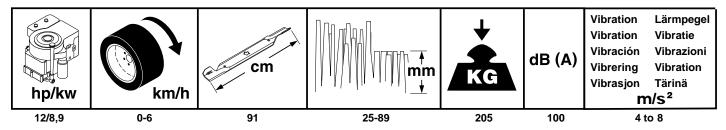
Each tractor has its own model number.

The model number for your tractor can be found on the fender under the seat.

When ordering parts, always give the following information:

- Product "Tractor"
- Model Number "WEX12B36B"
- Part Number
- Part Description

# **SPECIFICATIONS**



# TABLE OF CONTENTS

ELECTRICAL	4-5
HOOD	6
FENDER/CHASSIS	7
SEAT	8
DASH	
STEERING WHEEL	
SECTOR GEAR/AXLE SUPPORT	11
FRONT AXLE	12
BRAKE/REAR MOWER LIFT ASSEMBLY	13
ENGINE/THROTTLE	14
GROUND DRIVE	15
TRANSAXLE	16
MOWER LIFT LEVER	17
MOWER DECK	
TRANSAXLE	20-21
DECALS	



# SERVICE POLICY



WARRANTY

Issued January 1980 Revised January 1991

# LIMITED WARRANTIES FOR NEW PEERLESS GEAR POWER TRAIN COMPONENTS

#### A. Products Warranted

Peerless Gear and Machine Division of Tecumseh Products Company ("Tecumseh"), subject to the limitations contained below, will, at its option, repair or replace, without charge for parts or labor only, any part of a new Power Train Component (which as used herein means and includes the transaxle, gear box, transmission, differential and right angle drives, and any part of the Power Train Component), EXCEPT any new Power Train Component incorporated in equipment used for commercial or rental purposes, which is found upon examination by any Tecumseh Authorized Service Outlet or by Tecumseh's factory in Grafton, Wisconsin, to be DEFECTIVE IN MATERIAL AND/OR WORKMANSHIP if received by Tecumseh or a Tecumseh Authorized Service Outlet for such examination within TWO YEARS from the date of sale to the original consumer purchaser of Peerless Series 820, 900, 910, 915, 920, 930 transaxles and Series 1100 angle drive and ONE YEAR for all other Peerless products. New Power Train Components incorporated in equipment used for commercial purposes are warranted in the same manner and to the same extent EXCEPT such Power Train Components are warranted of Sale to the original purchaser. New Power Train Components Incorporated in equipment used for rental purposes are warranted in the same manner and to the same extent EXCEPT such Power Train Components are warranted for THIRTY (30) DAYS ONLY, and must be received by Tecumseh Authorized Service Outlet within 30 days from the date of sale to the original purchaser.

#### B. Products And Items Not Warranted

- 1. Alterations or Modifications of Power Train Components.
- 2. Accidents, Normal Maintenance, Failure to follow the Original Equipment Manufacturer's Manual.

This warranty covers only parts of new Power Train Components which are found upon examination to be defective in material or workmanship as delivered to the original purchaser. This warranty does not cover defects caused by depreciation or damage caused by normal wear, accidents, improper maintenance, improper use or abuse of the product, failure to follow the instructions contained in an Instruction Manual for the operation of the Power Train Component and parts. The cost of normal maintenance and replacement of service items which are not defective shall be paid for by the original purchaser.

#### C. Securing Warranty Service

Warranty service can be arranged for by contacting either a Tecumseh Authorized Service Outlet (any Tecumseh Registered Service Dealer, Tecumseh Authorized Service Distributor, or Tecumseh Central Warehouse Distributor) or by contacting Tecumseh, c/o Service Manager, Engine and Transmission Group Service Division, 900 North Street, Grafton, Wisconsin 53024. Warranty service can only be performed by a Tecumseh Authorized Service Outlet or by Tecumseh at its factory in Grafton, Wisconsin. At the time of requesting warranty service, evidence must be presented of the date of sale to the original purchaser. The purchaser shall pay any charges for making service calls and/or for transporting the product to and from the place where the inspection and/or warranty work is performed. The purchaser shall be responsible for any damage or loss incurred in connection with the transportation of Power Train Components and/or part(s) of the Power Train Components submitted for inspection and/or warranty work.

#### D. Limitation of Damages and Implied Warranties

The foregoing EXPRESSED WARRANTY IS IN LIEU OF ALL OTHER EXPRESS WARRANTIES. Neither Tecumseh nor any of its affiliates makes any warranties, representations or promises, written or oral, as to the quality of the Power Train Component or any of its parts, other than as set forth herein.

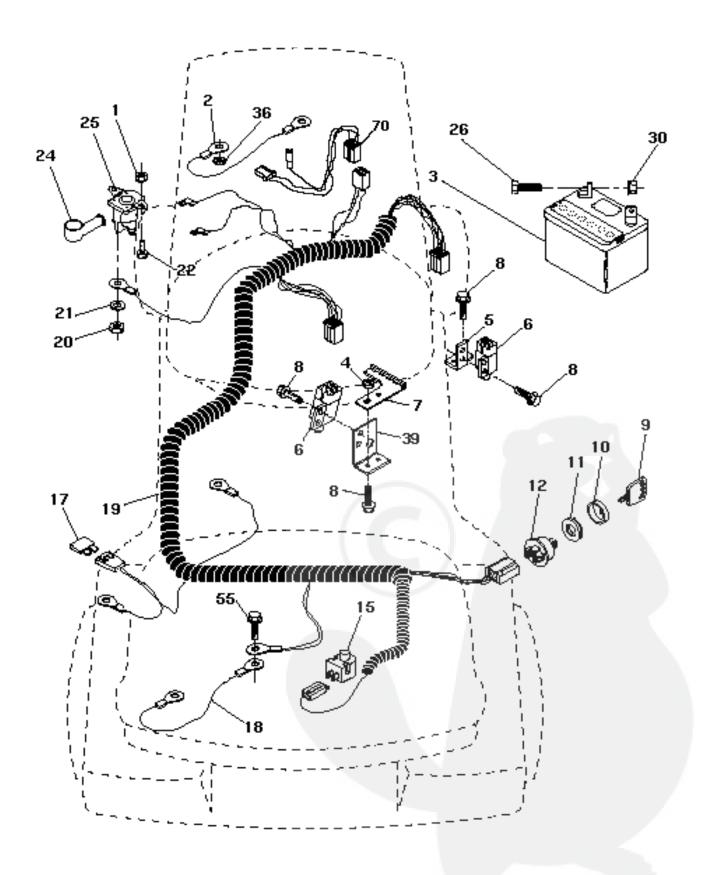
ANY IMPLIED WARRANTY OF MERCHANTABILITY OR FITNESS FOR A PARTICULAR PURPOSE, TO THE EXTENT THAT EITHER MAY APPLY TO ANY PART(S) OF POWER TRAIN COMPONENTS, SHALL BE LIMITED IN DURATION TO THE PERIODS OF THE EXPRESSED WARRANTIES DEFINED IN PARAGRAPH A HEREOF. IN NO EVENT WILL TECUMSEH BE LIABLE FOR ANY INCIDENTAL, CONSEQUENTIAL OR SPECIAL DAMAGES AND/OR EXPENSES. Some states do not allow limitations on how long an implied warranty lasts or the exclusion or limitation of incidental or consequential damages, so the above limitation(s) or exclusion(s) may not apply to you. This warranty gives you specific legal rights and you may also have other legal rights which vary from state to state.

#### E. No Dealer Warranty

Tecumseh neither assumes nor authorizes any other person, natural or corporate, to assume for Tecumseh any other obligations or liabilities in connection with or with respect to any part(s) of a Power Train Component. The seller or dealer of part(s) of a Power Train Component has no authority, whatsoever, to make any representations or promises on behalf of Tecumseh or to modify the terms or limitations of Tecumseh's warranty in any way.

#### **TRACTOR - - MODEL NUMBER WEX12B36B**

#### **ELECTRICAL**



#### **TRACTOR - - MODEL NUMBER WEX12B36B**

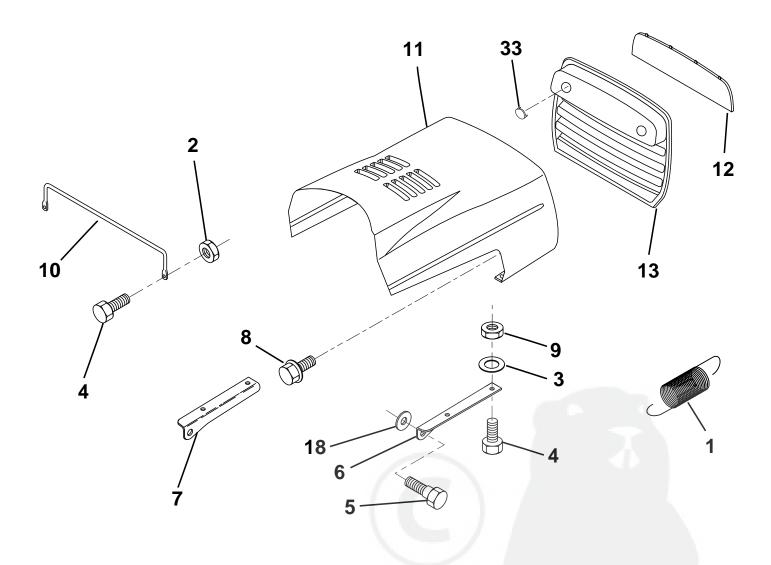
#### **ELECTRICAL**

KE'		DESCRIPTION
12 15 17 18 19 20 21 22 24	73640400 108423X 144924 69180 108236X 109553X 146374 17021008 140401 141226 140400 <b>163088</b> 121305X 108824X 128353 <b>166143</b> 73350400 10090400 71110408 131563 145673	Nut, Hex, Keps 1/4-20 Assembly, Cable Battery Nut, lock #10-24 UNC Bracket, Switch Switch, Interlock, 4 Terminal Keeper, Actuator Screw, Hex Head, Self-Tapping #10-24 x 1/2 Key, Molded Cover, Ignition Key Nut, Ignition Switch, Ignition Switch, Plunger Fuse Assembly, Cable Harness, Ignition Nut, Hex, Jam 1/4-20 Washer, Lock 1/4 Bolt, Hex, Fin. 1/4-20 UNC x 1/2 Grade 5 Cover, Terminal Solenoid
26 30 36 39	74760412 <b>73510400</b> 11150400 141735 17490508 <b>166658</b>	Bolt, Hex Head 1/4-20 UNC x 3/4 Nut, Keps, Hex 1/4-20 UNC Washer, Lock, Internal Tooth 1/4 Bracket Switch Clutch Screw Thdrol 5/16 - 18 x 1/2 Harness Engine

**NOTE:** All component dimensions given in U.S. inches 1 inch = 25.4 mm

#### **TRACTOR - - MODEL NUMBER WEX12B36B**

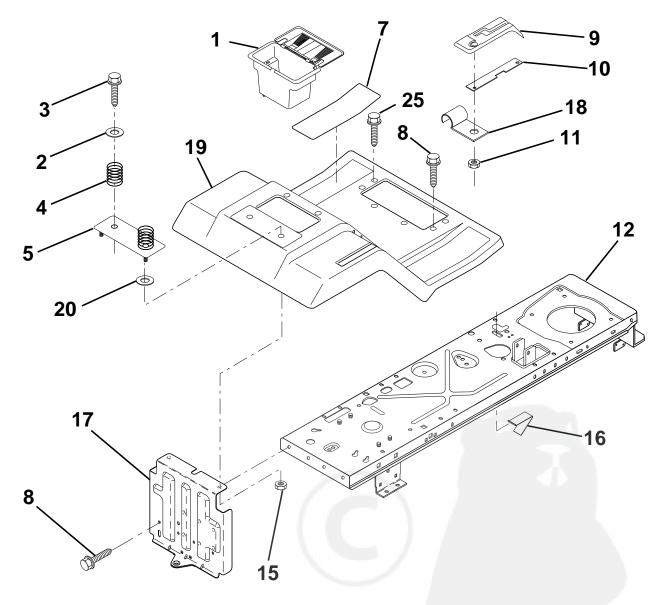
#### HOOD



KEY NO.	PART NO.	DESCRIPTION	KEY NO.	PART NO.	DESCRIPTION
1	124657X	Spring, Extension	10	123693X	Brace, Hood
2	73510400	Nut, Hex, Keps 1/4-20 UNC	11	132918X55	50 Hood
3	19091416	Washer 9/32 x 7/8 x 16 Ga.	12	122035X	Lens
4	74780412	Bolt, Hex, Fin 1/4-20 x 3/4 Grade 5	13	127029X	Grill
5	139888	Bolt, Shoulder	18	19111116	Washer 11/32 x 11/16 x 16 Ga.
6	122549X	Bracket, Hood, R.H.	33	131319	Plug Socket Light
7	122548X	Bracket, Hood, L.H.			o o
8 9	17521312 73800400	Screw, Sltd. Hex Hd. W/Pl. Washer	NOT		onent dimensions given in U.S. inches
5 6 7	74780412 139888 122549X 122548X	Bolt, Hex, Fin 1/4-20 x 3/4 Grade 5 Bolt, Shoulder Bracket, Hood, R.H. Bracket, Hood, L.H.	13 18 33	127029X 19111116 131319 E: All comp	Grill Washer 11/32 x 11/16 x 16 Ga Plug Socket Light

#### **TRACTOR - - MODEL NUMBER WEX12B36B**

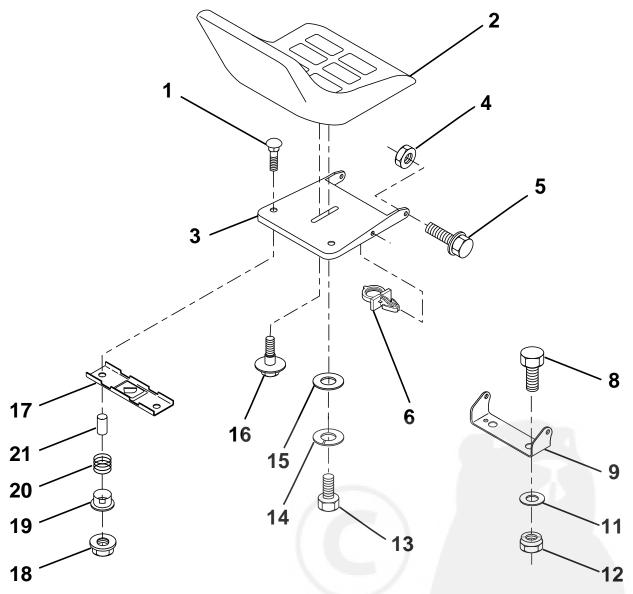
#### **FENDER / CHASSIS**



KEY NO.	PART NO.	DESCRIPTION	KEY NO.	PART NO.	DESCRIPTION
1 2 3	156417 19132012 17490612	Case, Battery Washer 13/32 x 1-1/4 x 12 Gauge Screw, Hex Washer Head, Thd. Roll. 3/8-16 x 3/4	12 15 16 17	145190 73640400 141736 140782	Chassis, Assembly, Weldment Nut, Hex, Keps 1/4-20 Switch, Actuator Drawbar
4 5 7 8	124181X 127115X550 124144X 17490512	Spring, Compression, Seat Plate, Battery Pad, Footrest Screw, Hex Washer Head, Thd.	18 19 20 25	126470X 140955X550 19091413 17190516	Clip, Insulated Fender/Footrest Washer 9/32 x 7/8 x 13 Gauge ScrHx Wsh Thd Rol 5/16 - 18 x 1T
9 10 11	126997X428 139783 124346X	Roll. 5/16-18 x 3/4 Console, Shift Control Bar, Shift Lock Nut, Self-Threading 3/16	NOT	E: All compone 1 inch = 25.	ent dimensions given in U.S. inches 4 mm.

#### **TRACTOR - - MODEL NUMBER WEX12B36B**

#### **SEAT**

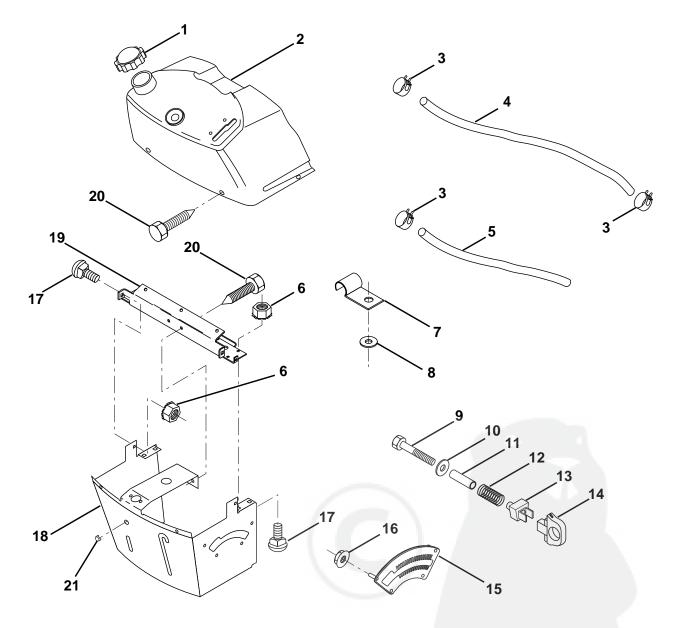


KEY	PART		KEY	PART	
NO.	NO.	DESCRIPTION	NO.	NO.	DESCRIPTION
1	72050412	Bolt, Carriage 1/4-20 x 1-1/2	13	74780814	Bolt, Fin Hex 1/2 - 13 x 7/8 Gr. 5
2	127427	Seat	14	10040800	Washer Lock Hvy HLCL Spr. 1/2
3	155925	Pan, Seat	15	19171912	Washer 17/32 x 13/16 x 12 Gauge
4	73800500	Nut, Lock Hex W/Ins. 5/16-18	16	127018X	Bolt, Shoulder
5	153236	Bolt, Shld. 5/16-18	17	121246X	Bracket, Switch, Mounting
6	145006	Clip, Push-In	18	123976X	Locknut, Hex, Large, Flange
8	74760616	Bolt, Hex, Fin 3/8-16 UNC x 3/4	19	121248X	Bushing, Snap
9	140551	Bracket, Pivot, Seat	20	121250X	Spring, Compression
11	19133210	Washer 13/32 x 2 x 10 Gauge	21	134300	Spacer, Split, Large .28 ld. x .96
12	73800600	Nut, Lock Hex W/Wsh 3/8-16	NOT		

**NOTE:** All component dimensions given in U.S. inches 1 inch = 25.4 mm.

#### **TRACTOR - - MODEL NUMBER WEX12B36B**

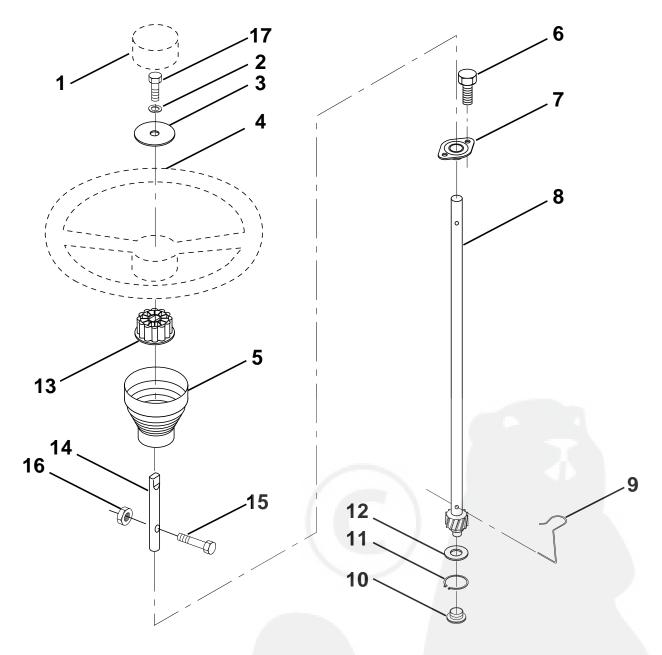
#### **DASH**



KEY NO.	PART NO.	DESCRIPTION	KEY NO.	PART NO.	DESCRIPTION
1 2 3 4 5 6 7 8 9 10 11	141523 138393 123487X 8544R 8548R 73640400 2751R 19091216 74760428 19091413 121249X	Cap, Fuel Assembly, Dash & Fuel Tank Clamp, Hose Line, Fuel Line, Fuel Nut, Hex, Keps 1/4-20 Clip, Fuel Line Washer 9/32 x 3/4 x 16 Gauge Bolt, Hex, Fin. 1/4-20 x 1-3/4 Washer 11/32 x 11/16 x 16 Gauge Spacer, Split	12 13 14 15 16 17 18 19 20 21	3720R 126450X 126115X 122023X 124346X 72110404 130745 134744 17060408 134014 E: All compon- 1 inch = 25	Spring Clip, Height Adjustment Knob, Height Stop Adjustment, Quadrant Height Nut, Self-Threading 3/16-18 Bolt, Carriage 1/4-20 x 1/2 Grade 5 Support Assembly, Dash Brace, Cross Screw, Tap 1/4-20 x 1/2 Plug, Dome ent dimensions given in U.S. inches 4 mm.

#### **TRACTOR - - MODEL NUMBER WEX12B36B**

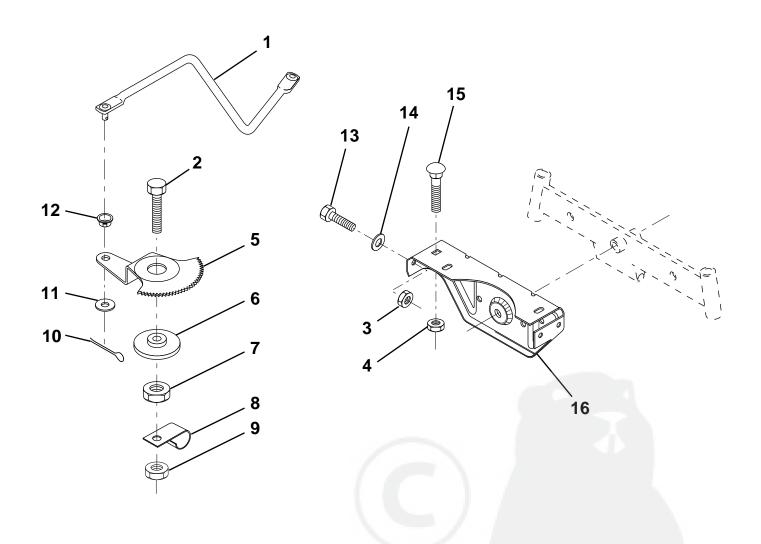
#### **STEERING WHEEL**



KEY NO.	PART NO.	DESCRIPTION	KEY NO.	PART NO.	DESCRIPTION
1 2 3 4 5 6 7	133742 10040600 19133808 133741 121897X 152927 155104	Insert, Steering Wheel Washer, Lock Hvy. Hlcl Spr 3/8 Washer 13/32 x 2-3/8 x 8 Ga. Wheel, Steering Sleeve, Steering Screw, TT #10-32 5 3/8 Flange Bushing, Steering	11 12 13 14 15 16 17	12000045 19211616 100711L 153720 74780520 73800500 74780616	Ring, Retaining Washer 21/32 x 1 x 16 Ga. Adaptor, Steering Wheel Extension Shaft Steering Bolt Fin Hex 5/16-18 UNC x 1-1/4 Nut Lock Hx W/Insert 5/16-18 UNC Bolt, Fin Hex 3/8-16 Unc x 1 Gr. 5
8 9 10	147391 124210X 123438X	Shaft, Steering Clip, Steering Bushing, Lower, Steering	NOT	TE: All compon 1 inch = 25	ent dimensions given in U.S. inches4 mm.

#### **TRACTOR - - MODEL NUMBER WEX12B36B**

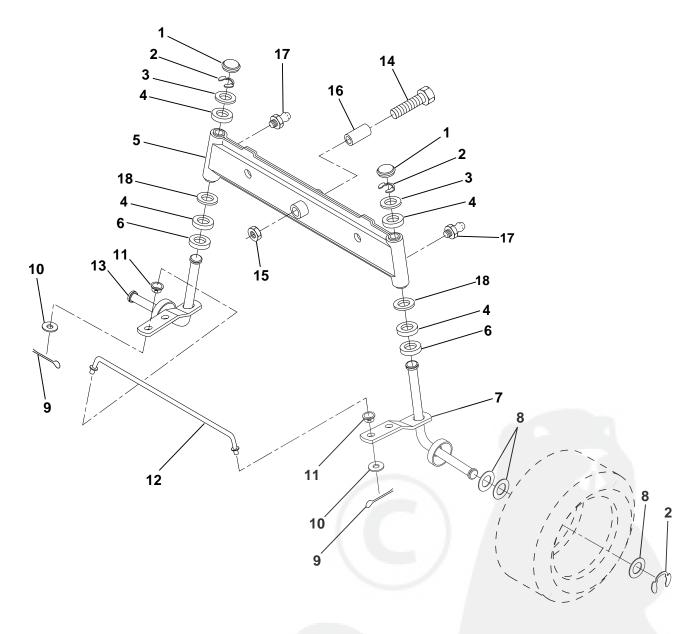
#### **SECTOR GEAR / AXLE SUPPORT**



KEY NO.	PART NO.	DESCRIPTION	KEY NO.	PART NO.	DESCRIPTION
1	132566	Link, Drag	10	76020412	Pin, Cotter 1/8 x 3/4
2	74780828	Bolt, Hex, Fin 1/2-13 x 1-3/4	11	19131316	Washer 13/32 x 13/16 x 16 Ga.
3	73680500	Nut, Crownlock 5/16-18	12	126847X	Bushing
4	73680600	Nut, Crownlock 3/8-16 UNC	13	74760512	Bolt, Hex 5/16-18 x 3/4
5	121926X	Gear, Sector	14	19111416	Washer 11/32 x 7/8 x 16 Ga.
6	121927X	Bushing	15	72110606	Bolt, Carriage 3/8-16 UNC x 3/4
7	73030800	Nut, Heavy, Hex, Top Lock 1/2-13 UNC	16	137096	Support, Front Axle
8 9	126472X 73680800	Clip, Wire Nut, Crownlock 1/2-13	NOT	E: All compone 1 inch = 25.4	ent dimensions given in U.S. inches 4 mm.

#### **TRACTOR - - MODEL NUMBER WEX12B36B**

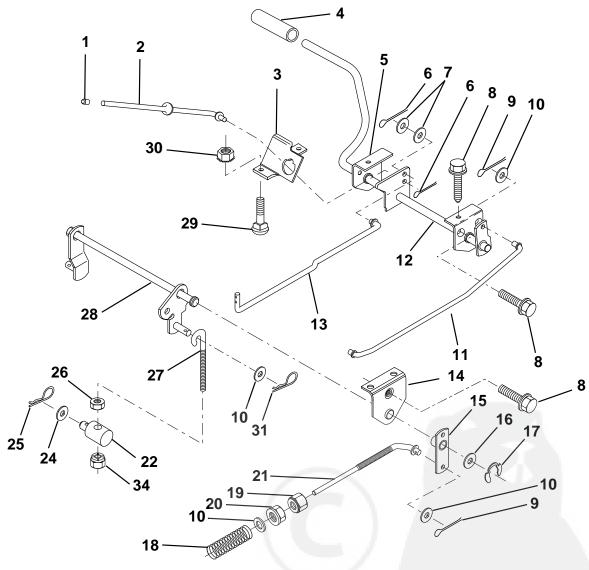
#### **FRONT AXLE**



KEY NO.	PART NO.	DESCRIPTION	KEY NO.	PART NO.	DESCRIPTION
1	121232X	Cap, Spindle	11	126847X	Bushing
2	12000029	Ring, Klip	12	130465	Rod, Tie
3	121748X	Washer 25/32 x 1-5/8 x 16 Gauge	13	161827	Spindle Assembly, L.H.
4	3366R	Bearing	14	74011056	Bolt, Hex 5/8-11 x 3-1/2
5	142033	Axle, Front	15	73901000	Nut, Lock Flange 5/8-11
6	6266H	Bearing, Thrust	16	110438X	Spacer
7	161826	Spindle Assembly, R.H.	17	6855M	Fitting, Grease
8	121749X	Washer 25/32 x 1-1/4 x 16 Gauge	18	19272016	Washer 27/32 x 1-1/4 x 16 Ga.
9	76020412	Pin, Cotter 1/8 x 3/4	NOT		
10	19131316	Washer 13/32 x 13/16 x 16 Gauge	NOI	1 inch = 25	nent dimensions given in U.S. inches .4 mm.

#### **TRACTOR - - MODEL NUMBER WEX12B36B**

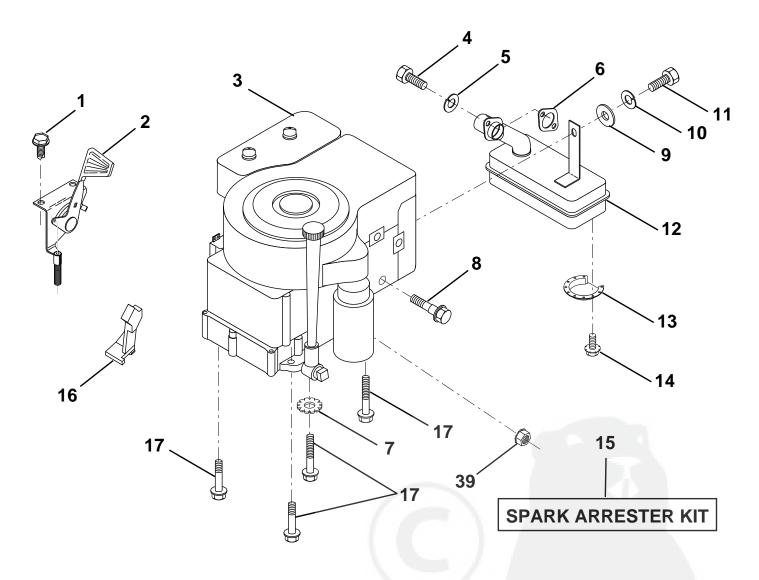
#### **BRAKE / REAR MOWER LIFT ASSEMBLY**



KEY	PART		KEY	PART	
NO.	NO.	DESCRIPTION	NO.	NO.	DESCRIPTION
1	71673	Cap, Parking Brake	18	151332	Spring, Brake Rod
2	123436X	Rod, Parking Brake	19	73350600	Nut, Hex Jam 3/8-16 UNC
3	123437X	Bracket, Parking Brake	20	73800600	Nut Lock Hex W/Insert 3/8-16 UNC
4	8156H	Cover, Pedal	21	131460	Rod, Rear Brake
5	122504X	Bracket, Pedal, Clutch LH	22	144585	Trunnion, Lift
6	76020312	Pin, Cotter 3/32 x 3/4	24	19132012	Washer 13/32 x 1-1/4 x 12 Gauge
7	19131016	Washer 13/32 x 5/8 x 16 Gauge	25	4921H	Spring, Retainer
8	17490508	Screw, Hex, Thd. Roll. 5/16-18 x 1/2	26	73930600	Nut, Čenterlock 3/8-16 UNC
9	76020412	Pin, Cotter 1/8 x 3/4	27	127369	Link, Threaded
10	19131316	Washer 13/32 x 13/16 x 16 Gauge	28	140776	Assembly, Rear Mower Lift
11	123543X	Rod, Front Brake	29	72110506	Bolt, Carriage 5/16-18 UNC x 3/4
12	139933	Assembly, Clutch/Brake Pedal	30	73510500	Nut, Keps 5/16-18 UNC
13	123394X	Rod, Clutch	31	3146R	Retainer, Spring
14	121978X	Bracket, Lift, Shaft	34	73680600	Nut, Crownlock 3/8-16
15	133332	Assembly, Brake, Pivot, Arm			
16	19251816	Washer 25/32 x 1-1/8 x 16 Gauge	NOT	E: All compor	nent dimensions given in U.S. inches
17	12000034	Ring, Klip		1 inch = 25	

#### **TRACTOR - - MODEL NUMBER WEX12B36B**

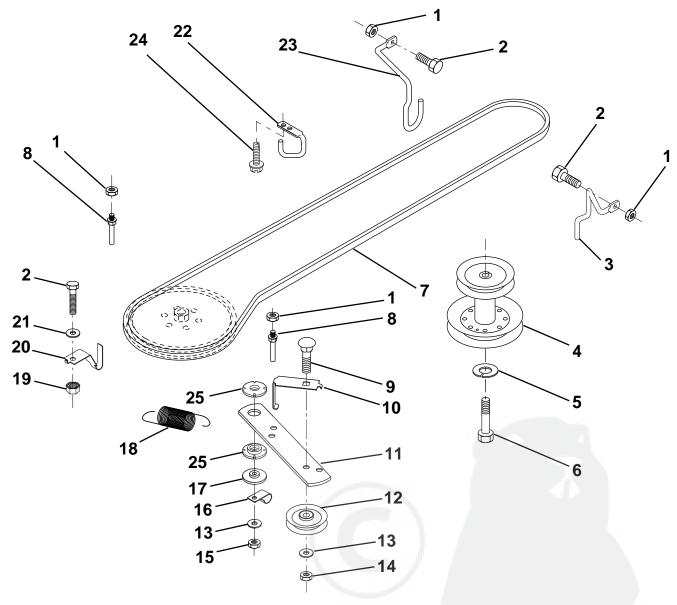
#### **ENGINE / THROTTLE**



KEY NO.	PART NO.	DESCRIPTION	KEY NO.	PART NO.	DESCRIPTION
1	17060408	Screw, Hex, Thread Cutting 1/4-20 x 1/2	11 12	137437	Bolt, Order from Engine Mfg.
2	133025	Control, Throttle	13	101326L	Deflector, Muffler
3		Engine, B&S, Model #289707	14	17030808	Screw, Spiderlock
4	71070512	Screw, Hex Hd	15	137180	Kit, Spark Arrester (Optional)
5	10040500	Washer, Lock, Heavy Helical Spring	16	127951	Stop, Choke
		5/16	17	17490624	Screw, Hex Washer Head, Thd.
6	165291	Gasket, Exhaust			Roll. 3/8-16 x 1-1/2
7	11050600	Washer Lock Ext Tooth 3/8	39	128861	Nut Flange 1/4-20
8	121094X	Bolt, Shoulder 5/16 UNC			ů .
9 10	19101216 10040400	Washer 5/16 x 3/4 x 16 Gauge Washer, Lock, Hvy Hlcl Spring 1/4	NOT	E: All compon 1 inch = 25	ent dimensions given in U.S. inches .4 mm

#### **TRACTOR - - MODEL NUMBER WEX12B36B**

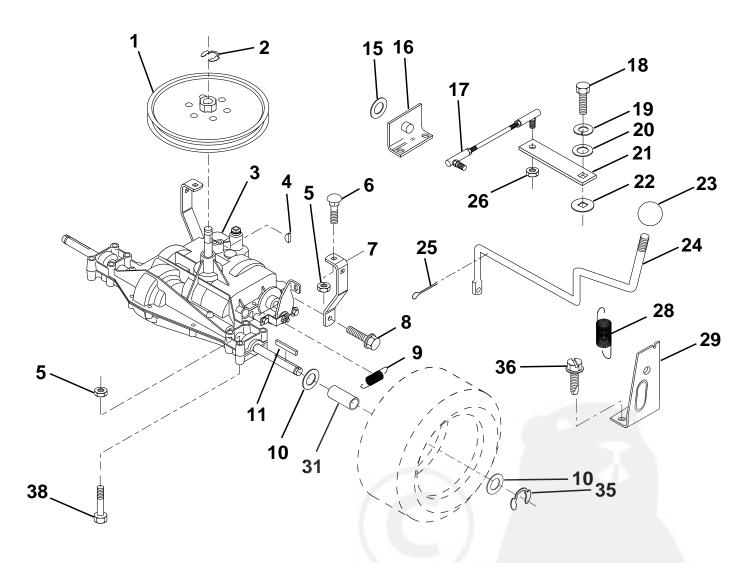
#### **GROUND DRIVE**



KEY NO.	PART NO.	DESCRIPTION	KEY NO.	PART NO.	DESCRIPTION
	110.	DEGGIAII TIGIA	110.	140.	DESSIAN FISH
1	73680500	Nut, Lock Hex W/Ins 5/16-18	14	73930600	Nut, Centerlock 3/8-16 UNC
2	74760512	Bolt, Hex 5/16-18 UNC x 3/4	15	73680600	Nut, Crownlock 3/8-16
3	141342	Keeper, Mower Drive Belt, Engine,	16	126471X	Clip, Insulated
		R.H.	17	150932	Spacer, Retainer
4	138029	Pulley, Engine	18	131459	Spring, Extension
5	10040700	Washer, Lock, Heavy Helical Spring	19	73510500	Nut, Keps 5/16-18 UNC
		7/16	20	139919	Keeper, T/A Ground Drive Belt
6	71170744	Bolt, Hex, 7/16-20 x 2-3/4 Grade 5	21	19111016	Washer 11/32 x 5/8 x 16 Gauge
7	126520X	Traction, V-Belt Drive	22	123404X	Keeper, Ground Drive Belt, Frame
8	123405X	Keeper, T/A Ground Drive Belt	23	140916	Keeper, Mower Drive Belt, L.H.
9	72140612	Bolt, Carriage 3/8-16 UNC x 1-1/2	24	17720408	Screw, Thdcut 1/4-20 x 1/2
10	123396X	Keeper, Ground Drive Belt, Idler	25	150935	Bushing
11	150926	Arm, Ground Drive Clutch		<u></u>	
12	123674X	Idler, Flat	NOT		ent dimensions given in U.S. inches
13	19131316	Washer 13/32 x 13/16 x 16 Gauge		1 inch = 25.	4 mm

#### **TRACTOR - - MODEL NUMBER WEX12B36B**

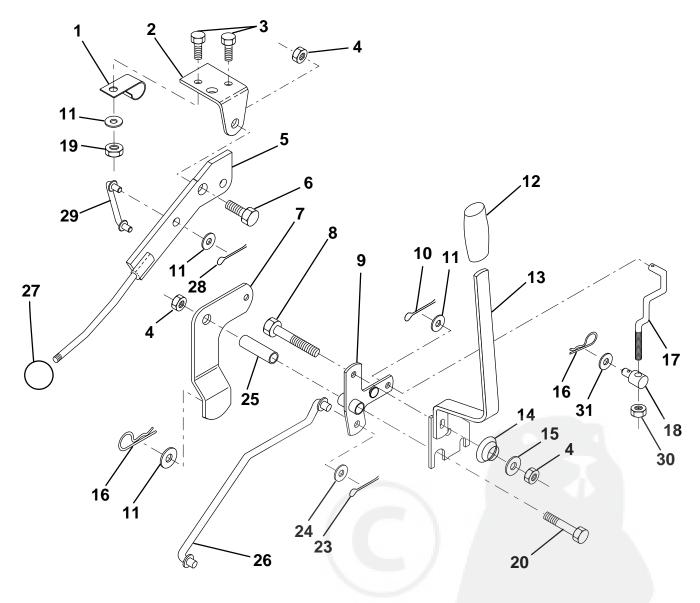
#### **TRANSAXLE**



KEY NO.	PART NO.	DESCRIPTION	KEY NO.	PART NO.	DESCRIPTION
1	123385X	Pulley_	20	19091210	Washer 9/32 x 3/4 x 10 Ga.
2	12000028	Ring, Retainer	21	126292X	Arm, Shift
3		Transaxle, Peerless Model # 205-507B	22 23	105701X 106933X	Washer, Shift Plate Knob
4	2228M	Key, Woodruff #9	24	128215	Rod, Shift
5	73680500	Nut, Crownlock 5/16-18	25	76020416	Pin, Cotter 1/8 x 1
6	72140506	Bolt, Carriage 5/16-18 UNC x 3/4	26	73810500	Locknut 5/16-24 UNF
7	123378X	Strap, Torque	28	128085	Spring, Extension
8	17490512	Screw 5/16-18 x 3/4	29	128084	Suppor,t Handle Shift RH
9	146682	Spring, Brake	31	137057	Spacer, Axle
10	121749X	Washer 25/32 x 1-1/4 x 16 Ga.	35	12000001	E-Ring
11	123583X	Key, Square	36	17720408	Screw, Thdcut 1/4-20 x 1/2
15	19171616	Washer 17/32 x 1 x 16 Ga.	38	74490540	Bolt, Hex, Flgnd 5/16-18
16	124600	Support, Handle Shift LH			
17	126293X	Link, Shift	NOT	TE: All compor	nent dimensions given in U.S. inches
18	74550412	Bolt, Fin Hex 1/4-28 UNF x 3/4 Gr. 8		1 inch = 25	5.4 mm
19	10040400	Washer, Lock 1/4			

#### **TRACTOR - - MODEL NUMBER WEX12B36B**

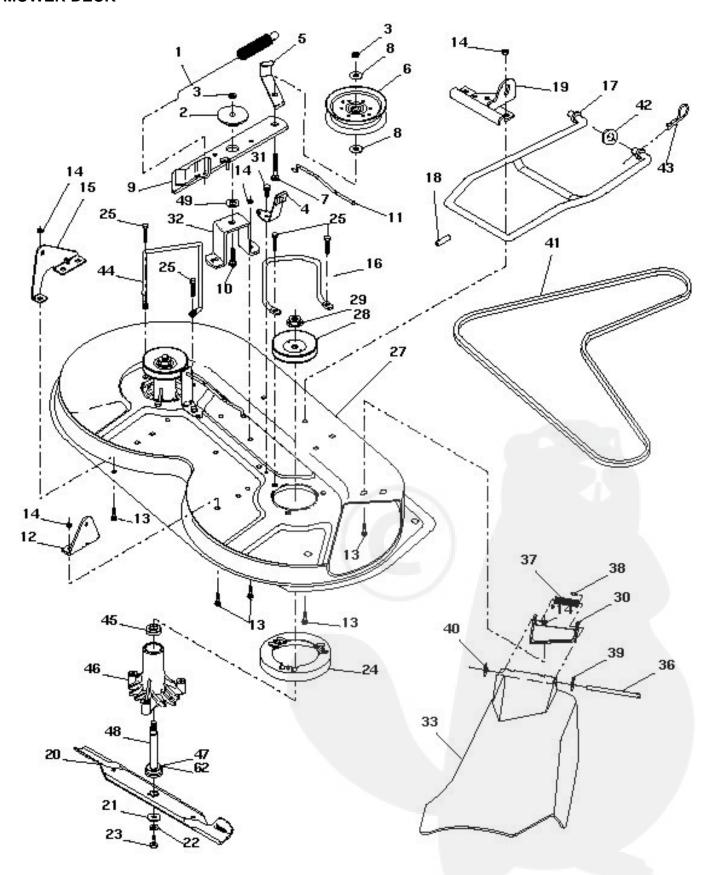
#### **MOWER LIFT LEVER**



KEY NO.	PART NO.	DESCRIPTION	KEY NO.	PART NO.	DESCRIPTION
1	126470X	Clip, Insulated	16	4921H	Retainer, Spring
2	122018X	Bracket, Mower Clutch	17	127359	Link, Front Lift
3	71110408	Bolt, Hex, Fin 1/4-20 UNC x 1/2	18	142028	Trunnion, Threaded 3/8-16
		Grade 5	19	73680400	Nut, Crownlock 1/4-20
4	73680600	Nut, Crownlock 3/8-16	20	74760644	Bolt, Hex, Fin. 3/8-16 UNC x 2-3/4
5	145187	Assembly, Clutch Lever	23	76020416	Pin, Cotter 1/8 x 1
6	106451X	Bolt, Shoulder	24	19171612	Washer 17/32 x 1 x 16 Gauge
7	135371	Assembly, Mower Clutch Arm	25	121933X	Tube, Spacer
8	74760636	Bolt, Hex 3/8-16 UNC x 2-1/4	26	141470	Rod, Mower Lift
9	121930X	Assembly, Bellcrank, Lift	27	106932X	Knob, Rd
10	76020412	Pin, Cotter 1/8 x 3/4	28	76020312	Pin, Cotter 3/32 x 3/4
11	19131316	Washer 13/32 x 13/16 x 16 Gauge	29	131655	Link, Mower Clutch
12	131861	Sleeve, Handle	30	73350600	Nut, Hex Jam 3/8-16
13	139352	Assembly, Lift Handle	31	19132012	Washer 13/32 x 1-1/4 x 12 Ga.
14	123496X	Spring, Compression			
15	19131212	Washer 13/32 x 3/4 x 12 Gauge	NOT		ent dimensions given in U.S. inches
		· ·		1  inch = 25	.4 mm.

#### **TRACTOR - - MODEL NUMBER WEX12B36B**

#### **MOWER DECK**



#### **TRACTOR - - MODEL NUMBER WEX12B36B**

#### **MOWER DECK**

KEY NO.	PART NO.	DESCRIPTION	KEY NO.	PART NO.	DESCRIPTION
1	140064	Spring, Mower Clutch	29	137266	Nut, Flangelock 9/16
2	122052X	Spacer, Retainer	30	136631	Bracket, Deflector
3	73680600	Nut, Crownlock 3/8-16	31	17490508	Screw, Hex Washer Head, Thd.
4	130840	Assembly, Brake			Roll. 5/16-18 x 1/2
5	131251	Guide, Belt Idler	32	122051X	Arm, Support Idler, Mower
6	121316X	Idler, Flat	33	131560	Shield, Deflector
7	72110616	Bolt, Carriage 3/8-16 x 2 Grade 5	36	121980X	Rod, Hinge
8	19131410	Washer 13/32 x 7/8 x 10 Gauge	37	123713X	Spring, Torsion Deflector
9	127744	Assembly, Mower Idler Arm	38	105304X	Cap, Sleeve
10	72140610	Bolt, Carriage 3/8-16 x 1-1/4	39	19111016	Washer 11/32 x 5/8 x 16 Gauge
11	130841	Rod, Brake	40	110452X	Nut, Push
12	127356	Bracket, Rear Lift, R.H.	41	131264	V-Belt
13	72140506	Bolt, Carriage 5/16-18 UNC x 5/8	42	19171616	Washer 11/32 x 5/8 x 16 Gauge
14	73680500	Nut, Crownlock 5/16-18	43	3146R	Clip, Hairpin
15	127357	Bracket, Rear Lift, L.H.	44	140608	Keeper, L.H.
16	153298	Keeper, R.H.	45	110485X	Bearing
17	128508	Stabilizer, Mower Link	46	128774	Housing, Mandrel, Vented
18	128511	Pin, Drive	47	129895	Bearing
19	127380	Bracket, Stabilizer Link	48	137645	Shaft, Mandrel (Includes Key
20	138496	Blade, Mwr 36 High Lift	40	400040	Number 47)
21	140296	Washer, Hard Blade Mower Vented	49	133943	Washer, Hardened
22	10030600	Washer, Lock, Heavy 3/8	62	153390	Washer, Felt
23	850857	Bolt 3/8-24 x 1-1/4 Grade 8		130794	Mandrel Assembly (Includes Key
24	140329	Stripper		450000	Numbers 21-23, 26, 29 and 45-48)
25	157722	Screw, Thdrol. Washer Hd		156866	Deck, Serv 36 HP
27	156600	Housing, Mower	NOTI	E: All compo	nent dimensions given in U.S. inches
28	153531	Pulley, Mandrel		1 inch = 2	

#### **TRACTOR - - MODEL NUMBER WEX12B36B**

#### PEERLESS TRANSAXLE - MODEL NUMBER 205-507B

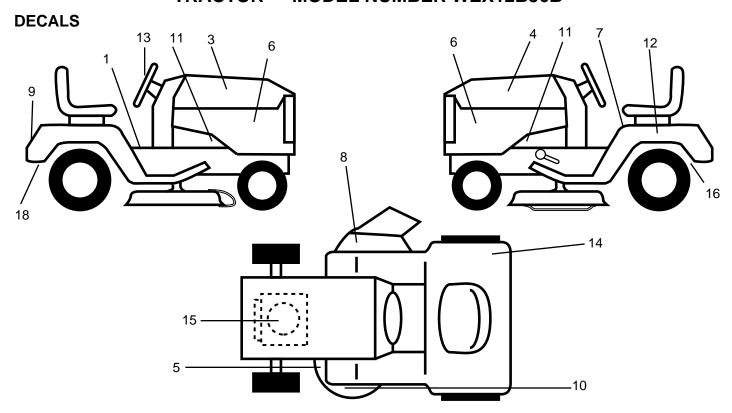


#### TRACTOR - - MODEL NUMBER WEX12B36B

#### PEERLESS TRANSAXLE - MODEL NUMBER 205-507B

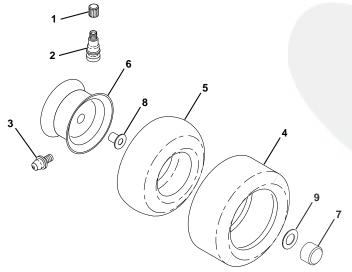
	PART NO.	DESCRIPTION		PART NO.	DESCRIPTION
1	772147	Transaxle Cover	41A	790079	Brake Lever
2	780086A	Needle Bearing 5/8" ID	42	792073A	Screw 1/4-20 x 1-1/4"
3	770128	Transaxle Case		792085A	Screw 1/4-20 x 2-1/4"
4	776395	Countershaft	43	792075	Locknut 5/16-24
5	776409	Output Shaft	44	790025	Brake Pad Holder
6 6A	778364 778369	Spur Gear (15 teeth)	45 46	786066 786086	Spacer Proke Lever Procket
7	778330	Spur Gear (15 teeth) Spur Gear (11 teeth)	46 47	774690	Brake Lever Bracket Axle (11-15/16" long)
8	792180	Shift Key	48	774691	Axle (11-13/10 long)
8Ă	792047	Woodruff Key #9	49	778356	Spur Gear (29 teeth)
9	784352	Shift Collar	50	778354	Spur Gear (23 teeth)
10	784378	Shift Rod & Fork	51	778352	Spur Gear (19 teeth)
11	778334	Bevel Gear (30 teeth)	52	778350	Spur Gear (16 teeth)
12	778309	Input Bevel Pinion (13 teeth)	53	778346	Spur Gear (15 teeth)
13 14	778368 778367	Bevel Gear (13 teeth) (Incl. 14)	56 57	778355 778353	Spur Gear (17 teeth)
15	778370	Bevel Pinion (13 teeth) (Incl. 13) Ring Gear (43 teeth)	58	778351	Spur Gear (17 teeth) Spur Gear (21 teeth)
17	786188	Drive Pin	59	778349	Spur Gear (24 teeth)
18	786102	Spacer	60	778345	Spur Gear (25 teeth)
20	792077	Ball 5/16" dia	63	786071	Countershaft Spacer 1-1/8" x 3/8"
21	792078	Set Screw 3/8-16 x 3/8"	64	786072	Brake Shaft Spacer 1-3/8" x 3/8"
22	792079	Spring	65	780189	Washer
25	792073A	Screw 1/4-20 x 1-1/4"	66	776422	Input Shaft
25A 26	792177 792125	Screw 1/4-20 x 1-3/8"	67 69	776396 792170	Shifter & Brake Shaft
27	792035	Retaining Ring (pkg of 2) Retaining Ring	70	786187	Retaining Ring Spacer .890
28	788040	Retaining Ring	71	788069	Square Cut Ring
29	780072	Washer		788092	"O" Ring
29A	780160	Washer	76	780090	Washer
29B	780051	Thrust Washer (.762 ID)	77	788078A	Inverted Retaining Ring
	780199	Anti-Rotation Washer .632	79	792144	Spring
30	780108	Washer (050 wide)	82	778333	Bevel & Spur Gear (30 & 13 teeth)
31	780001	Washer (.056 wide)	83 85	778338	Spur Gear (27 teeth)
31Δ	780195	(USE AS NEEDED) Flat Washer (.062 wide)	87	792154 788089	Oil Fill Plug Oil Seal 9/16"
32	788083	Oil Seal 5/8"		788093A	Liquid Gasket RTV Silicone
34	780194	Bushing 9/16"		788088	Oil Seal 3/4"
35	780193	Flanged Bushing 5/8" ID		730229A	Gear Oil 80W90
35A	780197	Flanged Bushing 3/4"	900		Replacement 205-507B Transaxle
36	790075	Brake Disk	_		
37	790007	Brake Pad Plate	Part	s must be order	ed from Tecumseh Products Co.
38 39	799021 786026	Brake Pad (pkg of 2)	NOT	TE. All company	ant dimensione given in LLC inches
39 40	792076A	Dowel Pin Flat Washer	NOI	1 inch = 25.	ent dimensions given in U.S. inches 4 mm

#### **TRACTOR - - MODEL NUMBER WEX12B36B**



KEY NO.	PART NO.	DESCRIPTION	KEY NO.	PART NO.	DESCRIPTION
1	159739	Decal, Brake/Clutch Sym.	13	162970	Decal, Insert, Steering
3	162968	Decal, Hood, R.H.	14	126187X	Decal 100 Dba
4	162969	Decal, Hood L.H.	15	165297	Decal, Engine
5	136830	Decal, V-Belt Sch.	16	162598	Decal, Drawbar Load Limit
6	162971	Decal, Pnl Side	18	145437	Decal, Europe, Stand, CE
7	145498	Decal, Read Owner's Manual Sym		138311	Decal, Handle, Lift
8	145494	Decal, Cutfinger Sym		157065	Manual, Operator's, (Euro)
9	162395	Decal, Fender		157216	Manual, Operator's, (Scan)
10	162391	Decal, Deck, Mower		166294	Manual, Repair Parts
11	159736	Decal, Chassis Hot Muffler	Avail	lable accessori	es are not included with your tractor:
12	145005	Decal, Caution, Battery		C36	Rear Bagger
				MK36	Mulcher Kit

#### **TIRES & WHEELS**



PART NO.	DESCRIPTION
132703	Cap, Valve Stem, Valve Fitting, Grease (Front Only) Tire, Front Tire, Rear
59904 8134H	Tube, Tire, Front (Optional, Service Item Only) Tube, Tire, Rear (Optional, Service Item Only)
137237X427 140325X427	Rim Assembly, Front Rim Assembly, Rear
104757X	Cap, Axle Bearing, Flange (Front Only) Washer, Axle Cap Sealant, Tire (10 oz. Tube)
	NO. 59192 65139 278H 137422 132703 59904 8134H 137237X427 140325X427 104757X 9040H 121748X

**NOTE:** All component dimensions given in U. S. inches 1 inch = 25.4 mm

# **SERVICE NOTES**

