

# REPAIR PARTS MANUAL MODEL NO. EN11T36A Lawn Tractor



# **HOW TO USE THIS MANUAL**

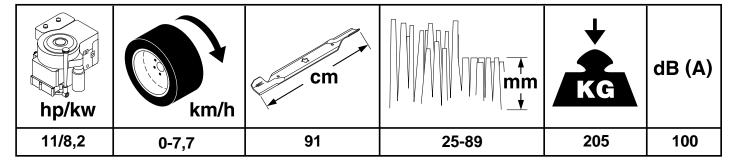
This manual is designed to provide the customer with a means to identify the parts on his/her tractor when ordering repair parts. The illustrations may or may not represent the actual assemblies; therefore, it is not recommended to use this manual as a guide to assemble or disassemble the tractor. Some hardware and parts are drawn larger in order to more readily identify them.

Each tractor has its own model number.

The model number for your tractor can be found on the fender under the seat.

When ordering parts, always give the following information:

- Product "Tractor"
- Model Number "EN11T36A"
- Part Number
- Part Description



# **TABLE OF CONTENTS**

| ELECTRICAL                     | 4-5   |
|--------------------------------|-------|
| HOOD                           | 6     |
| FENDER/CHASSIS                 |       |
| SEAT                           |       |
| DASHBOARD                      | 9     |
| STEERING WHEEL                 |       |
| SECTOR GEAR/AXLE SUPPORT       | 11    |
| FRONT AXLE                     | 12    |
| BRAKE/REAR MOWER LIFT ASSEMBLY |       |
| ENGINE/THROTTLE                | 14    |
| GROUND DRIVE                   | 15    |
| TRANSAXLE                      | 16    |
| MOWER LIFT LEVER               | 17    |
| MOWER DECK                     | 18-19 |
| DECALS                         | 20    |

#### LIMITED WARRANTY

The Manufacturer warrants to the original consumer purchaser that this product as manufactured is free from defects in materials and workmanship. For a period of one (1) year from date of purchase by the original consumer purchaser, we will repair or replace, at our option, without charge for parts or labor incurred in replacing parts, any part which we find to be defective due to materials or workmanship. This Warranty is subject to the following limitations and exclusions.

- This warranty does not apply to the engine, other than FHP manufactured transaxle/transmission components, battery (except as noted below) or components parts thereof. Please refer to the applicable manufacturer's warranty on these items.
- 2. Transportation charges for the movement of any power equipment unit or attachment are the responsibility of the purchaser. Transportation charges for any parts submitted for replacement under this warranty must be paid by the purchaser unless such return is requested by Frigidaire Home Products.
- 3. Battery Warranty: On products equipped with a Battery, we will replace, without charge to you, any battery which we find to be defective in manufacture, during the first ninety (90) days of ownership. After ninety (90) days, we will exchange the Battery, charging you 1/12 of the price of a new Battery for each full month from the date of the original sale. Battery must be maintained in accordance with the instructions furnished.
- The Warranty period for any products used for rental or commercial purposes is limited to 90 days from the date of original purchase.
- 5. This Warranty applies only to products which have been properly assembled, adjusted, operated, and maintained in accordance with the instructions furnished. This Warranty does not apply to any product which has been subjected to alteration, misuse, abuse, improper assembly or installation, delivery damage, or to normal wear of the product.
- Exclusions: Excluded from this Warranty are belts, blades, blade adapters, normal wear, normal adjustments, standard hardware and normal maintenance.
- In the event you have a claim under this Warranty, you must return the product to an authorized service dealer.

Should you have any unanswered questions concerning this Warranty, please contact:

Frigidaire Home Products
Outdoor Products Customer Service Dept.
250 Bobby Jones Expressway
Augusta, GA 30909 USA

In Canada contact:
Frigidiare Home Products
7075 Ordan Drive
Mississauga, Ontario
L5T 1K6

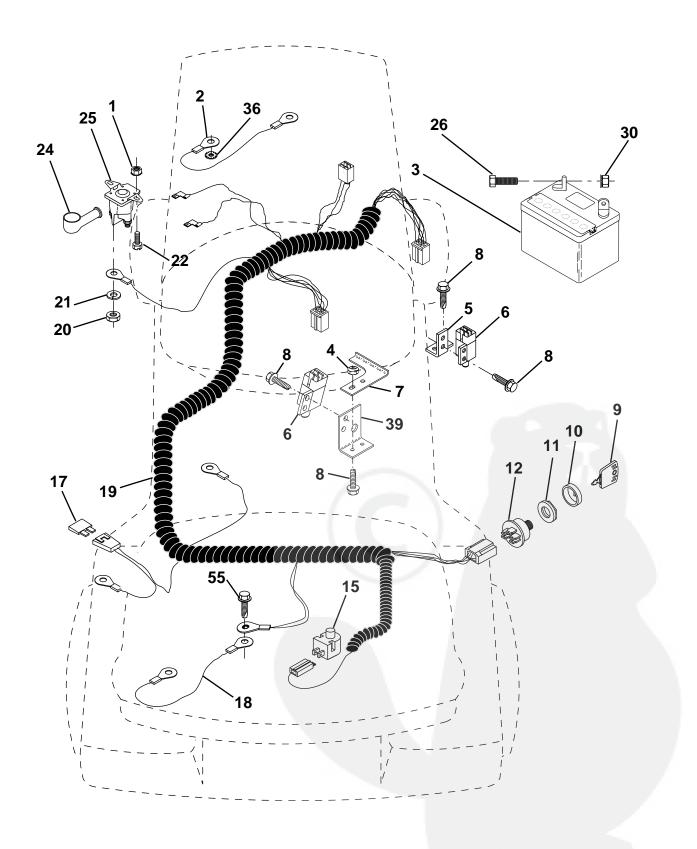
giving the model number, serial number and date of purchase of your product and the name and address of the authorized dealer from whom it was purchased.

THIS WARRANTY DOES NOT APPLY TO INCIDENTAL OR CONSEQUENTIAL DAMAGES AND ANY IMPLIED WARRANTIES ARE LIMITED TO THE SAME TIME PERIODS STATED HEREIN FOR OUR EXPRESSED WARRANTIES. Some areas do not allow the limitation of consequential damages or limitations of how long an implied Warranty may last, so the above limitations or exclusions may not apply to you. This Warranty gives you specific legal rights, and you may have other rights which vary from locale to locale.

This is a limited Warranty within the meaning of that term as defined in the Magnuson-Moss Act of 1975.

# **TRACTOR - MODEL NUMBER EN11T36A**

#### **ELECTRICAL**



#### **TRACTOR - MODEL NUMBER EN11T36A**

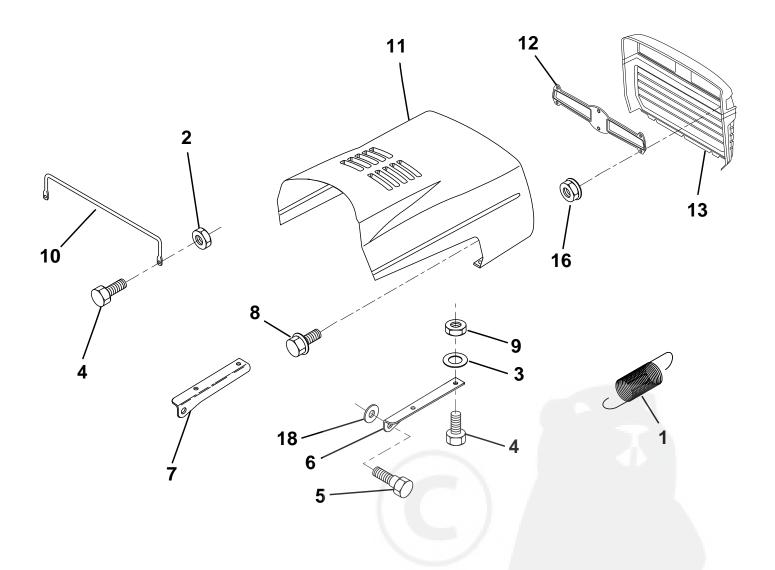
#### **ELECTRICAL**

| KEY<br>NO.                 | PART<br>NO.      | DESCRIPTION                             |
|----------------------------|------------------|---|
| 1                          | 73640400         | Nut, Hex Keps 1/4-20                    |
| 2                          | 4560J            | Assembly, Cable                         |
| 3                          | 144924           | Battery                                 |
| 4                          | 69180            | Nut, Lock #10-24 UNC                    |
| 5                          | 108236X          | Bracket, Switch                         |
| 2<br>3<br>4<br>5<br>6<br>7 | 109553X          | Switch, Interlock (4-terminal)          |
| /                          | 146374           | Keeper Actuator                         |
| 8                          | 17021008         | Screw, Hex Hd. Tap #10-24 x 1/2         |
|                            | 140401<br>141226 | Key, Steel Delta<br>Cover, Key Ignition |
|                            | 140400           | Nut, Ignition                           |
|                            | 163088           | Switch, Ignition                        |
| 15                         | 121305X          | Switch, Plunger                         |
|                            | 166180           | Fuse                                    |
|                            | 128353           | Assembly, Cable                         |
|                            | 166143           | Harness, Ignition                       |
|                            | 73350400         | Nut, Hex Jam 1/4-20                     |
| 21                         |                  | Washer, Lock 1/4                        |
|                            | 71110408         | Bolt, Fin. Hex 1/4-20 UNC x 1/2 Gr. 5   |
| 24                         | 131563           | Cover, Terminal                         |
|                            | 145673           | Solenoid                                |
| 26                         | 74760412         | Bolt, Hex Hd. 1/4-20 UNC x 3/4          |
|                            | 73510400         | Nut, Keps Hex 1/4-20                    |
|                            | 11150400         | Washer Lock Inter. Tooth 1/4            |
|                            | 141735           | Bracket Switch Clutch                   |
| 55                         | 17490508         | Screw Thdrol 5/1-18 x 1/2               |

**NOTE:** All component dimensions given in U.S. inches. 1 inch = 25.4 mm

#### **TRACTOR - MODEL NUMBER EN11T36A**

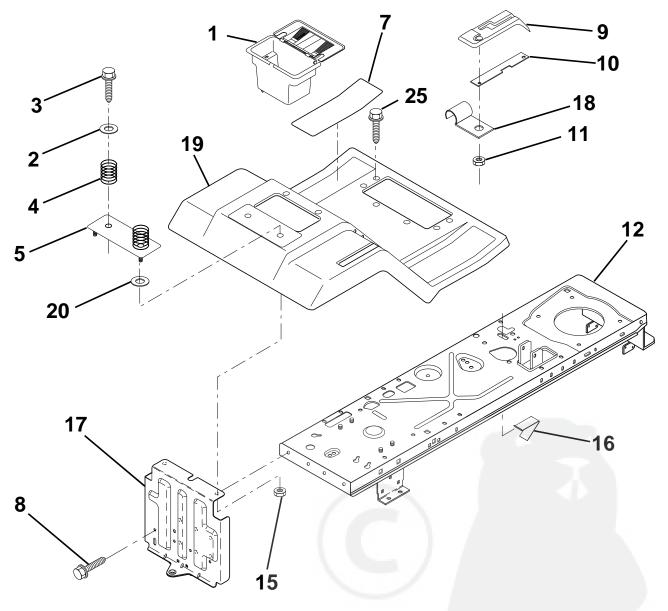
#### HOOD



| KEY<br>NO.                      | PART<br>NO.   | DESCRIPTION  | KEY<br>NO. | PART<br>NO.  | DESCRIPTION                                    |
|---------------------------------|---|--|------------|--|--|
| 1<br>2<br>3<br>4<br>5<br>6<br>7 | 124657X<br>73510400<br>19091416<br>74780412<br>139888<br>122549X<br>122548X | Extension, Spring Nut, Hex, Keps 1/4-20 Washer, 9/32 x 7/8 x 16 Ga. Bolt, Hex Fin 1/4-20 x 3/4 Gr. 5 Bolt, Shoulder Bracket, Hood R. H. Bracket, Hood L.H. | 16         | 123693X<br>132918X52<br>127178<br>134232X42<br>124346X<br>19111116 | Lens Clear Bar Dual LR P/L                     |
| 8<br>9                          | 164863<br>73800400  | Screw Hw Hd Hi Lo #13-16 x 3/4 Nut Lock W/Insert 1/4-20 UNC  | NOT        |  | onent dimensions given in U.S. inches. 25.4 mm |

#### **TRACTOR - MODEL NUMBER EN11T36A**

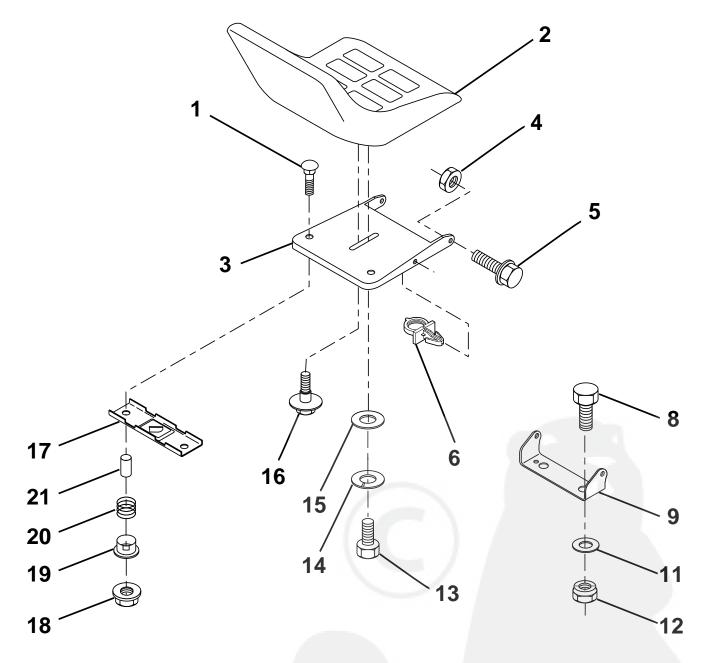
#### **FENDER / CHASSIS**



| KEY<br>NO. | PART<br>NO.          | DESCRIPTION                               | KEY<br>NO. | PART<br>NO.                  | DESCRIPTION                          |
|------------|----------------------|---|------------|------------------------------|--------------------------------------|
| 1          | 156417               | Case, Battery                             | 11         | 124346X                      | Nut, Self-Threading 3/16             |
| 2          | 19132012             | Washer 13/32 x 1-1/4 x 12 Gauge           | 12         | 145190                       | Assembly, Frame                      |
| 3          | 17490612             | Screw, Hex Washer Head, Thd.              | 15         | 73640400                     | Nut, Lock Hex W/Ins. 5/16-18         |
|            |                      | Roll. 3/8-16 x 3/4                        | 16         | 141736                       | Actuator, Switch                     |
| 4          | 124181X              | Spring, Compression, Seat                 | 17         | 140782                       | Drawbar                              |
| 5          | 127115X520           | Plate, Battery                            | 18         | 126470X                      | Clip, Insulated                      |
| 7          | 124144X              | Pad, Footrest                             | 19         | 140955X520                   | Fender/Footrest                      |
| 8          | 17490512             | Screw, Hex Washer Head, Thd.              | 20         | 19091413                     | Washer 9/32 x 7/8 x 13 Gauge         |
|            |                      | Roll. 5/16-18 x 3/4                       | 25         | 17060514                     | Screw Tapping 5/16-18                |
| 9<br>10    | 126997X428<br>139783 | Console, Shift Control<br>Bar, Shift Lock | NOT        | E: All compon<br>1 inch = 25 | ent dimensions given in U.S. inches. |

#### **TRACTOR - MODEL NUMBER EN11T36A**

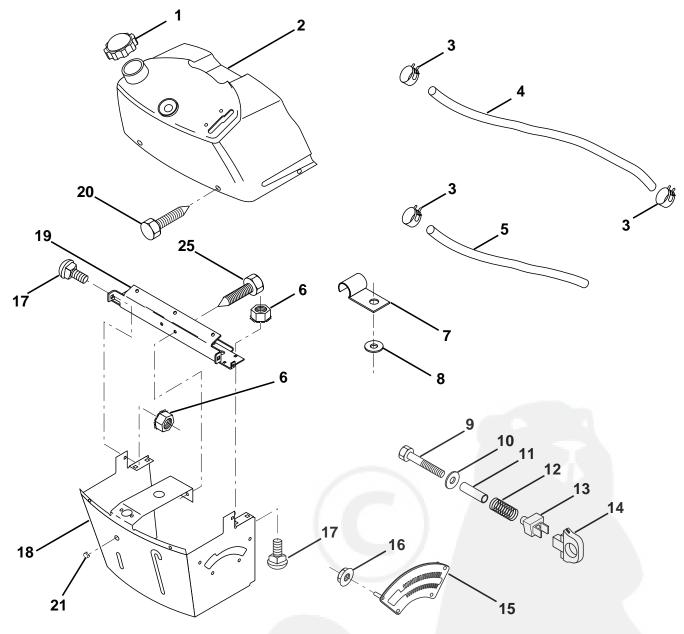
#### **SEAT**



| KEY<br>NO.     | PART<br>NO.                      | DESCRIPTION   | KEY<br>NO. | PART<br>NO.               | DESCRIPTION                          |
|----------------|----------------------------------|---|------------|---------------------------|--------------------------------------|
| 1              | 72050412                         | Bolt, Carriage 1/4-20 x 1-1/2   | 14         | 10040800                  | Washer Lock Hvy HLCL Spr. 1/2        |
| 2              | 127426X                          | Seat  | 15         | 19171912                  | Washer 17/32 x 13/16 x 12 Gauge      |
| 3              | 155925                           | Pan, Seat   | 16         | 127018X                   | Bolt, Shoulder                       |
| 4              | 73800500                         | Nut, Lock Hex W/Ins 5/16-18   | 17         | 121246X                   | Bracket, Switch, Mounting            |
| 5              | 153236                           | Bolt, Shoulder 5/16-18 UNC  | 18         | 123976X                   | Locknut, Hex, Large, Flange          |
| 6              | 145006                           | Clip, Push-In   | 19         | 121248X                   | Bushing, Snap                        |
| 8              | 74760616                         | Bolt, Hex, Fin 3/8-16 UNC x 1   | 20         | 121250X                   | Spring, Compression                  |
| 9              | 140551                           | Bracket, Pivot, Seat  | 21         | 134300                    | Spacer, Split, Large .28 ld. x .96   |
| 11<br>12<br>13 | 19133210<br>73800600<br>74780814 | Washer 13/32 x 2 x 10 Gauge<br>Nut, Lock Hex W/Wsh 3/8-16<br>Bolt, Fin Hex 1/2 - 13 x 7/8 Gr. 5 | NOTE       | : All compo<br>1 inch = 2 | nent dimensions given in U.S. inches |

#### **TRACTOR - MODEL NUMBER EN11T36A**

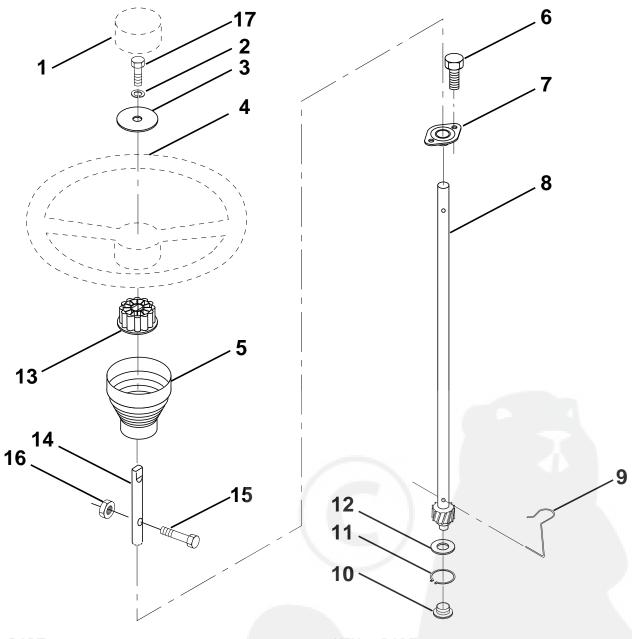
#### **DASHBOARD**



| KEY<br>NO.  | PART<br>NO.  | DESCRIPTION   | KEY<br>NO.   | PART<br>NO.  | DESCRIPTION   |
|---|--|---|--|--|---|
| 1<br>2<br>3<br>4<br>5<br>6<br>7<br>8<br>9<br>10<br>11<br>12 | 141523<br>138393<br>123487X<br>8544R<br>8548R<br>73640400<br>2751R<br>19091216<br>74760428<br>19091413<br>121249X<br>3720R | Cap, Fuel Assembly, Dash & Fuel Tank Clamp, Hose Line, Fuel Line, Fuel Nut, Hex, Keps 1/4-20 Clip, Fuel Line Washer 9/32 x 3/4 x 16 Gauge Bolt, Hex, Fin. 1/4-20 x 1-3/4 Washer 11/32 x 11/16 x 16 Gauge Spacer, Split Spring | 13<br>14<br>15<br>16<br>17<br>18<br>19<br>20<br>21<br>25<br><b>NOT</b> | 126450X<br>126115X<br>122023X<br>124346X<br>72110404<br>130745<br>134744<br>17060408<br>134014<br>17720410<br>E: All compon<br>1 inch = 25 | Clip, Height Adjustment Knob, Height Stop Adjustment, Quadrant Height Nut, Self-Threading 3/16-18 Bolt, Carriage 1/4-20 x 1/2 Grade 5 Support Assembly, Dash Brace, Cross Screw, Self-Tapping 1/4-20 x 1/2 Plug, Dome Scrw Hex Thd Cut 1/4-20 x 5/8 ent dimensions given in U.S. inches. 6.4 mm |

#### **TRACTOR - MODEL NUMBER EN11T36A**

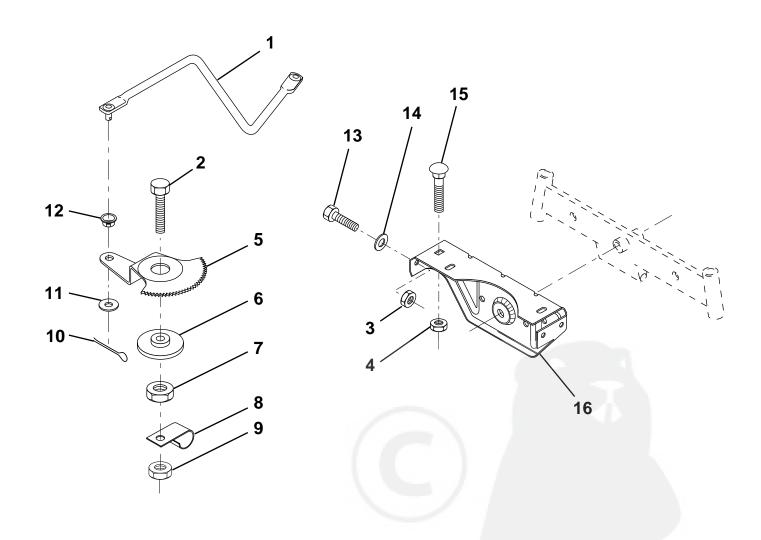
#### **STEERING WHEEL**



| KEY<br>NO. | PART<br>NO. | DESCRIPTION                   | KEY<br>NO. | PART<br>NO. | DESCRIPTION                                 |
|------------|-------------|-------------------------------|------------|-------------|---|
| 1          | 133742      | Insert, Steering Wheel        | 11         | 1200004     | Fing, Retaining                             |
| 2          | 10040600    | Washer Lock Hvy Hcl           | 12         | 1921161     |   |
| 3          | 19133808    | Washer 13/32 x 2-3/8 x 8 Ga.  | 13         | 100711L     | <ul> <li>Adaptor, Steering Wheel</li> </ul> |
| 4          | 133741      | Wheel, Steering               | 14         | 153720      |   |
| 5          | 121897X     | Sleeve, Steering              | 15         | 7478052     | 20 Bolt, Fin, Hex 5/16-18unc x 1-1/4        |
| 6          | 152927      | Screw, TT #10-32 5 3/8 Flange | 16         | 7380050     | Nut, Lock Hex W/Ins 5/16-18 UNC             |
| 7          | 155104      | Bushing, Steering             | 17         | 7478061     | 16 Bolt, Fin Hex 3/8-16 UNC x 1             |
| 8          | 147391      | Shaft, Steering               |            |             |   |
| 9          | 124210X     | Clip, Steering                |            |             |   |
| 10         | 123438X     | Bushing, Lower, Steering      | NOT        |             | mponent dimensions given in U.S. inches     |

#### **TRACTOR - MODEL NUMBER EN11T36A**

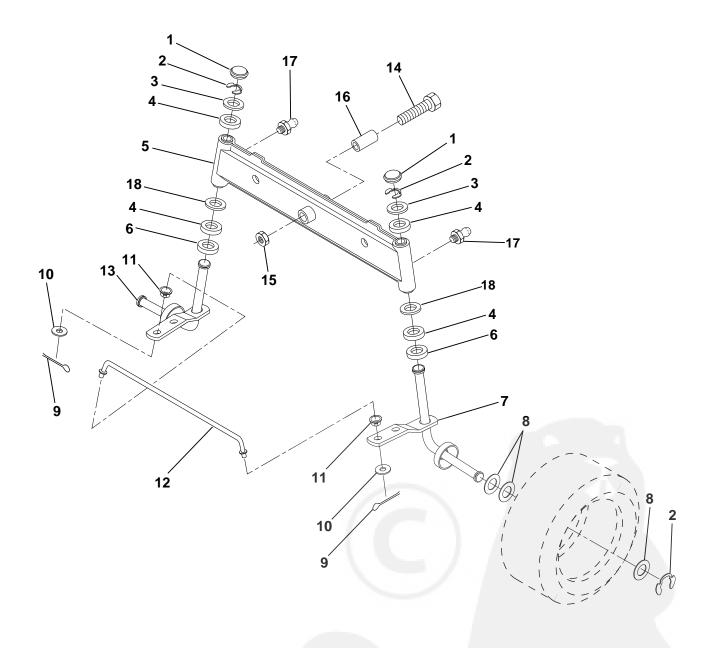
#### **SECTOR GEAR / AXLE SUPPORT**



| KEY<br>NO. | PART<br>NO. | DESCRIPTION                   | KEY<br>NO. | PART<br>NO.    | DESCRIPTION                         |
|------------|-------------|-------------------------------|------------|----------------|-------------------------------------|
| 1          | 132566      | Link, Drag                    | 9          | 73680800       | Nut, Crownlock 1/2-13               |
| 2          | 74780828    | Bolt, Hex, Fin 1/2-13 x 1-3/4 | 10         | 76020412       | Pin, Cotter 1/8 x 3/4               |
| 3          | 73680500    | Nut, Hex, Crownlock 5/16-18   | 11         | 19131316       | Washer 13/32 x 13/16 x 16 Ga.       |
| 4          | 73680600    | Nut, Hex, Crownlock 3/8-16    | 12         | 126847X        | Bushing                             |
| 5          | 121926X     | Gear, Sector                  | 13         | 74760512       | Bolt, Hex 5/16-18 x 3/4             |
| 6          | 121927X     | Bushing                       | 14         | 19111416       | Washer 11/32 x 7/8 x 16 Ga.         |
| 7          | 73030800    | Nut, Heavy, Hex, Top Lock     | 15         | 72110606       | Bolt, Carriage 3/8-16 UNC x 3/4     |
|            |             | 1/2-13 UNC                    | 16         | 137096         | Support, Front Axle                 |
| 8          | 126472X     | Clip, Wire                    | NOT        | ΓE: All compon | ent dimensions given in U.S. inches |

#### **TRACTOR - MODEL NUMBER EN11T36A**

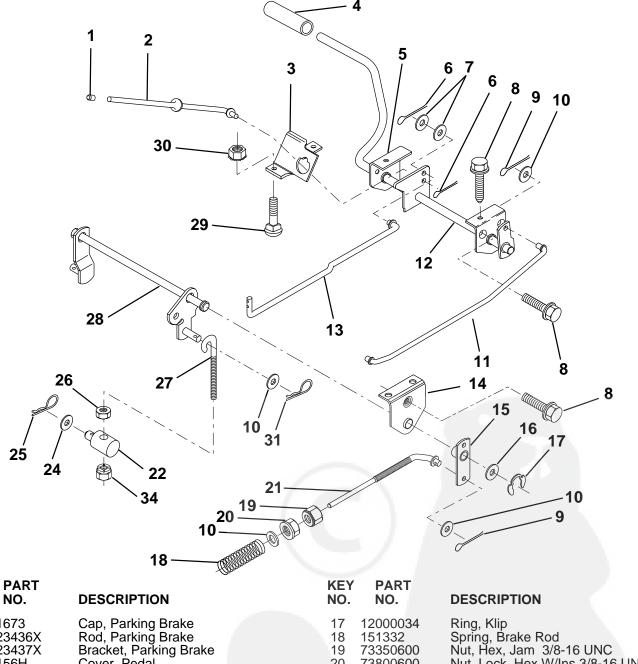
# FRONT AXLE



| KEY<br>NO. | PART<br>NO. | DESCRIPTION                     | KEY<br>NO. | PART<br>NO.   | DESCRIPTION                          |
|------------|-------------|---------------------------------|------------|---------------|--------------------------------------|
| 1          | 121232X     | Cap, Spindle                    | 11         | 126847X       | Bushing                              |
| 2          | 12000029    | Ring, Klip                      | 12         | 130465        | Rod, Tie                             |
| 3          | 121748X     | Washer 25/32 x 1-5/8 x 16 Gauge | 13         | 161827        | Spindle Assembly, L.H.               |
| 4          | 3366R       | Bearing                         | 14         | 74011056      | Bolt Hex 5/8-11 x 3-1/2              |
| 5          | 142033      | Axle, Front                     | 15         | 73901000      | Nut, Lock Flange 5/8-11              |
| 6          | 6266H       | Bearing, Thrust                 | 16         | 110438X       | Spacer, Bearing Axle                 |
| 7          | 161826      | Spindle Assembly, R.H.          | 17         | 6855M         | Fitting Grease                       |
| 8          | 121749X     | Washer 25/32 x 1-1/4 x 16 Gauge | 18         | 19272016      | Washer 27/32 x 1-1/4 x 16 Ga.        |
| 9          | 76020412    | Pin, Cotter 1/8 x 3/4           |            |               |                                      |
| 10         | 19131316    | Washer 13/32 x 13/16 x 16 Gauge | NOT        | E: All compoi | nent dimensions given in U.S. inches |

#### **TRACTOR - MODEL NUMBER EN11T36A**

#### **BRAKE / REAR MOWER LIFT ASSEMBLY**



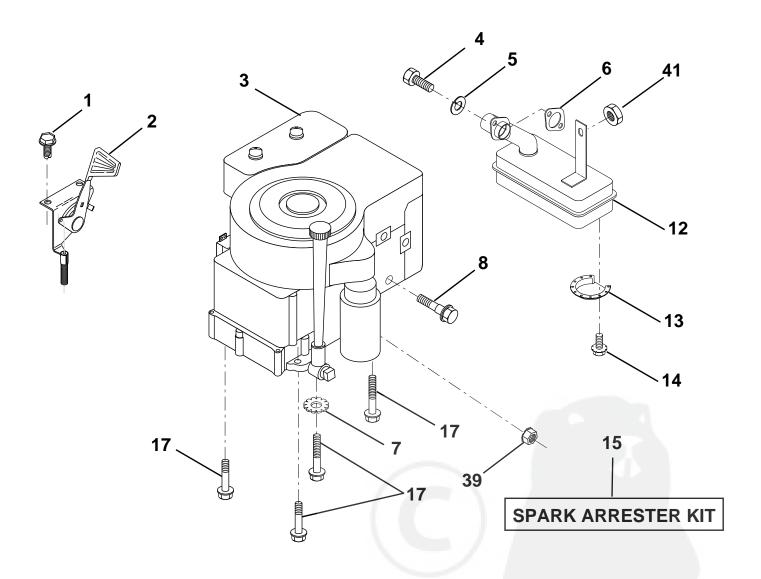
| KEY<br>NO. | PART<br>NO. | DESCRIPTION                     | KEY<br>NO. | PART<br>NO.  | DESCRIPTION                          |
|------------|-------------|---------------------------------|------------|--------------|--------------------------------------|
| NO.        | 140.        | DESCRIPTION                     | NO.        | NO.          | DESCRIPTION                          |
| 1          | 71673       | Cap, Parking Brake              | 17         | 12000034     | Ring, Klip                           |
| 2          | 123436X     | Rod, Parking Brake              | 18         | 151332       | Spring, Brake Rod                    |
| 3          | 123437X     | Bracket, Parking Brake          | 19         | 73350600     | Nut, Hex, Jam 3/8-16 UNC             |
| 4          | 8156H       | Cover, Pedal                    | 20         | 73800600     | Nut, Lock, Hex W/Ins 3/8-16 UNC      |
| 5          | 122504X     | Bracket, Pedal, Clutch LH       | 21         | 131460       | Rod, Rear Brake                      |
| 6          | 76020312    | Pin, Cotter 3/32 x 3/4          | 22         | 144585       | Trunnion, Lift                       |
| 7          | 19131016    | Washer 13/32 x 5/8 x 16 Gauge   | 24         | 19132012     | Washer 13/32 x 1-1/4 x 12 Gauge      |
| 8          | 17490508    | Screw, Hex, Thd. Roll.          | 25         | 4921H        | Spring, Retainer                     |
|            |             | 5/16-18 x 1/2                   | 26         | 73930600     | Nut, Centerlock 3/8-16 UNC           |
| 9          | 76020412    | Pin, Cotter 1/8 x 3/4           | 27         | 127369       | Link, Threaded                       |
| 10         | 19131316    | Washer 13/32 x 13/16 x 16 Gauge | 28         | 140776       | Assembly, Rear Mower Lift            |
| 11         | 123543X     | Rod, Front Brake                | 29         | 72110506     | Bolt, Carriage 5/16-18 UNC x 3/4     |
| 12         | 139933      | Assembly, Clutch/Brake Pedal    | 30         | 73510500     | Nut, Keps 5/16-18 UNC                |
| 13         | 123394X     | Rod, Clutch                     | 31         | 3146R        | Retainer, Spring                     |
| 14         | 121978X     | Bracket, Lift, Shaft            | 34         | 73680600     | Nut, Lock Hex W/Wsh 3/8-16           |
| 15         | 133332      | Assembly, Brake, Pivot, Arm     | NOT        | E. All compo | nent dimensione given in U.C. inches |
| 16         | 19251816    | Washer 25/32 x 1-1/8 x 16 Gauge | NOI        | 1 inch - 2   | nent dimensions given in U.S. inches |

HARDWARE SHOWN LARGER FOR EASIER IDENTIFICATION

1 inch = 25.4 mm

#### **TRACTOR - MODEL NUMBER EN11T36A**

#### **ENGINE / THROTTLE**



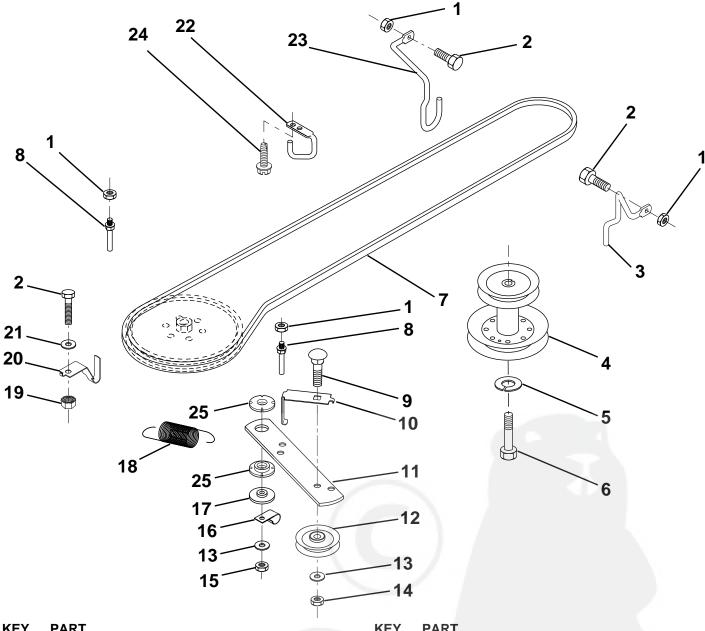
| KEY<br>NO.  | PART<br>NO.         | DESCRIPTION  | KEY<br>NO.          | PART<br>NO.                            | DESCRIPTION  |
|-------------|---------------------|--|---------------------|--|--|
| 1<br>2<br>3 | 17720410<br>132752  | Screw, Hex Thd Cut 1/4-20 x 5/8<br>Control, Throttle<br>Engine, Tecumseh Model OHV130<br>Order Parts From Engine | 8<br>12<br>13<br>14 | 81328<br>156448<br>101326L<br>17030808 | Bolt, Shoulder 1/4-20<br>Muffler<br>Deflector, Muffler<br>Screw, Spiderlock            |
| 4<br>5      | 123528X<br>10040500 | Manufacturer Bolt, Hex Hd Phillips Washer, Lock, Heavy Helical Spring  |                     | 137180<br>17490624                     | Kit, Spark Arrester (Optional)<br>Screw, Hex Washer Head, Thd.<br>Roll. 3/8-16 x 1-1/2 |
| 6<br>7      | 165291<br>11050600  | 5/16 Gasket, Exhaust Washer Lock Ext Tooth 3/8   | 39<br>41            | 128861<br>73900500                     | Nut Flange 1/4-20<br>Nut, Lock, Hex Flange 5/16-18                                     |

**NOTE:** All component dimensions given in U.S. inches 1 inch = 25.4 mm

#### **TRACTOR - MODEL NUMBER EN11T36A**

#### **GROUND DRIVE**

12 13

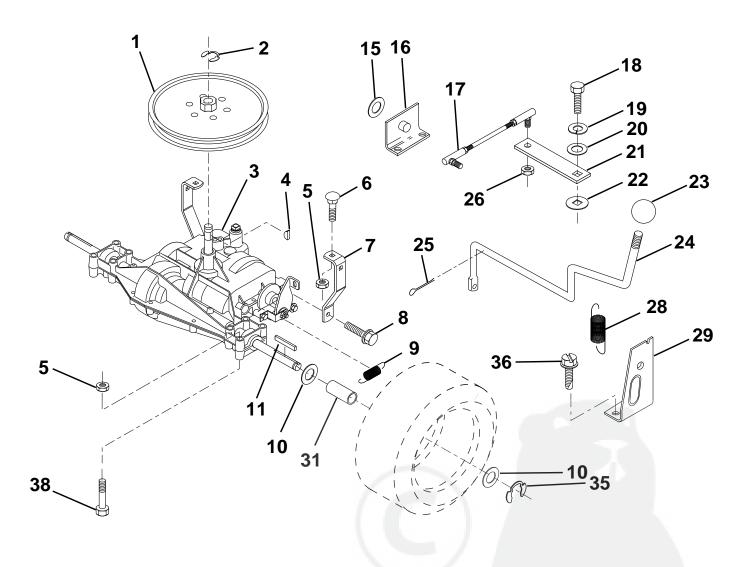


| KEY<br>NO. | PART<br>NO. | DESCRIPTION                        | KEY<br>NO. | -    | ART<br>IO. | DESCRIPTION                          |
|------------|-------------|------------------------------------|------------|------|------------|--------------------------------------|
| 140.       | 140.        | DESCRIPTION                        | 140.       | - 14 | 0.         | DESCRIPTION                          |
| 1          | 73680500    | Nut, Lock Hex W/Ins 5/16-18        | 14         | 739  | 30600      | Nut, Centerlock 3/8-16 UNC           |
| 2          | 74760512    | Bolt, Hex 5/16-18 UNC x 3/4        | 15         | 736  | 80600      | Nut, Lock Hex w/Wsh 3/8-16           |
| 3          | 141342      | Keeper, Mower Drive Belt, Engine,  | 16         | 126  | 471X       | Clip, Insulated                      |
|            |             | R.H.                               | 17         | 1509 | 932        | Spacer, Retainer                     |
| 4          | 138029      | Pulley, Engine                     | 18         | 131  | 459        | Spring, Extension                    |
| 5          | 10040700    | Washer, Lock, Heavy Helical Spring | 19         | 735  | 10500      | Nut, Keps 5/16-18 UNC                |
|            |             | 7/16                               | 20         | 139  | 919        | Keeper, T/A Ground Drive Belt        |
| 6          | 71170744    | Bolt, Hex, 7/16-20 x 2-3/4 Grade 5 | 21         | 191  | 11016      | Washer 11/32 x 5/8 x 16 Gauge        |
| 7          | 126520X     | Traction, V-Belt Drive             | 22         | 123  | 404X       | Keeper, Ground Drive Belt, Frame     |
| 8          | 123405X     | Keeper, T/A Ground Drive Belt      | 23         | 140  | 916        | Keeper, Mower Drive Belt, L.H.       |
| 9          | 72140612    | Bolt, Carriage 3/8-16 UNC x 1-1/2  | 24         | 177  | 20408      | Screw, Thread Cutting 1/4-20 x 1/2   |
| 10         | 123396X     | Keeper, Ground Drive Belt, Idler   | 25         | 150  | 935        | Bushing, Nylon                       |
| 11         | 150926      | Arm, Ground Drive Clutch           |            |      |            |                                      |
| 12         | 123674X     | Idler, Flat                        | NOT        |      |            | nent dimensions given in U.S. inches |
| 13         | 19131316    | Washer 13/32 x 13/16 x 16 Gauge    |            | 1    | inch = 25  | 5.4 mm                               |

HARDWARE SHOWN LARGER FOR EASIER IDENTIFICATION

#### **TRACTOR - MODEL NUMBER EN11T36A**

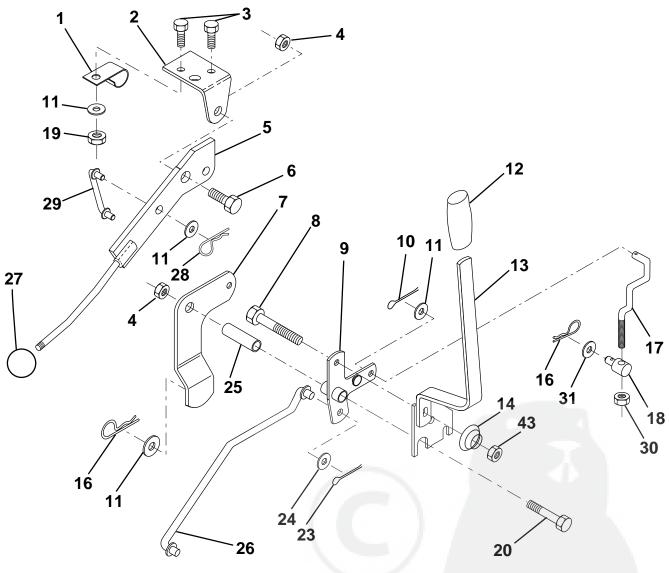
#### **TRANSAXLE**



| KEY | PART     |                                       | KEY | PART         |                                      |
|-----|----------|---------------------------------------|-----|--------------|--------------------------------------|
| NO. | NO.      | DESCRIPTION                           | NO. | NO.          | DESCRIPTION                          |
| 1   | 123385X  | Pulley                                | 19  | 10040400     | Washer, Lock 1/4                     |
| 2   | 12000028 | Ring, Retainer                        | 20  | 19091210     | Washer 9/32 x 3/4 x 10 Gauge         |
| 3   |          | Transaxle Peerless 205-507B           | 21  | 126292X      | Arm, Shift                           |
|     |          | Order Parts From Transaxle            | 22  | 105701X      | Washer, Shift Plate                  |
|     |          | Manufacturer                          | 23  | 106933X      | Knob, Deluxe                         |
| 4   | 2228M    | Key, Woodruff #9                      | 24  | 128215       | Rod, Shift                           |
| 5   | 73680500 | Nut, Lock Hex 5/16-18                 | 25  | 76020416     | Pin, Cotter 1/8 x 1                  |
| 6   | 72140506 | Bolt, Carriage 5/16-18 UNC x 3/4      | 26  | 73810500     | Nut, Hex, Nylon 5/16-24 UNF          |
| 7   | 123378X  | Strap, Torque                         | 28  | 128085       | Spring, Extension                    |
| 8   | 17490512 | Screw 5/16-18 x 3/4                   | 29  | 128084       | Support, Handle, Shift, R.H.         |
| 9   | 146682   | Spring, Brake                         | 31  | 137057       | Spacer, Split                        |
| 10  | 121749X  | Washer 25/32 x 1-1/4 x 16 Gauge       | 35  | 12000001     | E-Ring                               |
| 11  | 123583X  | Key, Square                           | 36  | 17720408     | Screw, Thdcut. 1/4-20 x 1/2          |
| 15  | 19171616 | Washer 17/32 x 16 Ga.                 | 38  | 74490540     | Bolt, Hex, Flgnd 5/16-18             |
| 16  | 124600X  | Support, Handle Shift                 | NOT | E: All compo | nent dimensions given in U.S. inches |
| 17  | 126293X  | Link, Shift                           |     | 1  inch = 25 | 5.4 mm                               |
| 18  | 74550412 | Bolt, Hex. Fin 1/4-28 UNF x 3/4 Gr. 8 |     |              |                                      |

#### **TRACTOR - MODEL NUMBER EN11T36A**

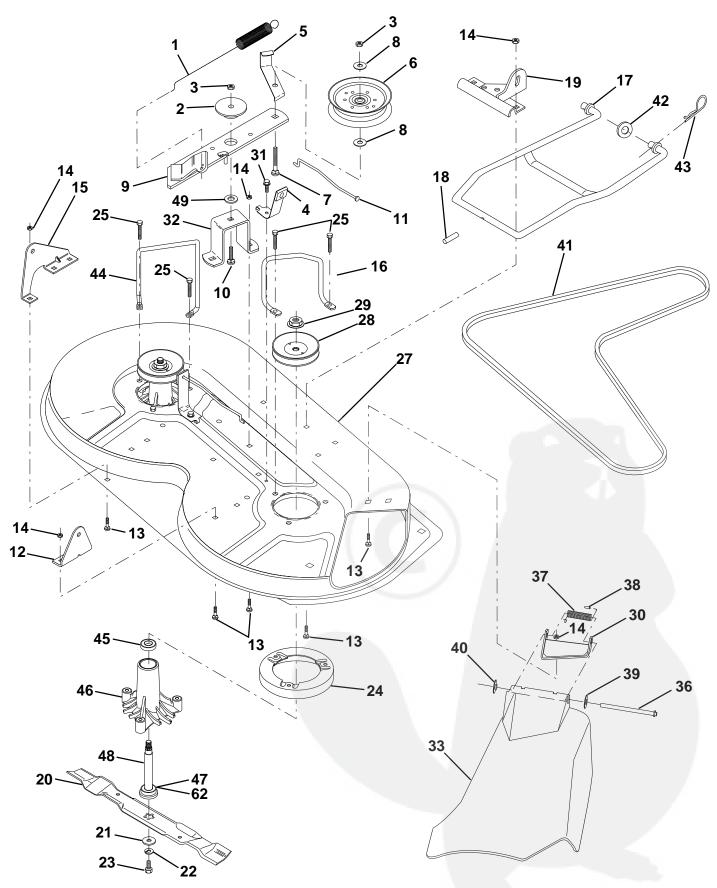
#### **MOWER LIFT LEVER**



| KEY<br>NO. | PART<br>NO. | DESCRIPTION                                | KEY<br>NO. | PART<br>NO.          | DESCRIPTION   |
|------------|-------------|--|------------|----------------------|---|
| 1          | 126470X     | Clip, Insulated                            | 17         | 127359               | Link, Front Lift  |
| 2          | 122018X     | Bracket, Mower Clutch                      | 18         | 142028               | Trunnion, Threaded 3/8-16                                   |
| 3          | 71110408    | Bolt, Hex, Fin 1/4-20 UNC x 1/2<br>Grade 5 | 19<br>20   | 73680400<br>74760644 | Nut, Crownlock 1/4-20<br>Bolt, Hex, Fin. 3/8-16 UNC x 2-3/4 |
| 4          | 73680600    | Nut, lock Hex W/Wsh 3/8-16                 | 23         | 76020416             | Pin, Cotter 1/8 x 1   |
| 5          | 145187      | Assembly, Clutch Lever                     | 24         | 19171612             | Washer 17/32 x 1 x 12 Gauge                                 |
| 6          | 106451X     | Bolt, Shoulder                             | 25         | 121933X              | Tube, Spacer  |
| 7          | 135371      | Assembly, Mower Clutch Arm                 | 26         | 141470               | Rod, Mower Lift   |
| 8          | 74760636    | Bolt, Hex 3/8-16 UNC x 2-1/4               | 27         | 106932X              | Knob, Rd  |
| 9          | 121930X     | Assembly, Bellcrank, Lift                  | 28         | 4497H                | Retainer Spring   |
| 10         | 76020412    | Pin, Cotter 1/8 x 3/4                      | 29         | 131655               | Link, Mower Clutch  |
| 11         | 19131316    | Washer 13/32 x 13/16 x 16 Gauge            | 30         | 73350600             | Nut, Hex Jam 3/8-16   |
| 12         | 131861      | Sleeve, Handle                             | 31         | 19132012             | Washer 13/32 X 1-1/4 X 12 Gauge                             |
| 13         | 139352      | Assembly, Lift Handle                      | 43         | 73900600             | Nut Lock Flg 3/8-16   |
| 14         | 123496X     | Spring, Compression                        | NOT        | E. All compor        | nent dimensions given in U.S. inches                        |
| 16         | 4921H       | Retainer, Spring                           | NOI        | 1 inch = 25          |   |

#### **TRACTOR - MODEL NUMBER EN11T36A**

#### **MOWER DECK**



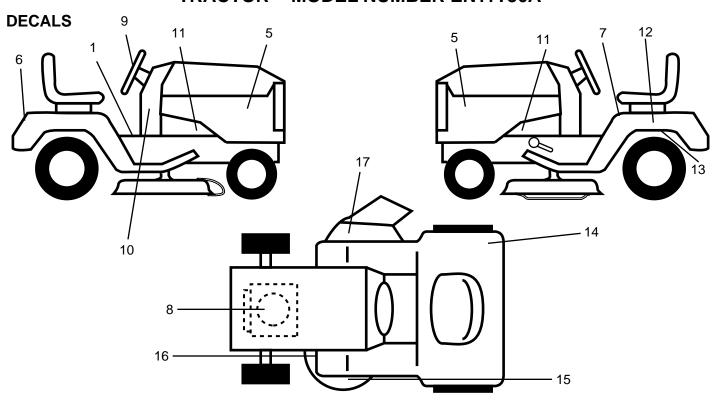
#### **TRACTOR - MODEL NUMBER EN11T36A**

#### **MOWER DECK**

| KEY PART<br>NO. NO.      | DESCRIPTION   |
|--------------------------|---|
|                          | Spring, Mower Clutch Spacer, Retainer Nut, Lock Hex W/Wsh 3/8-16 Assembly, Brake Guide, Belt Idler Idler, Flat Bolt, Carriage 3/8-16 x 2 Grade 5 Washer 13/32 x 7/8 x 10 Gauge Assembly, Mower Idler Arm Bolt, Carriage 3/8-16 UNC x 1-1/4 Rod, Brake Bracket, Rear Lift, R.H. Bolt, Carriage 5/16-18 UNC x 3/4 Nut, Lock Hex W/Ins. 5/16-18 Bracket, Rear Lift, L.H. Keeper, R.H. Stabilizer, Mower Link Pin, Drive Bracket, Stabilizer Link Blade Washer, Hard Washer, Lock, Heavy 3/8 Bolt 3/8-24 x 1-1/4 Grade 8 Stripper Screw, Thdrol Washer Head Housing, Mower Pulley, Mandrel Nut, Flangelock 9/16 Bracket, Deflector Screw, Hex Washer Head, Thd. Roll. 5/16-18 x 1/2 Arm, Support Idler, Mower Shield, Deflector |
| 37 123713X<br>38 105304X | Rod, Hinge<br>Spring, Torsion Deflector<br>Cap, Sleeve  |
| 39 19111016              | Washer 11/32 x 5/8 x 16 Gauge   |
| 40 110452X               | Nut, Push   |
| 41 131264                | V-Belt  |
| 42 19171616              | Washer 11/32 x 5/8 x 16 Gauge   |
| 43 3146R                 | Clip, Hairpin   |
| 44 140608                | Keeper, L.H.  |
| 45 110485X               | Bearing   |
| 46 128774                | Housing, Mandrel, Vented  |
| 47 129895                | Bearing   |
| 48 137645                | Shaft, Mandrel (Includes Key Number 47)   |
| 49 133943                | Washer, Hardened  |
| 62 153390                | Washer, Felt  |
| 156866                   | Deck, Mower Complete  |
| 130794                   | Mandrel Assembly (Includes Key Numbers 21-23, 26, 29 and 45-48)   |

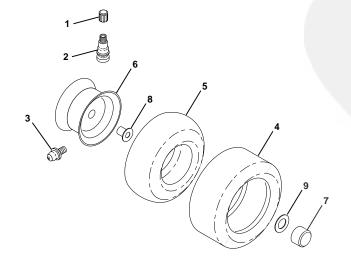
**NOTE:** All component dimensions given in U.S. inche 1 inch = 25.4 mm

# **TRACTOR - MODEL NUMBER EN11T36A**



| KEY<br>NO. | PART<br>NO. | DESCRIPTION                             | KEY<br>NO. | PART<br>NO.      | DESCRIPTION                            |
|------------|-------------|---|------------|------------------|--|
| 140.       | 140.        | DESCRIPTION                             | 140.       | 140.             | DESCRIPTION                            |
| 1          | 159739      | Decal, Op. Instruction, Symbol          | 13         | 162598           | Decal Drawbar Load Limit               |
|            |             | (French/German/English/Dutch)           | 14         | 126187X          | Decal, 100 Dba                         |
| 5          | 153330      | Decal, Insert Hood                      | 15         | 135013           | Decal, Enviro Deck                     |
| 6          | 151634      | Decal, Fender                           | 16         | 145494           | Decal, Certification                   |
| 7          | 145498      | Decal, Read, Symbol                     | 17         | 136830           | Decal, V-Belt, Schematic               |
| 8          | 64-1722-29  | Decal, Engine                           |            | 138311           | Decal, Lift Handle                     |
| 9          | 151635      | Decal, Wheel, Steering                  |            | 157065           | Manual, Operator's (Euro.)             |
| 10         | 145437      | Decal, Europe, Stand. Ce.               |            | 168539           | Manual, Repair Parts                   |
| 11         | 159736      | Decal, Chassis Hot Muffler              | Avai       | lable accessorie | es are not included with your tractor: |
| 12         | 145005      | Decal, Caution, Battery                 |            | MK36             | Mulcher Kit                            |
|            |             | , |            | C36              | Grass Catcher                          |

#### **TIRES & WHEELS**



| KEY<br>NO. | PART<br>NO.           | DESCRIPTION                                 |
|------------|-----------------------|---|
| 1          | 59192                 | Cap, Valve                                  |
| 2          | 65139<br>278H         | Stem, Valve<br>Fitting, Grease (Front Only) |
|            | 124142X               | Tire, Front                                 |
| 5          | 124143X<br>59904      | Tire, Rear                                  |
| 5          | 8134H                 | Tube, Tire, Front<br>Tube, Tire, Rear       |
|            |                       | (Optional, Service Items Only)              |
| 6          | 137237X421            | Rim Assembly, Front                         |
| 7          | 140325X421<br>104757X | Rim Assembly, Rear<br>Cap, Axle             |
| 8          | 9040H                 | Bearing, Flange (Front Only)                |
| 9          | 121748X               | Washer, Axle Cap                            |
|            | 144334                | Sealant, Tire (10 Ounce Tube)               |

# **SERVICE NOTES**



# **SERVICE NOTES**





# SERVICE POLICY



WARRANTY

Issued January 1980 Revised January 1991

# LIMITED WARRANTIES FOR NEW PEERLESS GEAR POWER TRAIN COMPONENTS

#### A. Products Warranted

Peerless Gear and Machine Division of Tecumseh Products Company ("Tecumseh"), subject to the limitations contained below, will, at its option, repair or replace, without charge for parts or labor only, any part of a new Power Train Component (which as used herein means and includes the transaxle, gear box, transmission, differential and right angle drives, and any part of the Power Train Component), EXCEPT any new Power Train Component incorporated in equipment used for commercial or rental purposes, which is found upon examination by any Tecumseh Authorized Service Outlet or by Tecumseh's factory in Grafton, Wisconsin, to be DEFECTIVE IN MATERIAL AND/OR WORKMANSHIP if received by Tecumseh or a Tecumseh Authorized Service Outlet for such examination within TWO YEARS from the date of sale to the original consumer purchaser of Peerless Series 820, 900, 910, 915, 920, 930 transaxles and Series 1100 angle drive and ONE YEAR for all other Peerless products. New Power Train Components incorporated in equipment used for NINETY (90) DAYS ONLY, and must be received by Tecumseh or by a Tecumseh Authorized Service Outlet for such examination within 90 days from the date of sale to the original purchaser. New Power Train Components Incorporated in equipment used for rental purposes are warranted in the same manner and to the same extent EXCEPT such Power Train Components are warranted for THIRTY (30) DAYS ONLY, and must be received by Tecumseh Authorized Service Outlet within 30 days from the date of sale to the original purchaser.

#### **B. Products And Items Not Warranted**

- 1. Alterations or Modifications of Power Train Components.
- 2. Accidents, Normal Maintenance, Failure to follow the Original Equipment Manufacturer's Manual.

This warranty covers only parts of new Power Train Components which are found upon examination to be defective in material or workmanship as delivered to the original purchaser. This warranty does not cover defects caused by depreciation or damage caused by normal wear, accidents, improper maintenance, improper use or abuse of the product, failure to follow the instructions contained in an Instruction Manual for the operation of the Power Train Component and parts. The cost of normal maintenance and replacement of service items which are not defective shall be paid for by the original purchaser.

#### C. Securing Warranty Service

Warranty service can be arranged for by contacting either a Tecumseh Authorized Service Outlet (any Tecumseh Registered Service Dealer, Tecumseh Authorized Service Distributor, or Tecumseh Central Warehouse Distributor) or by contacting Tecumseh, c/o Service Manager, Engine and Transmission Group Service Division, 900 North Street, Grafton, Wisconsin 53024. Warranty service can only be performed by a Tecumseh Authorized Service Outlet or by Tecumseh at its factory in Grafton, Wisconsin. At the time of requesting warranty service, evidence must be presented of the date of sale to the original purchaser. The purchaser shall pay any charges for making service calls and/or for transporting the product to and from the place where the inspection and/or warranty work is performed. The purchaser shall be responsible for any damage or loss incurred in connection with the transportation of Power Train Components and/or part(s) of the Power Train Components submitted for inspection and/or warranty work.

#### D. Limitation of Damages and Implied Warranties

The foregoing EXPRESSED WARRANTY IS IN LIEU OF ALL OTHER EXPRESS WARRANTIES. Neither Tecumseh nor any of its affiliates makes any warranties, representations or promises, written or oral, as to the quality of the Power Train Component or any of its parts, other than as set forth herein.

ÁNY IMPLIED WARRANTY OF MERCHANTABILITY OR FITNESS FOR A PARTICULAR PURPOSE, TO THE EXTENT THAT EITHER MAY APPLY TO ANY PART(S) OF POWER TRAIN COMPONENTS, SHALL BE LIMITED IN DURATION TO THE PERIODS OF THE EXPRESSED WARRANTIES DEFINED IN PARAGRAPH A HEREOF. IN NO EVENT WILL TECUMSEH BE LIABLE FOR ANY INCIDENTAL, CONSEQUENTIAL OR SPECIAL DAMAGES AND/OR EXPENSES. Some states do not allow limitations on how long an implied warranty lasts or the exclusion or limitation of incidental or consequential damages, so the above limitation(s) or exclusion(s) may not apply to you. This warranty gives you specific legal rights and you may also have other legal rights which vary from state to state.

#### E. No Dealer Warranty

Tecumseh neither assumes nor authorizes any other person, natural or corporate, to assume for Tecumseh any other obligations or liabilities in connection with or with respect to any part(s) of a Power Train Component. The seller or dealer of part(s) of a Power Train Component has no authority, whatsoever, to make any representations or promises on behalf of Tecumseh or to modify the terms or limitations of Tecumseh's warranty in any way.

