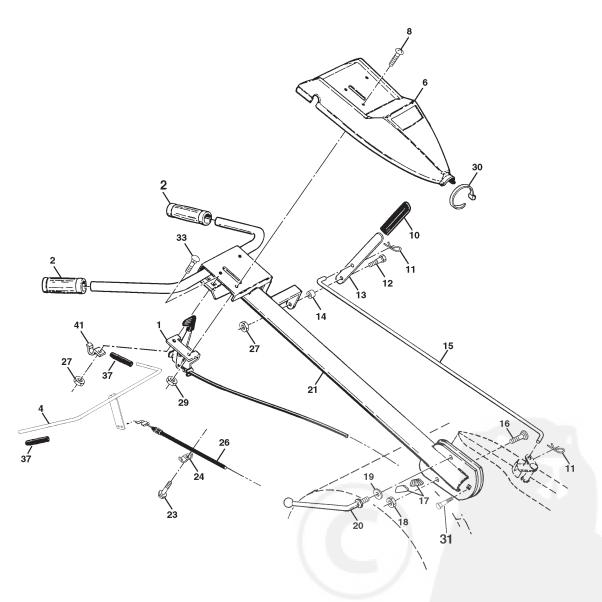


# REPAIR PARTS MANUAL MODEL NO. VLRT5L 5.5 HP 17 Inch Tiller

# VERTS LOISIRS

## TILLER - - MODEL NUMBER VLRT5L

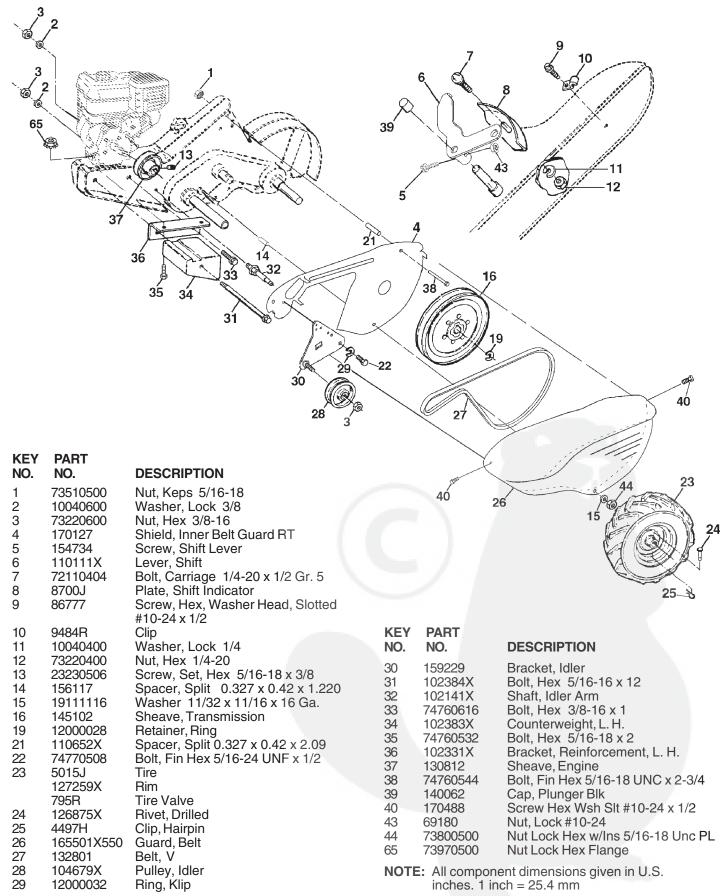
#### HANDLE ASSEMBLY



<b>KEY</b>	PART		KEY	PART	
NO.	NO.	DESCRIPTION	NO.	NO.	DESCRIPTION
1	180634	Control, Throttle	21	180517	Handle
2	9266R	Grip, Handle	23	86777	Screw, Hex Washer Hd. Slotted
4	159228	Bar Assembly, Control			#10-24 x 1/2
6	180678	Panel, Control	24	9484R	Clip
8	71191008	Screw, Phd. #10-24	26	159231	Cable, Clutch
10	8206H	Grip, Handle	27	73900400	Nut Hex Flange 1/4-20 Unc
11	4497H	Clip, Hairpin	29	73731000	Nut, Keps #10-24 UNC
12	81328	Bolt, Shoulder	30	104164X	Tie, Cable
13	109335X	Handle, Shift	31	150696	Bolt, Pivot
14	109313X	Grommet, Rubber	33	72140404	Bolt, Carriage 1/4-20 UNC x 1/2
15	109337X	Rod, Shift	37	102604X	Grip, Bar, Control
16	72110608	Bolt, Carriage 3/8-16 x 1 Gr. 5	41	102744X	Clamp, Bar, Control
17	109229X	Lock, Handle			
18	73680600	Nut, Crownlock 3/8-16 Unc	NOTI	F: All compor	nent dimensions given in U.S. inches.
19	19131611	Washer 13/32 x 1 x 11 Ga.	11011	1 inch = 25	
20	109228X	Lever, Lock, Handle			

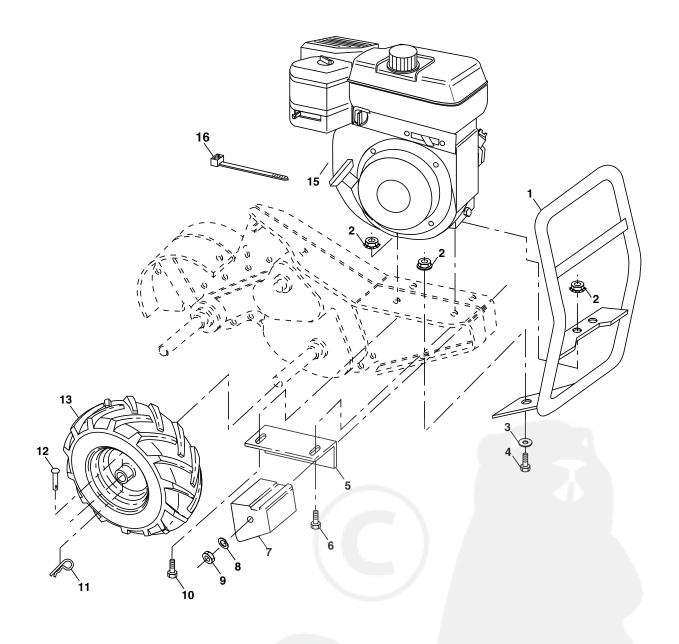
#### TILLER - - MODEL NUMBER VLRT5L

#### MAINFRAME, LEFT SIDE



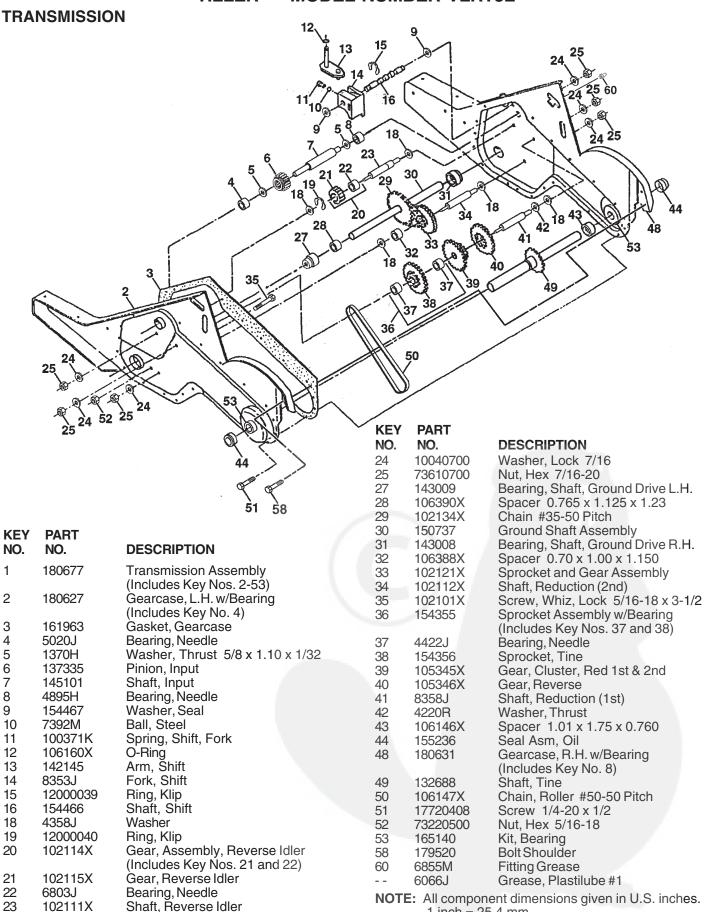
## TILLER - - MODEL NUMBER VLRT5L

## MAINFRAME, RIGHT SIDE



KEY	PART		KEY	PART	
NO.	NO.	DESCRIPTION	NO.	NO.	DESCRIPTION
1 2 3	166532 73970500 19111116 74760512	Bumper Locknut, Hex, Flange 5/16-18 Washer 11/32 x 11/16 x 16 Ga.	12 13	126875X 5015J 128952	Rivet, Drilled Tire Rim
4 5 6 7 8 9	102332X 74760532 102173X 10040600 73220600 74760524	Bolt, Hex 5/16-18 x 3/4 Bracket, Reinforcement Bolt, Hex 5/16-18 x 2 Counter Weight, R.H. Washer, Lock 3/8 Nut, Hex 3/8-16 Bolt, Hex 5/16-18 x 1-1/2	15 16	795R 7192J	Tire Valve Engine, Briggs & Stratton Model No. 120402 (Order parts from engine manufacturer) Tie Cable
11	4497H	Clip, Hairpin	NOTE	E: All compone 1 inch = 25	ent dimensions given in U.S.inches. 5.4 mm

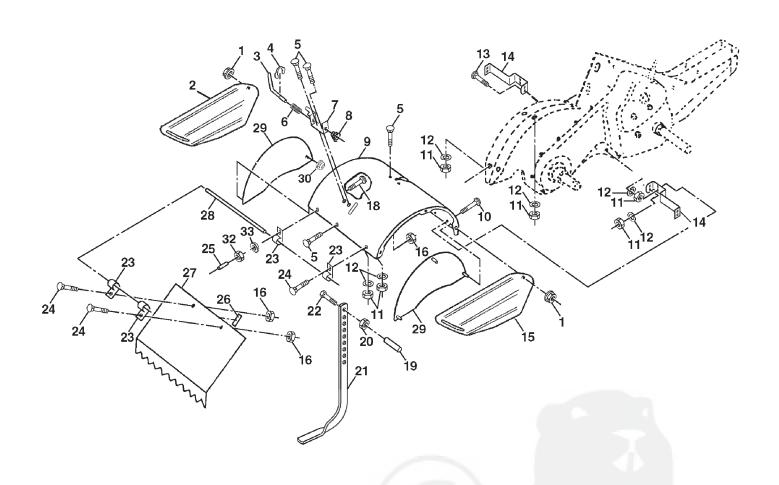
#### TILLER - - MODEL NUMBER VLRT5L



1 inch = 25.4 mm

## TILLER - - MODEL NUMBER VLRT5L

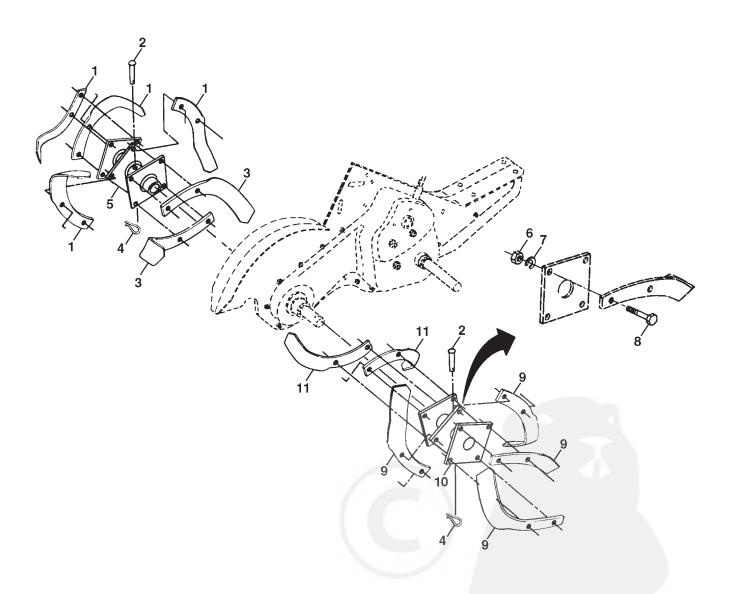
#### **TINE SHIELD**



KEY NO.	PART NO.	DESCRIPTION	KEY NO.	PART NO.	DESCRIPTION
1	73900500	Nut, Lock Hex Flange 5/16-18	19	102701X	Grip
2	161415X550		20	73220600	Nut, Hex 3/8-16
3	8393J	Pin, Stake, Depth	21	102156X	Stake, Depth
4	12000036	Ring, Klip	22	74930632	Bolt, Hex 3/8-16 x 2
5	72140506	Bolt, Carriage 5/16-18 x 3/4 Gr. 5	23	4440J	Hinge
6	8394J	Spring	24	72140404	Bolt, Carriage 1/4-20 x 1/2 Gr. 5
7	8392J	Bracket, Latch	25	6712J	Cap, Vinyl
8	109230X	Spring, Depth Stake	26	109227X	Pad, Idler
9	124289X550		27	102695X550	Shield, Leveling
10	72140508	Bolt, Carriage 5/16-18 UNC x 1	28	120588X	Pin, Hinge
11	73220500	Nut, Hex 5/16-18	29	124309X550	Shield, Šide
12	10040500	Washer, Lock 5/16	30	73970500	Locknut, Flange 5/16-18
13	72110510	Bolt, Carriage 5/16-18 x 1-1/4	32	73220400	Nut Fin Hex 1/4-20 UNC
14	124311X	Bracket, Shield Tine	33	10040400	Washer Lock Hvy Helical 1/4
15 16 18	161414X550 73900400 72040410	Shield, Side, Outer R.H. Nut, Hex Flange 1/4-20 UNC Bolt, Carriage 1/4-20 x 1-1/4 Gr.	NOTI	E: All compone 1 inch = 25	ent dimensions given in U.S. inches. i.4 mm

#### TILLER - - MODEL NUMBER VLRT5L

#### TINE ASSEMBLY

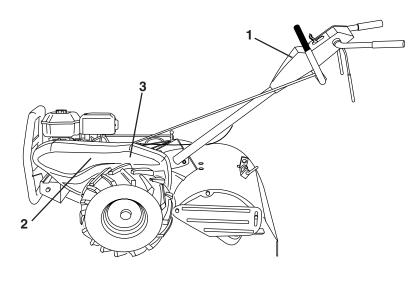


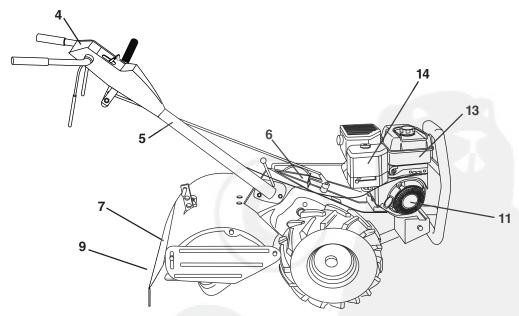
KEY NO.	PART NO.	DESCRIPTION	KEY NO.	PART NO.	DESCRIPTION
1	4459J	Tine, Outer, L.H.	8	74610616	Bolt, Hex 3/8-24 x 1
2	132673	Clevis Pin	9	4460J	Tine, Outer, R.H.
3	6554J	Tine, Inner, L.H.	10	132728	Assembly, Hub and Plate, R.H.
4	3146R	Retainer, Spring Zinc	11	6555J	Tine, Inner, R.H.
5	132727	Assembly, Hub and Plate, L.H.			
6	73610600	Nut, Hex 3/8-24	NOTI		ent dimensions given in U.S. inches.
7	10040600	Washer, Lock 3/8		1 inch = 25	.4 mm

7

## TILLER - - MODEL NUMBER VLRT5L

## **DECALS**





<b>KEY</b>	PART	
NO.	NO.	DESCRIPTION
1	162802	Decal, CNTRL PNL
2	167521	Decal, Blt Grd
3	172134	Decal, Hood Dome
4	180824	Decal, CNTRL Panel
5	159877	Decal, Hand Placement
6	102180X	Decal, Shift Indicator
7	145437	Decal, Europe Stand CE
9	176557	Decal, Warning, Rotating Tines
11	171078	Decal, Rewind
13	171077	Decal, B&S Tank
14	171075	Decal, B&S Air Cleaner
	182531	Manual, Operator's (Euro)
	182532	Manual, Parts

## SERVICE NOTES



#### LIMITED WARRANTY

The Manufacturer warrants to the original consumer purchaser that this product as manufactured is free from defects in materials and workmanship. For a period of one (1) year from date of purchase by the original consumer purchaser, we will repair or replace, at our option, without charge for parts or labor incurred in replacing parts, any part which we find to be defective due to materials or workmanship. This Warranty is subject to the following limitations and exclusions.

- This warranty does not apply to the engine, other than EHP manufactured transaxle/transmission components, battery (except as noted below) or components parts thereof. Please refer to the applicable manufacturer's warranty on these items.
- 2. Transportation charges for the movement of any power equipment unit or attachment are the responsibility of the purchaser. Transportation charges for any parts submitted for replacement under this warranty must be paid by the purchaser unless such return is requested by Electrolux Home Products.
- 3. The Warranty period for any products used for rental or commercial purposes is limited to 90 days from the date of original purchase.
- 4. This Warranty applies only to products which have been properly assembled, adjusted, operated, and maintained in accordance with the instructions furnished. This Warranty does not apply to any product which has been subjected to alteration, misuse, abuse, improper assembly or installation, delivery damage, or to normal wear of the product.
- 5. Exclusions: Excluded from this Warranty are belts, tines, tine adapters, normal wear, normal adjustments, standard hardware and normal maintenance.
- 6. In the event you have a claim under this Warranty, you must return the product to an authorized service dealer. Should you have any unanswered questions concerning this Warranty, please contact:

Electrolux Home Products, Inc.

Outdoor Products Customer Service Dept.

250 Bobby Jones Expressway

Augusta, GA 30909 USA

In Canada contact:

Electrolux Canada Corp.

7075 Ordan Drive

Mississauga, Ontario

L5T 1K6

giving the model number, serial number and date of purchase of your product and the name and address of the authorized dealer from whom it was purchased.

THIS WARRANTY DOES NOT APPLY TO INCIDENTAL OR CONSEQUENTIAL DAMAGES AND ANY IMPLIED WARRANTIES ARE LIMITED TO THE SAME TIME PERIODS STATED HEREIN FOR OUR EXPRESSED WARRANTIES. Some areas do not allow the limitation of consequential damages or limitations of how long an implied Warranty may last, so the above limitations or exclusions may not apply to you. This Warranty gives you specific legal rights, and you may have other rights which vary from locale to locale.

This is a limited Warranty within the meaning of that term as defined in the Magnuson-Moss Act of 1975.

