



# REPAIR PARTS MANUAL MODEL NO. RYX820F 5.0 HP 17 Inch Tiller



### LIMITED WARRANTY

The Manufacturer warrants to the original consumer purchaser that this product as manufactured is free from defects in materials and workmanship. For a period of one (1) year from date of purchase by the original consumer purchaser, we will repair or replace, at our option, without charge for parts or labor incurred in replacing parts, any part which we find to be defective due to materials or workmanship. This Warranty is subject to the following limitations and exclusions.

- 1. This warranty does not apply to the engine or components parts thereof. Please refer to the applicable manufacturer's warranty on these items.
- 2. Transportation charges for the movement of any power equipment unit or attachment are the responsibility of the purchaser. Transportation charges for any parts submitted for replacement under this warranty must be paid by the purchaser unless such return is requested by Frigidaire Home Products.
- 3. The Warranty period for any products used for rental or commercial purposes is limited to 90 days from the date of original purchase.
- 4. This Warranty applies only to products which have been properly assembled, adjusted, operated, and maintained in accordance with the instructions furnished. This Warranty does not apply to any product which has been subjected to alteration, misuse, abuse, improper assembly or installation, delivery damage, or to normal wear of the product.
- 5. Exclusions: Excluded from this Warranty are belts, tines, tine adapters, normal wear, normal adjustments, standard hardware and normal maintenance.
- 6. In the event you have a claim under this Warranty, you must return the product to an authorized service dealer.

Should you have any unanswered questions concerning this Warranty, please contact:

Frigidaire Home Products
Outdoor Products Customer Service Dept.
250 Bobby Jones Expressway
Augusta, GA 30909 USA

In Canada contact:
Frigidaire Home Products
7075 Ordan Drive
Mississauga, Ontario
L5T 1K6

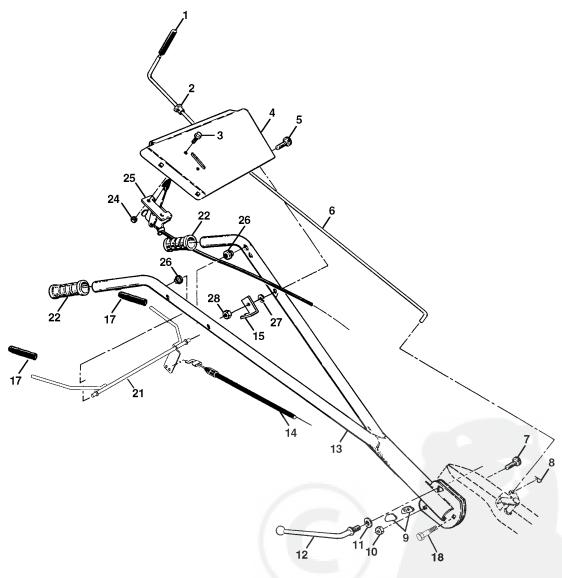
giving the model number, serial number and date of purchase of your product and the name and address of the authorized dealer from whom it was purchased.

THIS WARRANTY DOES NOT APPLY TO INCIDENTAL OR CONSEQUENTIAL DAMAGES AND ANY IMPLIED WARRANTIES ARE LIMITED TO THE SAME TIME PERIODS STATED HEREIN FOR OUR EXPRESSED WARRANTIES. Some areas do not allow the limitation of consequential damages or limitations of how long an implied Warranty may last, so the above limitations or exclusions may not apply to you. This Warranty gives you specific legal rights, and you may have other rights which vary from locale to locale.

This is a limited Warranty within the meaning of that term as defined in the Magnuson-Moss Act of 1975.

## **TILLER -- MODEL NUMBER RYX820F**

## **HANDLE ASSEMBLY**

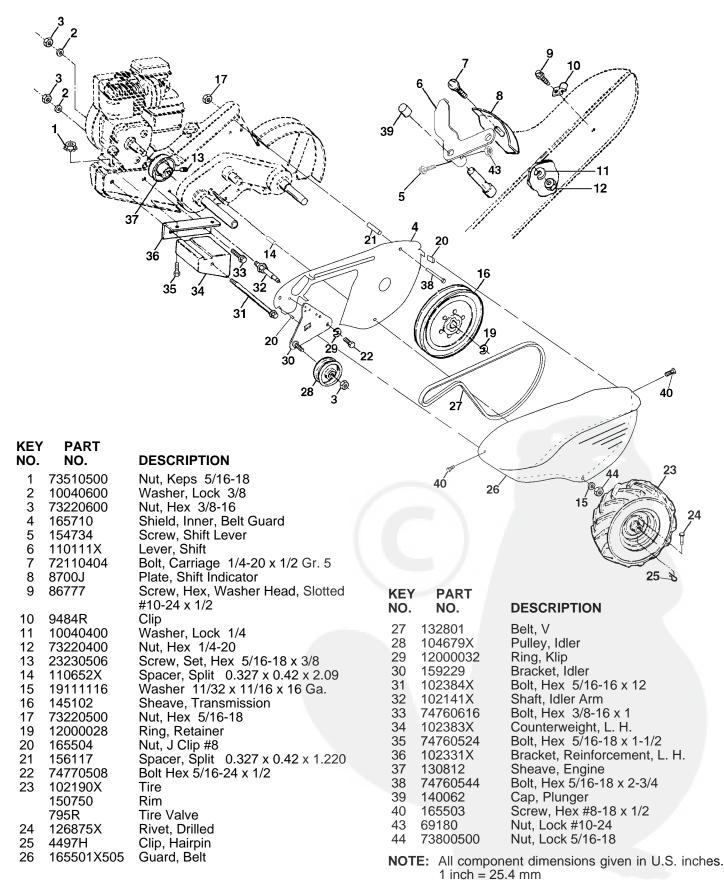


KEY	PART		KEY	PART	
NO.	NO.	DESCRIPTION	NO.	NO.	DESCRIPTION
1	8389J	Grip, Handle	14	159232	Cable, Clutch
2	121248X	Bushing, Snap	15	145821	Bracket, Clutch Cable
3	71191008	Screw, Pan Hd. #10-24	17	102604X	Grip, Bar Control
4	126949X505	Bracket, Handle	18	150696	Bolt, Pivot
5	72110514	Bolt, Carriage 5/16-18 x 1-3/4	21	159227	Bar, Control
6	108281X	Rod, Shift	22	150744	Grip, Handle
7	72110608	Bolt, Carriage 3/8-16 x 1 Gr. 5	24	73731000	Nut, Keps #10-24 UNC
8	4497H	Clip, Hairpin	25	127012X	Control, Throttle
9	109229X	Lock, Handle	26	146480	Grommet, Handle
10	73930600	Nut 3/8-16	27	10040500	Washer, Lock 5/16
11	19131611	Washer 13/32 x 1 x 11 Ga.	28	73800500	Locknut 5/16-18
12	109228X	Lever, Lock, Handle			
13	150217	Handle	NOT	E: All compon	ent dimensions given in U.

**NOTE:** All component dimensions given in U.S. inches. 1 inch = 25.4 mm

#### **TILLER - - MODEL NUMBER RYX820F**

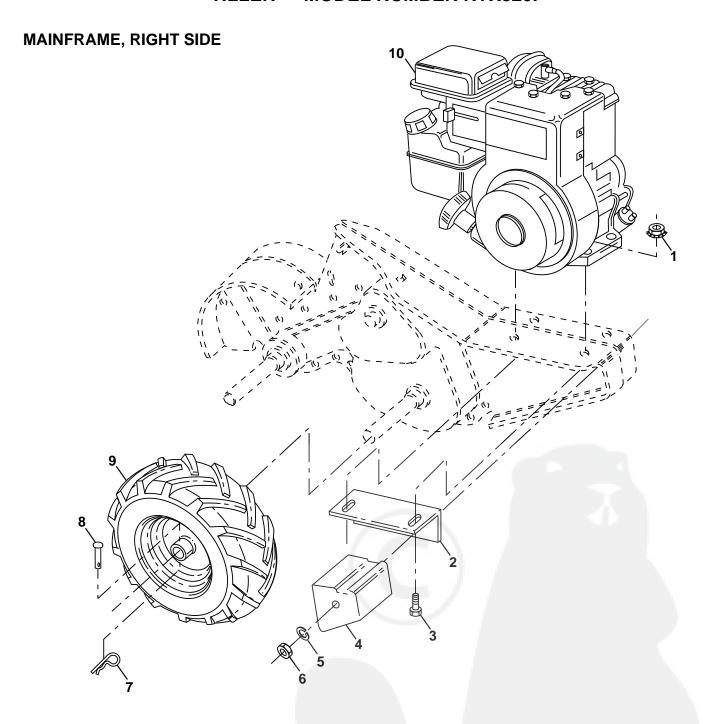
#### MAINFRAME, LEFT SIDE



**PART** 

**KEY** 

## **TILLER - - MODEL NUMBER RYX820F**



NO.	NO.	DESCRIPTION	NO.	NO.	DESCRIPTION
1	73510500	Nut, Keps 5/16-18	9	102190X	Tire
2	102332X	Bracket, Reinforcement		150750	Rim
3	74760524	Bolt, Hex 5/16-18 x 1-1/2		795R	Tire Valve
4	102173X	Counter Weight, R.H.	10		Engine, Briggs & Stratton
5	10040600	Washer, Lock 3/8			Model No. 137202
6	73220600	Nut, Hex 3/8-16			
7	4497H	Clip, Hairpin	NOT	F: All comp	ponent dimensions given in U.S.inches.
8	126875X	Rivet, Drilled	1101		25.4 mm

**PART** 

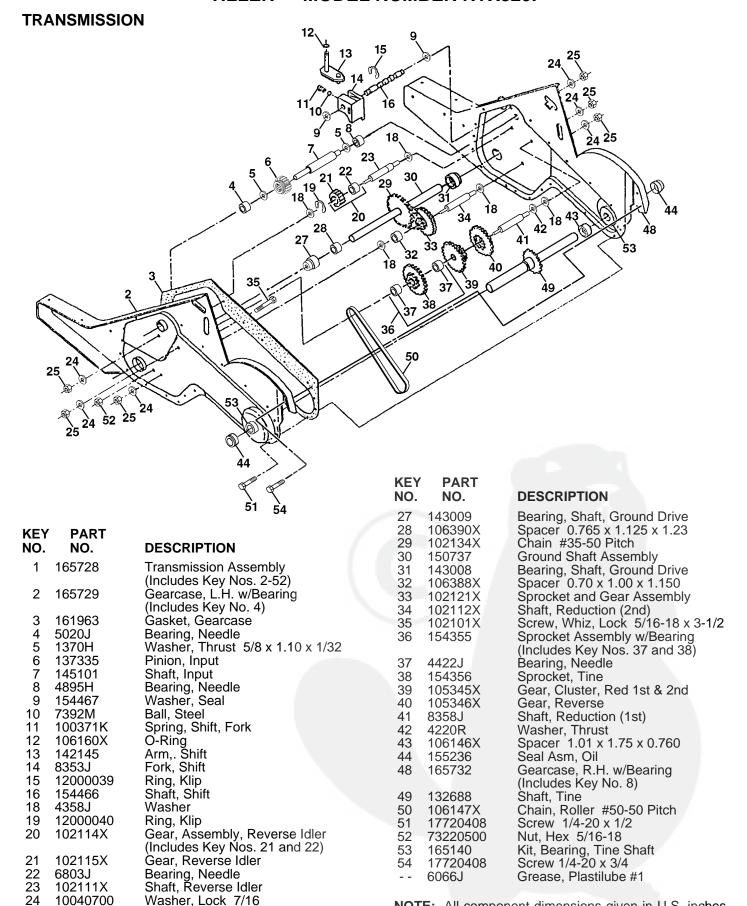
24

25

73610700

Nut, Hex 7/16-20

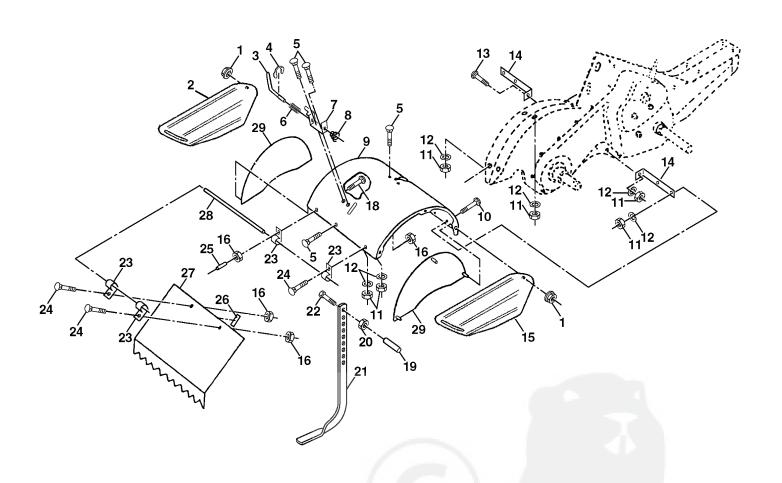
#### TILLER - - MODEL NUMBER RYX820F



**NOTE:** All component dimensions given in U.S. inches. 1 inch = 25.4 mm

## **TILLER - - MODEL NUMBER RYX820F**

## **TINE SHIELD**

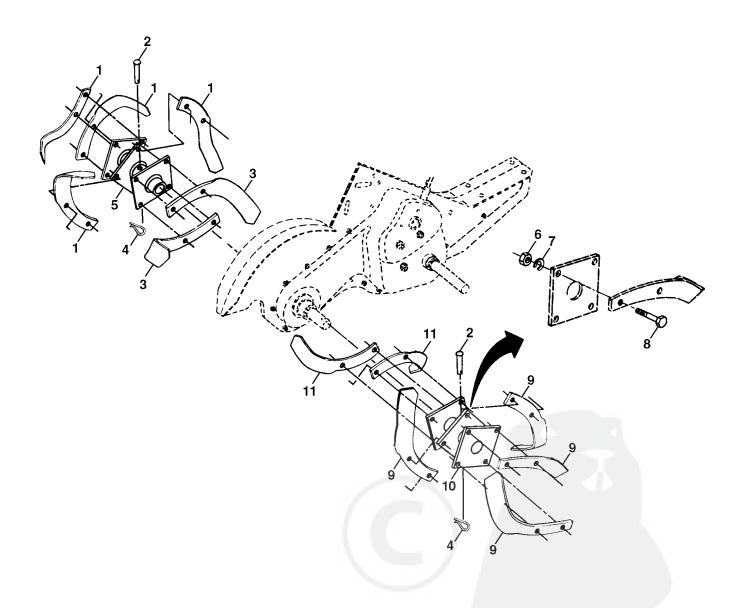


KEY	PART		KEY	PART	
NO.	NO.	DESCRIPTION	NO.	NO.	DESCRIPTION
1	98000129	Nut, Flange 5/16-18	16	73510400	Nut, Keps 1/4-20
2	161415X505	Shield, Side, Outer L. H.	18	72040410	Bolt, Carriage 1/4-20 x 1-1/4 Gr. 5
3	8393J	Pin, Stake, Depth	19	102701X	Grip
4	12000036	Ring, Klip	20	73220600	Nut, Hex 3/8-16
5	72140506	Bolt, Carriage 5/16-18 x 3/4 Gr 5	21	102156X	Stake, Depth
6	8394J	Spring	22	74930632	Bolt, Hex 3/8-16 x 2
7	8392J	Bracket, Latch	23	4440J	Hinge
8	109230X	Spring, Depth Stake	24	72140404	Bolt, Carriage 1/4-20 x 1/2 Gr. 5
9	102326X505	Shield, Tine	25	6712J	Cap, Vinyl
10	72140508	Bolt 5/16-18 x 1	26	109227X	Pad, Idler
11	73220500	Nut, Hex 5/16-18	27	102695X505	Shield, Leveling
12	10040500	Washer, Lock 5/16	28	120588X	Pin, Hinge
13	72110510	Bolt, Carriage 5/16-18 x 1-1/4	29	104085X505	Shield, Šide
14	124343X	Bracket, Shield Tine	NOT		
15	161414X505	Shield, Side, Outer R.H.	NOI	L: All compon	ent dimensions given in U.S. inches.

1 inch = 25.4 mm

## **TILLER - - MODEL NUMBER RYX820F**

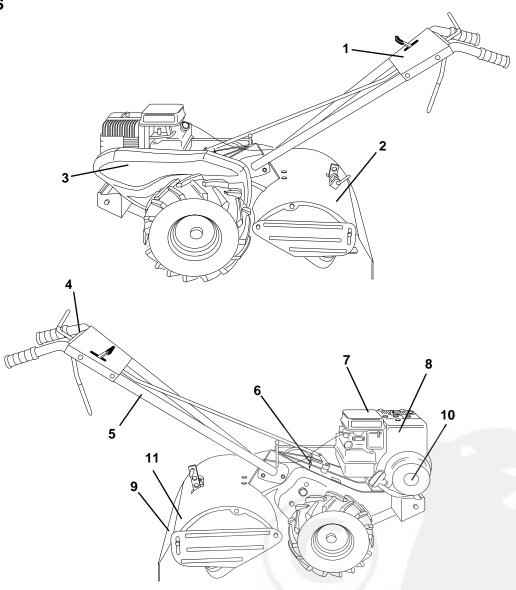
## **TINE ASSEMBLY**



KEY NO.	PART NO.	DESCRIPTION	KEY NO.	PART NO.	DESCRIPTION
1	4459J	Tine, Outer, L.H.	8	74610616	Bolt, Hex 3/8-24 x 1
2	132673	Clevis Pin	9	4460J	Tine, Outer, R.H.
3	6554J	Tine, Inner, L.H.	10	132728	Assembly, Hub and Plate, R.H.
4	163552	Clip, Hairpin	11	6555J	Tine, Inner, R.H.
5	132727	Assembly, Hub and Plate, L.H.			
6	73610600	Nut, Hex 3/8-24	NOT	E: All compo	nent dimensions given in U.S. inches.
7	10040600	Washer, Lock 3/8		1 inch = 2	5.4 mm


## **TILLER - - MODEL NUMBER RYX820F**

## **DECALS**



KEY NO.	PART NO.	DESCRIPTION
1	128221	Decal, Logo
2	127210X	Decal, Description
3	167379	Decal, Logo
3 4	110678X	Decal, Instruction, Tilling
5	159877	Decal, Hand Placement
6	102180X	Decal, Shift Indicator
7	110612X	Decal, Caution
8	165266	Decal, Briggs & Stratton
9	156129	Decal, Warning, Rotating Tines
10	165278	Decal, 5 HP
11	145437	Decal, CE
	167419	Manual, Operator's (Euro)
	167420	Manual, Operator's (Scand)
	167421	Manual, Repair Parts
		•

# **SERVICE NOTES**



# **SERVICE NOTES**

